EVALUATION OF THE ENVIRONMENTAL PERFORMANCE OF CCPS IN ROADWAY APPLICATIONS

by

Principal Investigator: Tuncer B. Edil
Co-Principal Investigator: Craig H. Benson

Graduate Assistants: Jonathan B. O'Donnell and Kanokwan Komonweeraket

2010

Recycled Materials Resource Center University of Wisconsin-Madison Madison, WI 53706 USA This report consists of two thesis prepared at the University of Wisconsin-Madison.

The two theses are:

- 1. LEACHING OF TRACE ELEMENTS FROM ROADWAY MATERIALS STABILIZED WITH FLY ASH by Jonathan O'Donnell (2009) MS Thesis
- 2. LEACHING FROM SOIL STABILIZED WITH FLY ASH: BEHAVIOR AND MECHANISMS by Kanokwan Komonweeraket (2010) PhD Thesis

LEACHING OF TRACE ELEMENTS FROM ROADWAY MATERIALS STABILIZED WITH FLY ASH

by

JONATHAN B. O'DONNELL

A thesis submitted in partial fulfillment of the requirements for the degree of

MASTER OF SCIENCE
(GEOLOGICAL ENGINEERING)

at the

UNIVERSITY OF WISCONSIN-MADISON 2009

LEACHING OF TRACE ELEMENTS FROM ROADWAY **MATERIALS STABILIZED WITH FLY ASH**

Approved:

date signature

Craig H. Benson, Distinguished Professor

signature

12-17-09

date

Tuncer B. Edil, Professor

ABSTRACT LEACHING OF TRACE ELEMENTS FROM ROADWAY MATERIALS STABILIZED WITH FLY ASH

Jonathan B. O'Donnell
Under the Supervision of Professors Craig H. Benson and Tuncer B. Edil
at the University of Wisconsin Madison

This study evaluated the leaching of trace elements from roadway materials physically stabilized with fly ash from coal combustion. Five field sites with stabilized materials and three sites with control materials used as base course or subgrade were constructed with pan lysimeters to collect leachate discharging from the bottom of the roadway layers. Pore volumes of flow from the layers was calculated from the volume of leachate collected, pH and Eh of the leachate was measured, and samples were collected for chemical analysis. Laboratory column leach tests (CLTs) and water leach tests (WLTs) were also conducted on specimens of some fly ash and base course/subgrade materials collected in the field. The type, concentration, and pattern of elemental leaching from field and laboratory specimens were determined, and concentrations were compared to those from control materials and relevant groundwater maximum contaminant levels (MCLs). The laboratory tests were compared for their utility in predicting field leaching behavior. The elements As, Cd, Cr, Mo, Ni, Pb, Se, and V exceeded MCLs and were elevated relative to control concentrations, with B, Mo, and V concentrations the most elevated from the controls, and exceeding the MCL for the longest time. Both CLTs and WLTs were similar in their utility for estimating peak field concentrations, especially when peak field concentrations were >500 µg/L.

ACKNOWLEDGEMENTS

I would first like to thank Professors Craig Benson and Tuncer Edil for advising me on my research in this important field and helping me through all phases of my graduate school career. I would also like to thank Professor James Tinjum for serving on my graduate committee, and for his guidance in the field of geo-environmental engineering

Thank you to all the faculty and staff of the Geological Engineering program, and of the wider College of Engineering, for providing me with a challenging and rewarding educational and personal experience. I would also like to thank and wish the best of luck to all my fellow graduate students in Geological Engineering. You all made this an unforgettable time in my life.

Financial support for this project was provided by the Coal Combustion Products Partnership (C²P²) program, a cooperative effort between the United States Environmental Protection Agency (EPA), Department of Energy (DOE), Federal Highway Administration (FHWA), the United States Department of Agriculture Agricultural Research Service (USDA-ARS), the American Coal Ash Association (ACAA), Utility Solid Waste Activities Group (USWAG), and the Electric Power Research Institute (EPRI). The opinions expressed herein are solely those of the author, and do not reflect the polices or opinions of these entities.

TABLE of CONTENTS

	BSTRACT		
	CKNOWLEDGEMENTS		
	ST OF FIGURES		
LIS	ST OF TABLES	X	
1.	INTRODUCTION	1	
2.	FIELD SITES	2	
	2.1. State Highway 60 Site		
	2.2. US Highway 12 Site		
	2.3. Scenic Edge Site		
	2.4. Waseca Site	4	
	2.5. MnROAD Site	5	
3.	METHODS AND MATERIALS	7	
	3.1. FLY ASH		
	3.2. BASES AND SUBGRADES		
	3.3. FIELD LEACHATE MONITORING		
	3.4. LABORATORY LEACH TESTS		
	3.4.1. Column Leach Tests (CLTs)		
	3.4.2. Water Leach Tests (WLTs)		
	3.5. LEACHATE ANALYSIS		
	3.5.1. Chemical Indicator Parameters		
	3.5.2. Major and Minor Elements	11	
4.	RESULTS AND DISCUSSION	14	
	4.1. FIELD LEACHING BEHAVIOR	14	
	4.1.1. Precipitation Patterns and Lysimeter Drainage	14	
	4.1.2. Chemical Indicator Parameters		
	4.1.3. Elements Released and Magnitude of Concentrations		
	4.1.4. Elution Patterns		
	4.2. POTENTIAL ENVIRONMENTAL IMPACTS		
	4.2.1. Field Concentrations Compared to Control Sections		
	4.2.3. Effects of pH and Eh on Element Mobility		
	4.3. LABORATORY TESTS		
	4.3.1. Chemical Indicator Parameters		
	4.3.2. Column Leach Tests		
	4.3.3. Water Leach Tests		
	4.3.4. Comparison of CLT and WLT Prediction Of Field Leaching	28	
5.	CONCLUSIONS		
	5.1. Conclusions from Field Lysimeters		
	5.2. Conclusions from Laboratory Leaching Tests		
RF	EFERENCES	35	
	IGURES		
	TABLES		

APPENDIX A - PHOTOGRAPHS	86
APPENDIX B - LYSIMETER LEACHATE CHEMICAL CONCENTRATIONS	
APPENDIX C - LABORATORY CHEMICAL CONCENTRATIONS	132
APPENDIX D - STATE REGULATIONS REGARDING FLY ASH USE	160

LIST OF FIGURES

Fig. 2.1.	Location of field sites in Wisconsin and Minnesota38
Fig. 2.2.	Profiles of Fly-Ash Stabilized Roadway Sections Being Evaluated at the Field Sites
Fig. 2.3.	Profiles of Control Roadway Sections Being Evaluated at the Field Sites40
Fig. 2.4.	Schematic of lysimeter pairs at STH6041
Fig. 2.5.	Cross-section of typical pan lysimeter in roadway42
Fig. 3.1.	Particle Size Distribution of Subgrade Soils and RPMs43
Fig. 4.1.	Volumetric flux from stabilized subgrade and control layers with local average daily precipitation rates from the (a) STH60, (b) US12, and (c) Scenic Edge sites
Fig. 4.2.	Volumetric flux from the stabilized RPM base courses and control layers with local average daily precipitation rates from the (a) MnROAD and (b) Waseca sites
Fig. 4.3.	Comparison of Long-term Volumetric Flux from the Road Layers Relative to Average Daily Precipitation46
Fig. 4.4.	(a) pH and (b) Eh of Leachate from Field Lysimeters for Fly-ash-stabilized and Control Materials
Fig. 4.5.	Average Peak Concentrations from Field Relative to Percentage of Each Element in Solid Fly Ash Mass
Fig. 4.6.	Peak Concentrations occurring during first two PVF for (a) cadmium and (b) chromium49
Fig. 4.7.	Geometric mean concentrations over the entire study compared to MCLs (indicated by thick black bars) for the (a) STH60, (b) US12, and (c) Scenic Edge sites
Fig. 4.8.	Geometric mean concentrations over the entire study compared to MCLs (indicated by thick black bars) for the (a) MnROAD, and (b) Waseca sites51
Fig. 4.9.	Boron (B) concentrations in leachate from field road layers composed of (a) fly-ash-stabilized materials, and (b) control materials
Fig. 4.10.	Molybdenum (Mo) concentrations in leachate from field road layers composed of (a) fly-ash-stabilized materials, and (b) control materials53
Fig. 4.11.	Chromium (Cr) concentrations in leachate from field road layers composed of (a) fly-ash-stabilized materials, and (b) control materials54

Fig. 4.12.	Cadmium (Cd) concentrations in leachate from field road layers composed of (a) fly-ash-stabilized materials, and (b) control materials55
Fig. 4.13.	Vanadium (V) concentrations in leachate from field road layers composed of (a) fly-ash-stabilized materials, and (b) control materials56
Fig. 4.14.	Nickel (Ni) concentrations in leachate from field road layers composed of (a) fly-ash-stabilized materials, and (b) control materials57
Fig. 4.15.	Arsenic (As) concentrations in leachate from field road layers composed of (a) fly-ash-stabilized materials, and (b) control materials
Fig. 4.16.	Lead (Pb) concentrations in leachate from field road layers composed of (a) fly-ash-stabilized materials, and (b) control materials59
Fig. 4.17.	Thallium (TI) concentrations in leachate from field road layers composed of (a) fly-ash-stabilized materials, and (b) control materials60
Fig. 4.18.	Selenium (Se) concentrations in leachate from field road layers composed of (a) fly-ash-stabilized materials, and (b) control materials61
Fig. 4.19.	Antimony (Sb) concentrations in leachate from field road layers composed of (a) fly-ash-stabilized materials, and (b) control materials62
Fig. 4.20.	Comparison of leachate pH from Field Lysimeters and CLTs for the (a) MnROAD and (b) STH60 sites
Fig. 4.21.	Comparison of leachate Eh from Field Lysimeters and CLTs for the MnROAD site
Fig. 4.22.	Eh and pH relationship for MnROAD field and CLT leachate65
Fig. 4.23.	Comparison of average peak concentrations in field lysimeters and column leach tests at STH60, MnRoad, and Waseca
Fig. 4.24.	Elements in both field and CLT Leachate that were elevated relative to the control and exceeded the MCL at the MnROAD site. Inverted triangles indicate concentrations that are BDL
Fig. 4.25.	Elements that were elevated relative to the control and exceeded the MCL in the field but not in CLT leachate at the MnROAD site. Inverted triangles indicate concentrations that are BDL
Fig. 4.26.	Typical first-flush leaching patterns from CLTs for (a) Ag at STH60, (b) B at MnROAD, (c) Cd at STH60, (d) Se at MnROAD, (e) Cr at STH60, and (f) Mo at MnROAD, and increase in concentrations after MnROAD columns were left saturated with no flow (b, d, and f)
Fig. 4.27.	Comparison of average peak field concentrations and WLT concentration at STH60 and MnROAD for (a) all WLT liquid:solid ratios, and (b) only the 3:1

	WLT. Only elements detected in the field are shown. Open Symbols indicate WLT below detection limit70
Fig. 4.28.	Comparison of ability of CLT and WLT to predict peak field concentration of elements that exceeded MCLs in field leachate when (a) detection limits were lower for the CLT, and (b) when both tests use the WLT detection limits71

LIST OF TABLES

Table 2.1.	Properties of stabilized layers and lysimeters.	.73
Table 3.1.	Classification of fly ashes.	.74
Table 3.2.	Total elemental analysis of Riverside 8 and Columbia fly ashes	75
Table 3.3.	Column leach testing construction and testing details	.76
Table 3.4.	Minimum detection limits of chemical analytical methods used throughout the monitoring program. All MDLs are in μ g/L. Hyphens indicate elements that were not tested with the method indicated.	
Table 4.1.	Magnitude of peak concentrations and the average of three highest concentrations in field leachate.	.78
Table 4.2.	Elements with peak concentrations occurring during or after the first 2 PVF	
Table 4.3.	Comparison of field concentrations from fly ash stabilized sections and control sections to determine if element is statistically elevated in the stabilized material leachate	.80
Table 4.4.	USEPA, Minnesota, and Wisconsin maximum contaminant limits (MCLs) for groundwater and drinking water.	
Table 4.5.	Ratio of average peak concentration or geometric mean of all concentration to MCLs in field leachate	
Table 4.6.	Speciation of select trace elements under Eh-pH Conditions	83
Table 4.7.	Concentrations of elements elevated in the CLT stabilized leachate relative the control leachate	
Table 4.8.	Comparison of field and CLT leachate with concentrations exceeding the MCL and concentration relative to control materials	85

SECTION 1

1. INTRODUCTION

Cementitious fly ash is mixed with soils or granular materials in roadway construction to increase strength and stiffness (Edil *et al.* 2002; Bin-Shafique *et al.* 2004; Li *et al.* 2007; Hatipoglu *et al.* 2008; Li *et al.* 2009), as well as to reduce the swelling of expansive soils (Cokca, 2001; Buhler and Cerato 2007). Use of fly ash as a stabilizer in road construction has also been found to reduce construction costs and energy use (Kumar and Patil 2006; US EPA 2008) depending on the scale of the project and the local availability of fly ash and other construction materials (Kumar and Patil 2006).

Fly ash is a coal combustion product (CCP) captured from hot flu gases. Most fly ashes contain trace elements that were present in the coal, including As, B, Ba, Be, Cd, Cr, Co, Cu, Pb, Mn, Ni, Se, Sr, Tl, V, and Zn (NRC, 2006; US EPA 2008). A primary limitation to greater use of fly ash in road construction is concern about environmental impacts to soil and groundwater from trace elements leaching from the ash. This report describes field and laboratory experiments conducted. Particularly of interest were the type, concentration, and pattern of elemental leaching. The paper also evaluates the utility of laboratory water leach tests and column leach tests to predict field leaching of elements from fly ash stabilized materials. A discussion and summary of current state policies in the United States concerning use of fly ash in road construction is presented in Appendix D.

SECTION 2

2. FIELD SITES

Data from five field sites employing fly-ash-stabilized base course or subgrade were evaluated in this study. Additionally, some roadway materials and fly ash from the field sites were used for laboratory leaching tests for comparison with the field data. The field sites were Wisconsin State Highway 60 (STH60) in Lodi, WI; US Highway 12 (US12) in Fort Atkinson, WI; the Scenic Edge subdivision (Scenic Edge) in Cross Plains; WI, 7th Avenue in Waseca, MN; and the Minnesota Department of Transportation MnROAD highway testing laboratory (MnROAD) in Albertville, MN. During construction of the stabilized roadway sections, at least one pan lysimeter was installed directly beneath the stabilized materials to collect leachate discharging from the bottom of the layer. Control lysimeters were also installed beneath unstabilized materials at STH60, US12, and MnROAD.

2.1. State Highway 60 Site

During reconstruction of STH60 between Lodi and Prairie du Sac, WI in August 2000, a 0.1-km section located 8.2-km west of Lodi, WI (Fig. 2.1) was reconstructed using fly ash to stabilize the subgrade soil. STH60 is a two lane highway carrying approximately 3500 vehicles per day (WISDOT 2003). The upper 300 mm of the subgrade was mixed with 18% fly ash by weight using a road reclaimer and then compacted using tamping foot, steel drum, and rubber tire compactors.

The stabilized subgrade was overlain with 140-mm of recycled paving material (RPM) subbase followed by 115-mm of crushed limestone base course and 125 mm of hot mix asphalt (HMA). Details of stabilized materials for all sites can be found in Table 2.1. The construction of STH60 is described in Edil *et al.* (2002) and Bin Shafique *et al.*

(2004). A profile of the roadway layers for all field sites is included in Figures 2.2 and 2.3.

Two pan lysimeters were installed during construction directly beneath the stabilized subgrade to collect leachate discharged from the stabilized layer. One is located beneath the centerline, and the other is located near the shoulder (half is beneath the HMA and half beneath the shoulder) (Fig. 2.4). Two identical lysimeters were installed beneath a control section composed of a 840-mm crushed dolostone subbase in place of the fly ash stabilized subgrade, with identical overlying layers. A cross-section of typical lysimeter construction is shown in Figure 2.5. Construction methods for all lysimeters are described in Section 3.3, and lysimeter details are included in Table 2.1. Leachate from STH60 has been monitored since September 2000.

2.2. US Highway 12 Site

A 15.1-km section of US US12 between Fort Atkinson and Cambridge, WI was reconstructed between April 2004 and January 2005 (Fig. 2.1). US12 is one of the primary truck routes in Dane and Jefferson Counties in Wisconsin, and carries approximately 7400 vehicles per day (WISDOT 2006). A 0.6-km section of this project employed fly ash to stabilize the soft subgrade.

The upper 300-mm of subgrade was mixed with 12% fly ash by weight using a road reclaimer and then compacted using tamping foot and vibratory steel drum compactors. The stabilized subgrade was cured for 7-d and then overlain with 254 mm of base course (mixed recycled paving material (RPM) and gravel) and 203 mm of Portland cement concrete riding surface.

Two pan lysimeters were installed during construction beneath the stabilized subgrade to collect leachate discharged from the stabilized layer. One is located at the eastern end of the stabilized subsection and the other at the western end. A third

identical control lysimeter was installed beneath unstabilized subgrade soils near the western stabilized soil lysimeter. Additional information on the US12 lysimeters can be found in Li *et al.* (2009). Leachate from US12 has been monitored since November 2005.

2.3. Scenic Edge Site

During the 2000 construction of a 200-m section of a residential street in the Scenic Edge subdivision in Cross Plains, WI (Fig. 2.1), the existing subgrade soil was stabilized with fly ash. Subgrade was mixed with 12% fly ash by weight to a depth of 300 mm. The mixture was compacted using tamping foot, steel drum, and rubber tire compactors. The stabilized subgrade was overlain with a 175-mm thick crushed stone base course, and 100 mm of hot-mix asphalt (HMA). Details of the Scenic Edge site construction can be found in Bin Shafique *et al.* (2004). One pan lysimeter was installed beneath the stabilized subgrade during construction. Leachate from Scenic Edge has been monitored since February 2006.

2.4. Waseca Site

During Summer 2004 road construction, fly ash was used to stabilize RPM base course near the intersection of 7th St. and 7th Ave. in Waseca, Minnesota, located 125 km south of Minneapolis (Fig. 2.3). The RPM was reclaimed on-site by pulverizing the existing asphalt pavement and base course materials using a road reclaimer. The *in situ* water content of the RPM was approximately 4% dry of standard Proctor optimum water content based on standard compaction effort (ASTM D 698).

The RPM was spread to form a 225 mm base course and then fly ash (10% by dry weight) was spread and mixed using a road reclaimer with water added during mixing using a water truck. The mixture was compacted by tamping foot and vibratory steel drum compactors, and then cured for 7 d and overlain with 75 mm of HMA.

One lysimeter was installed below the stabilized base course. Photographs showing the road and lysimeter construction are in Appendix A-1. Leachate from Waseca was monitored from September 2004 to September 2008.

2.5. MnROAD Site

The Minnesota Department of Transportation (MNDOT) MnROAD Facility is a full scale highway testing laboratory located in east-central Minnesota adjacent to Interstate 94 between Albertville and Monticello, Minnesota (Fig. 2.1). The facility contains a low traffic volume road loop that simulates traffic on rural roads as well as a high volume freeway section that carries live traffic from Interstate 94 when active. Test sections at MnROAD contain sensors that measure load response and environmental data (MNDOT 2009).

Three test sections were constructed in 2007 on the low volume loop at MnROAD to evaluate fly-ash-stabilized RPM as base course. One test section contains stabilized RPM base course, a control section contains unstabilized RPM, and a second control section contains crushed stone (Class 5, as classified by MNDOT) as the base course. The RPM was reclaimed from to a depth of 305 mm from a HMA wearing course and MNDOT Class 4 aggregate base course at the MnROAD facility. The RPM was stockpiled before use.

The base courses were initially constructed in early August 2007. Each is 203 mm thick and was compacted with a steel-drum vibratory roller. The stabilized RPM base course was mixed with 14% fly ash, compacted and then covered with plastic sheets and allowed to cure for one week. The RPM and crushed stone aggregate base courses had to be reconstructed due to heavy rainfall. Both were excavated, air dried, and recompacted. The RPM and crushed stone aggregate sections were compacted in

early October 2007, and all three sections were then paved with a 102 mm HMA wearing course was paved.

One pan lysimeter was installed in each of the three sections during construction directly beneath the base course layer to collect leachate discharged from the layers above. The lysimeters are located beneath the HMA wearing course and base course, off set to one side, approximately 600-mm from the shoulder along the closest side of the lysimeter. Photographs of lysimeter construction at MnROAD are included in Appendix A-2. Leachate from MnROAD has been monitored since October 2007.

SECTION 3

3. METHODS AND MATERIALS

3.1. FLY ASH

Fly ash is classified based on chemical composition by ASTM C 618 as either Class C or Class F. Fly ash that does not meet the requirements of Class C or F is often referred to as "off-specification". The composition within a class can vary significantly The majority of the fly ash that is recycled in the United States is Class C or F (US EPA, 2008).

Fly ash is in a highly oxidized state and chemically reacts and cements in the presence of water and lime (CaO and CaOH). Lime may already be present in the ash, constituting a self-cementitious fly ash, or lime may be added to produce cementitious ash. The field sites in this study employed three cementitious fly ashes for stabilization of base course or subgrade: Columbia, Riverside 7, and Riverside 8. Chemical and physical properties of the fly ashes are presented as Table 3.1. Columbia fly ash is from Alliant Energy's Columbia Power Station in Portage, WI, whereas the Riverside 7 and Riverside 8 fly ashes are from Xcel Energy's Riverside Power Plant in Minneapolis, MN. Columbia ash was used at the STH60, Scenic Edge, and US12 sites. The Riverside ashes were used at the MnROAD and Waseca sites. Columbia fly ash and both Riverside fly ashes were captured using electrostatic precipitators.

Columbia ash contains 98% fines, and classifies as Class C in ASTM C 618 and AASHTO M 295 (Table 3.1). Riverside 7 classifies as Class C in ASTM C 618 and AASHTO M 295, whereas Riverside 8 is an off-specification ash due to its high carbon content (>5%) (Table 3.1). Elemental composition of the Columbia and Riverside 8 ashes is presented in Table 3.2. The major components of the fly ashes (in descending

order) are Ca, Al, V, Mg, Fe, Na, P, K, Ba, and Sn. All other elements comprised less than 0.1% of the fly ash mass (Table 3.2).

3.2. BASES AND SUBGRADES

Particle size distributions of the soils and RPMs that were stabilized with fly ash are presented in Figure 3.1. The subgrades at STH60 and Scenic Edge both classify as low plasticity clay (CL) in the USCS system and A-6 in AASHTO. At US12 the subgrade ranges in properties across the site from low plasticity clay (CL) in the USCS system and A-7-6 in AASHTO (east lysimeter) to clayey sand (SC) in the USCS system and A-6 in AASHTO (west and control lysimeters) (Fig. 3.1). The RPMs used at MnROAD and Waseca both classify as well graded silty gravel (GW-GM) in the USCS system and A-1-a in AASHTO. The stone sub-base at STH60 and the stone base course at MnROAD both classify as poorly graded sand (SP) in the USCS system and A-1-b in AASHTO (Fig. 3.1).

3.3. FIELD LEACHATE MONITORING

Pan lysimeters were employed in this study to monitor leachate transmitted from the overlying pavement layers. A profile of a typical pan lysimeter is shown in Fig. 2.5. A depression was excavated to the size of the desired lysimeter and the depression bottom was graded for drainage to a single point. A 120-L HDPE leachate collection tank was installed along the road shoulder, buried approx. 2 m deep. The tanks were connected to the lysimeter through a trench using PVC pipe with adequate drainage gradient from the pan to the tank, and were connected vertically to the surface for leachate collection. The depression was lined with 1.5 mm thick LDPE geomembrane which was connected and heat-sealed to the PVC drainage pipe. A drainage layer consisting of geonet between two layers of geotextile was installed in the lysimeter. The

stabilized layers were then compacted above the lysimeter. Photographs of lysimeter construction at Waseca and MnROAD are located in Appendix A.

Leachate in the 120-L tanks was pumped and sampled periodically. Volume of leachate discharged from the layer was recorded and pore volumes of flow (PVF) was calculated from the porosity of the stabilized layer. Volumetric fluxes from the layers were compared to local precipitation data. A daily precipitation rate was averaged for each month of the study (mm/day), and flux from the layer (mm/day) was calculated from the volume of leachate collected, the time between tank pumping events, and the area of the lysimeter. Long-term average fluxes were calculated from the total volume collected, lysimeter area, and total days of lysimeter operation.

Aqueous samples were collected for chemical analysis during pumping events. All samples were collected in HDPE sample bottles with zero head space. Within 24 hr of sampling, pH and oxidation-reduction potential (Eh) were measured in the laboratory. The equipment used to test pH and Eh varied over the course of the study. The leachate was then filtered with a 0.2-µm micropore filter and preserved to pH<2 using trace-metal-grade HNO₃.

3.4. LABORATORY LEACH TESTS

3.4.1. Column Leach Tests (CLTs)

Column leach tests (CLT) were conducted on materials obtained from three of the field sites. These were the stabilized subgrade from STH60, the stabilized RPM from Waseca, and the three base course materials from MnROAD. The column testing conditions are summarized in Table 3.3. The CLTs were used to evaluate leaching under saturated steady-flow conditions.

Specimens were prepared from each material by compaction to field dry unit weight and water content. Material was mixed to field water content using deionized

water in a spray bottle, and compacted by mallet and tamp in three lifts. Columns were either compacted in molds, and extruded and tested in flexible wall permeameters (STH60 and Waseca), or compacted directly in rigid wall permeameters (MnROAD) (Table 3.3). After compaction, the stabilized specimens were cured for one week at constant temperature and 100% humidity.

All specimens were permeated from bottom to top with 0.1 M LiBr solution using gravity with constant-head (STH60 and Waseca) or peristaltic pumps with constant flow rate (MnROAD). This solution was chosen to simulate percolate in regions where salt is used to manage ice and snow (Bin-Shafique *et al.* 2006). Neither lithium nor bromide have drinking water maximum contaminant levels (MCLs), and therefore would not be chemicals of interest in the leachate analysis. Effluent was collected in sealed Teflon bags to minimize chemical interaction with the atmosphere. Volume of leachate was measured by weighing the bag, PVF was calculated using weight-volume computations based on layer compaction and material properties. A sample was collected for chemical analysis and filtered with 0.2-µm mircopore filters and preserved with trace-metal-grade nitric acid to pH < 2. The Teflon bags were rinsed with deionized water between sampling events.

3.4.2. Water Leach Tests (WLTs)

Water leach tests (WLTs) were conducted on the stabilized subgrade from STH60 and the three materials from MnROAD according to ASTM D3987-85. The unstabilized materials were passed through a US No. 4 sieve and dried as in Bin-Shafique *et al.* (2006). The stabilized materials were compacted to average field dry unit weight and water content, and then were cured for 7 d at constant temperature and 100% humidity. After curing, the stabilized materials were crushed by hand until the gradation appeared similar to the unstabilized RPM.

WLTs were conducted on all the materials using a 20:1 liquid:solid (L:S) ratio (by mass) with deionized water as the eluent as described in the ASTM D3987-85. The MnROAD materials were also tested with deionized water at 3:1, 5:1, and 10:1 L:S ratios. Only the 20:1 ratio is described in the standard.

Leaching was conducted in 2-L HDPE bottles rotated for eighteen hours. Afterwards the solids were allowed to settle 5 min., and then a sample was collected from the supernatant using a wide mouth syringe. The sample was filtered with 0.2-µm micropore filters, and preserved to < pH of 2 using trace-metal-grade HNO₃. Pictures of the MnROAD WLTs are in Appendix A-2.

3.5. LEACHATE ANALYSIS

3.5.1. Chemical Indicator Parameters

The pH and oxidation-reduction potential (Eh) of all field and laboratory leachate samples were measured in the laboratory within 24 hours of sampling. The water quality instruments used for leachate testing varied between sites and over the years of testing.

3.5.2. Major and Minor Elements

Numerous methods for chemical analysis have been used over the course of this project due to the availability of equipment and changing requirements for certain analytes. The methods used were atomic adsorption (AA), inductively coupled plasma (ICP), and cold vapor atomic fluorescence spectrometry (CVAFS). These methods with the dates of use, chemicals analyzed for, and minimum detection limits are summarized in Table 3.4.

All chemical analyses of field and laboratory leachates prior to Fall 2005 were performed by atomic adsorption (AA) according to EPA Standard Methods 213.2, 218.2, 270.2, and 272.2. Due to the complexity of the AA method, only four elements were

considered; cadmium (Cd), chromium (Cr), selenium (Se), and silver (Ag). The only active site during this period was STH60.

After Fall 2005, AA analysis was discontinued and chemical analyses of field and laboratory leachates were conducted by inductively coupled plasma - mass spectrometry (ICP-MS) according to USEPA Method 200.8. Seventeen elements were analyzed by ICP-MS for the STH60, Scenic Edge, and US12 sites. These analytes along with minimum detection limits (MDLs) are presented in Table 3.4. A suite of calibration standards containing the seventeen elements was prepared spanning a range of concentrations appropriate for trace elements and based on expected concentrations of each element. The analytes tested using ICP-MS are presented with MDLs in Table 3.4.

After June 2007, field and laboratory leachates for the STH60, US12, Scenic Edge, and MnROAD sites were analyzed by inductively coupled plasma - optical emission spectrometry (ICP-OES) using a Varian Vista-MPX CCD Simultaneous ICP-OES instrument. All Waseca site leachate was analyzed using ICP-MS including samples from prior to June 2007. The number of chemical analytes increased in June 2007 to 23 for the STH60, US12, Scenic Edge sites. All leachates from the MnROAD, and Waseca sites were analyzed for these 23 elements. The analytes tested for using ICP-OES are presented with MDLs in Table 3.4.

Beginning in 2008 leachate from field lysimeters at the STH60, US12, Scenic edge, and MnROAD sites was periodically sampled and analyzed for mercury (Hg) using USEPA Method 1631, Revision E: Mercury in Water by Oxidation, Purge and Trap, and Cold Vapor Atomic Fluorescence Spectrometry (CVASF). All sampling equipment that contacted the leachate samples was acid cleaned, dried, and double bagged in cleaned and sealed bags. Samples were collected using two people following the procedure in USEPA Method 1669. In this method, one person only touched the sample bottle and the inner of the two bags containing the bottle. Handling of the outer of the two bags

containing the sample bottle and all other equipment and was conducted by the other person. A field blank and duplicate sample were collected for every 10 to 15 lysimeters sampled. Samples were collected in LDPE bottles with zero head space. All Samples were maintained at 4° C, and were preserved and analyzed according to USEPA Method 1631.

Minimum detection limits (MDLs) for AA, ICP-MS, ICP-OES, and CVAFS were determined for each instrument and set of calibration solutions according to US Code of Federal Regulations Title 40, Appendix B to Part 136. The method and analytes tested for during each time period are presented with MDLs in Table 3.4.

SECTION 4

4. RESULTS AND DISCUSSION

4.1. FIELD LEACHING BEHAVIOR

4.1.1. Precipitation Patterns and Lysimeter Drainage

The flux of leachate from the bottom of the stabilized and control layers was compared to the local precipitation rate for each site. Short-term leachate fluxes and precipitation rates from stabilized subgrade are shown in Figs. 4.1 and stabilized RPM in Fig. 4.2. Peak fluxes from the layers tend to occur in the spring months when heavy rains and snow melt occur, and again in late summer and early fall (Figs. 4.1 and 4.2). The peak flux occurs one to two months after the peak monthly precipitation. The minimum flux tends to occur in the winter when precipitation and pore water are often frozen, and in July or August when evaporation tends to exceed precipitation in the upper Midwest (Figs. 4.1 and 4.2). Occasionally the flux from the stabilized layers approaches 15% of precipitation for a period of several months (Fig. 4.2.b). However, as shown subsequently, the long-term average is never more than 7.8% of precipitation for stabilized RPM or 2.4% for stabilized subgrade (Fig. 4.3). Short-term fluxes were calculated from the volume of leachate collected during each pumping event, the surface area of the lysimeter pan, and the time between pumping events. The daily precipitation corresponds to the average precipitation per day occurring during each month (Figs. 4.1 and 4.2) (NOAA 2009).

Long-term fluxes from the pavement layers and precipitation rates averaged over the entire time of the study are shown in Fig. 4.3. Long-term flux of leachate discharged from the fly-ash-stabilized layers was less than 8% of the local precipitation, and often only 1-3% of precipitation. Greater discharge of leachate (relative to precipitation) occurs in the fly-ash-stabilized RPM base courses (2.1 to 7.8% of precipitation) compared to the stabilized soil

subgrades (1.8 to 2.4% of precipitation). The control base courses also had greater flux relative to precipitation than the control subgrades. Flux from the MnROAD RPM control base course was 6.1% of precipitation and flux from the stone aggregate control base course was 14% of precipitation. The STH60 stone subgrade control layer had a leachate flux that was 2.9% of precipitation, and the US12 soil subgrade control had 1.6% of precipitation (Fig. 4.3).

The regional average percentage of precipitation recharging the groundwater is estimated to range from 19% to 24% for the Minnesota sites and from 20% to 21% for the Wisconsin sites (USGS 2007). The asphalt or Portland cement concrete wearing courses on the roadways likely have lower hydraulic conductivity than adjacent road shoulder and native soils. Therefore recharge rates in the areas adjacent to a stabilized roadway may be significantly higher than the percentage of precipitation that leaches from the stabilized layers, which may affect the transport of leachate in the subsurface.

According to the US National Weather Service (May 2009), the annual precipitation in the region that includes Waseca and MnROAD ranges from approximately 500 mm to 900 mm, with an average of 750 mm. The annual precipitation in the region that includes STH60, US12, and Scenic Edge ranges from approximately 500 mm to 1200 mm, with an average of 930 mm (US NWS 2009). Based on the leachate volumes that were collected, total annual flux from a stabilized base course in eastern-central Minnesota should range from 11 to 70 mm/year, and total annual flux from a stabilized fine-grained soil subgrade in south-central Wisconsin should range from 9 to 30 mm/year.

Long-term fluxes from the layers were calculated from the total volume of leachate collected, the surface area of the lysimeter pan, and the total time of leachate collection, and are shown in Fig. 4.3 with long-term average precipitation rates for each site during the testing periods (NOAA 2009). The long-term average precipitation was calculated as the total

precipitation during the study divided by the total time of the study. Leachate volume from each pair of lysimeters at the STH60 site (Fig. 2.2) from each pumping event were compared using a paired t-test to determine if statistically significant differences existed between fluxes measured beneath the pavement and beneath the shoulder. A two-tailed P-value of 0.05 was obtained by the t-test, indicating that the fluxes were not statistically different, although the outcome was marginal. Therefore each lysimeter pair at STH60 is treated as one data set.

4.1.2. Chemical Indicator Parameters

The pH and Eh of the leachates collected in the lysimeters are presented in Fig. 4.4. The pH in the field leachate ranged from 6 to 9, with most of the data near neutral (Fig. 4.4a) for both stabilized and control materials. Only the east stabilized lysimeter at the US12 site regularly had pH greater than 8, and no lysimeters had pH regularly less than 6. Ganglof *et al.* (1997) also found near neutral pH in leachate collected from fly ash amended sandy soil using ceramic-cup pore-water lysimeters in an agricultural field.

The leachate Eh generally ranged from +300 to -150 mV, with most data predominantly oxidizing (Eh > 0) and occasional samples in a reducing state (Eh < 0) (Fig. 4.4b). Only the east lysimeter at the US12 site had Eh less than -150 mV on a regular basis (Fig. 4.4b). The US12 east lysimeter regularly had leachate that was grey in color and had a strong odor, possibly indicating anaerobic conditions. All other field leachates were generally clear to yellow and had no noticeable odor. The differences in color and odor are likely associated with the differences in pH and Eh between leachate from US12 east and the other field leachates.

4.1.3. Elements Released and Magnitude of Concentrations

Of the twenty-four trace elements considered in the analysis (Ag, Al, As, B, Ba, Be, Cd, Co, Cr, Cu, Fe, Hg, Mn, Mo, Ni, Pb, Sb, Se, Sn, Sr, Ti, Tl, V, and Zn), all except Be were present in detectable quantities in leachate from the fly-ash-stabilized layers. The elements detected in the leachate are presented in Table 4.1 with the peak concentration and average peak concentration (average of the three highest concentrations). The following elements are presented in order of descending peak concentration observed in leachate from the fly-ash-stabilized materials (Table 4.1): Mo (maximum peak concentration of 18,176 μg/L); Sr, Al, Fe, B, and Mn (maximum peak concentration between 10,000 and 1,000 μg/L); Sn, Ba, V, Se, Zn, As, Cu, Tl, and Ni (maximum peak concentration between 1,000 and 100 μg/L); and Pb, Cr, Sb, Ti, Co, Cd, and Ag (maximum peak concentration between 100 and 10 μg/L). Peak concentrations of both Hg and Be were less than 1 μg/L.

The relationship between peak aqueous concentration in the leachate and solid-phase concentration in the fly ash is shown in Fig. 4.5. Linear regression of the base 10 logarithms of the peak aqueous concentration and the solid-phase concentration in the fly ash for all sites and elements indicates a statistically significant, but weak correlation between peak aqueous concentration and solid phase concentration (R² = 0.30, F-test p value = 2.8 x 10⁻¹²). Fly ash particles contain multiple solid forms (crystalline, glass, and oxide crusts) with different solubilities. Elements such as Cd and Ni may be concentrated in the least soluble crystal phase, and other elements may be preferentially occluded in the glass phase, which is more soluble than the crystalline phase, but less soluble that than metal oxides in the outer crust of the particles (Huett *et al.* 1980)

4.1.4. Elution Patterns

Concentrations of each element recorded in each lysimeter are reported as a function of PVF in Appendix B. Not all elements were tested during the early years of some sites (Table 3.4). Therefore initial leaching patterns could not be observed in these cases. Among elements that were tested during the entire operation of each site and that were detected at the site, 61% of elements had the peak concentration occur during the first two PVF (Table 4.2). The elements most commonly with early peak concentrations are Cd, Co, Cr, Ni, and Se. As an example, the leaching pattern of Cd and Cr is shown in Fig. 4.6. All other elements except Be, Hg, and Ti were observed to have peak concentration occur during the first two PVF for at least one site (Table 4.2).

4.2. POTENTIAL ENVIRONMENTAL IMPACTS

4.2.1. Field Concentrations Compared to Control Sections

An analysis was conducted to determine if element concentrations in leachate from stabilized materials were elevated relative to concentrations in leachate from adjacent control sections. The average peak concentration and the geometric mean of all observed concentrations for each site and element were compared. The determination of concentration elevation was conducted using Equation 4-1,

$$(C_c^* + 2\sigma) \ge (C_s^* - 2\sigma) \text{ OR } (C_c^* + 2\sigma) \le (C_s^* - 2\sigma)$$
 Eq. 4-1

where C_s^* is the average peak or geometric mean concentration from stabilized materials, C_c^* is the average peak or geometric mean concentration from control materials, and σ is the

standard deviation. If $(C^*_c + 2\sigma) \le (C^*_s - 2\sigma)$ was true, then the concentration from stabilized material was considered significantly elevated relative to concentration from control material. The standard deviation, σ , was obtained as the product of the average peak or geometric mean concentration and the coefficient of variation (COV). The COV for each element was determined from 7 replicate tests on the ICP-OES at 20 µg/L.

For the three sites with control lysimeters (STH60, US12, and MnROAD), 19 of the 24 elements were elevated in concentration relative to the control. The following six elements had elevated concentrations at all 3 sites (in order of descending magnitude of concentration elevation): Mo, B, Cu, Cr, Cd, and Zn (Table 4.3). Eleven elements were elevated at two of the three sites (Sr, Al, Ba, Ti, Co, Fe, Sn, As, V, Ni, and Mn). Both Pb and Ag were elevated at one of the sites. Concentrations of five elements in stabilized leachate (Hg, Be, Se, Tl, and Sb) were not elevated relative to control leachate concentrations at any of the sites with control sections (Table 4.3). Adriano *et al.* (2002) found elevated As, B, Be, Ba, Mo, and Se in pore water in fly ash amended soil, but found all these elements were below detection limits in groundwater collected from a depth of 3.6-m below the amended soil.

4.2.2. Elements Exceeding Regulatory Maximum Contaminant Levels

Concentrations of all elements observed in lysimeter leachates were compared to the maximum contaminant levels (MCLs) for groundwater or drinking water promulgated by the States of Minnesota and Wisconsin (Minnesota - MN MDH IC 141-0791, Wisconsin - WI NR 140.10). The US government also has MCLs for groundwater (US CFR Title 40 Chapter 141.62), but the State MCLs are equal to or lower than those promulgated by the US government (Table 4.4).

Concentrations of the following eleven elements in lysimeter leachate from fly-ash stabilized materials exceeded MCLs at least once: As, B, Cd, Cr, Mo, Ni, Pb, Sb, Se, Tl, and V. The other thirteen elements never exceeded an applicable MCL in leachate from stabilized materials. Concentrations observed in the lysimeters are only representative of leachate as it exits the bottom of the stabilized or control layer, and do not represent concentrations as leachate drains downward from the pavement through the unsaturated zone and then merges with local groundwater flow.

Concentrations of As and TI exceeded the MCL most frequently. Leachate from all five stabilized materials and all four control materials had average peak concentrations of As and TI exceeding MCLs. The geometric mean concentration of TI also exceeded the MCL at all stabilized and control sites, and As had geometric mean concentration exceed the MCL at two stabilized sites and two control sites (Table 4.5). Concentrations of all elements in field leachate from stabilized and control materials during the course of the study are shown with MCLs in Appendix B.

Average peak concentrations of B, Pb, Sb, and V exceeded the MCL in four of the five stabilized sections, and in none (B), two (V), three (Pb), or all four (Sb) of the control materials. The average peak concentrations of Cd, Mo, Ni, and Se exceeded the MCL in one (Ni), two (Cd and Mo) or three (Se) of the stabilized sections, and in none (Se and Ni) or one (Cd and Mo) of the control sections. (Table 4.5).

Geometric mean concentrations of V exceeded the MCL at three stabilized sites and two control sites. Both Pb and Sb had geometric mean concentration exceed the MCL at one stabilized site and two control sites. Geometric mean concentrations of Cd, Cr, Mo and Ni exceeded the MCL in one of the five stabilized sections, and in none of the control sections.

Geometric mean concentrations of elements that have MCLs are presented with the relevant MCL in Figures 4.7 and 4.8.

4.2.2.1. Concentrations Exceeding MCL and Elevated at All Sites

Concentrations of B, Mo, Cr, and Cd in leachate from fly-ash-stabilized materials exceeded MCLs and were elevated relative to the adjacent control sections at all sites with control sections (Figs. 4.9 to 4.12) (Table 4.3). At sites where B and Mo exceeded the MCL, concentrations of both elements exceed the MCL for many PVF (the stabilized RPM at MnROAD is an exception) (Figs. 4.9 and 4.10). Concentrations of Cd and Cr only exceeded MCLs in the first sample collected (total PVF < 0.25), and then remain well below the MCL in all subsequent leachate (Figs. 4.11 and 4.12).

4.2.2.2. Concentrations Exceeding MCL and Elevated at Some Sites

Concentrations of V, Ni, As, and Pb exceeded MCLs and were elevated in leachate from stabilized materials relative to control materials at only one or two of the three sites (Figs. 4.13 to 4.16) (Table 4.3). Vanadium (V) persists at concentrations above the MCL when the MCL is exceeded (Fig 4.13). Nickel (Ni) only exceeded the MCL and was elevated relative to the control at the US12 site which has higher pH and more reducing conditions than the other sites.

Both As and Pb have concentrations that remain very close to the MCL for many PVF, and were observed to periodically exceed the MCL. The concentrations of As and Pb from stabilized materials were only slightly elevated relative to the concentrations from the control materials (Figs. 4.15 and 4.16) (Table 4.3).

4.2.2.3. Elements in Exceedance of MCL but Not Elevated Compared to Controls

Concentrations of Se, Tl, and Sb in leachate from the fly ash stabilized materials exceeded MCLs, but were not elevated relative to the controls (Figs. 4.17 to 4.19). Both Tl and Sb concentrations tended to be below detection limits with occasional concentrations above the MCL. Concentrations of Se were consistently below the MCL except for the US12 (West) site and the earliest sample taken from the stabilized section at the MnROAD site.

4.2.3. Effects of pH and Eh on Element Mobility

Chemical speciation of elements in the roadway pore water can affect mobility and concentrations. Elements that exist as anions, oxy-anions, or non-ionic soluble molecules at the range of pH and Eh in the field leachate are less likely to be sorbed to solids, and therefore will have greater mobility than elements that form cations (which are likely to sorb on mineral surfaces) or elements that precipitate out as a solid (Jury and Horton 2004). For the elements that exceeded MCLs, the most probable speciation was estimated by pH-Eh speciation diagrams produced by the Geologic Survey of Japan (2005). All probable species over the range of pH and Eh observed in the field leachates were included (Table 4.6). Speciation was not determined in the laboratory.

Six of the eleven elements that exceeded MCLs are likely to form anions, oxy-anions, or non-ionic soluble molecules at the observed pH-Eh conditions (As, B, Mo, Sb, Se, and V). Five of the elements primarily form cations (Cd, Cr, Ni, Pb, and Tl) (Geologic Survey of Japan 2005) (Table 4.6).

Of the three elements with concentrations exceeding MCLs in early PVF and then having concentrations fall below the MCL (Cd, Cr, and Se), two (Cd and Cr) primarily form cations at field pH-Eh conditions. Se is likely to be present as an anion or oxy-anion. Five of the eight elements with concentrations that persistently exceed MCLs for at least several PVF (As,

B, Mo, Sb, and V) form anions, oxy-anions, or non-ionic soluble molecules at field pH-Eh conditions (Table 4.6). The other three elements with concentrations that persistently exceed the MCL (Ni, Pb, and Tl) primarily form cations at the observed field pH-Eh conditions.

4.3. LABORATORY TESTS

Two laboratory leaching methods were employed on specimens of fly-ash-stabilized and control materials prepared in the laboratory using materials obtained from the field sites: column leach tests (CLTs) and water leach tests (WLTs). Specimens were prepared using field conditions whenever possible. Chemical properties of the laboratory leachates were compared to those of the field lysimeter leachates to determine the effectiveness of the tests in predicting field leachate qualities. CLTs were conducted on stabilized materials from STH60, Waseca, and MnROAD, as well as the MnROAD control materials. WLTs were conducted on stabilized materials from STH60 and MnROAD as well as the MnROAD control materials.

4.3.1. Chemical Indicator Parameters

The pH of the CLT and field leachates are presented in Fig. 4.20. The pH of leachate from the fly-ash-stabilized CLTs is higher than from the same materials in the field (3 to 4 pH units higher for MnROAD,1 to 2 pH units for STH60) (Fig. 4.20). All field leachate from stabilized materials (except at the US12 site) had pH near neutral (Fig. 4.4a). The CLT leachate from the control materials also tended to be near neutral. In contrast, the pH of leachate from stabilized CLTs (from MnROAD) remained elevated relative to the field pH for over 45 pore volumes of flow, which is longer than the life-cycle flow for most of the field lysimeters.

The lower pH in the field compared to WLTs and CLTs on stabilized material may be due to unsaturated conditions in the field. Microbial respiration in the field can enhance soil pore

gas CO₂ (Zwick *et al.*, 1984). Diffusion of CO₂ from the atmosphere or microbial respiration into pore water may form weak carbonic acid and may reduce the pH. In contrast, the CLTs are saturated and therefore have no opportunity for CO₂ to reduce the pH. The pH of WLT leachate from MnROAD materials was also 3 to 4 pH units higher than field leachate. Bin-Shafique *et al.* (2006) also found similar pH in leachate from CLT and WLT on stabilized soils and sand. The WLT data is in Appendix C.

The Eh of the CLT and field leachates are presented in Fig. 4.21. Leachate from stabilized RPM at the MnROAD field site consistently had positive oxidation-reduction potential (Eh), of approximately +150 mV, indicating oxidizing conditions (Fig. 4.21). The stabilized RPM CLT leachate had lower Eh than the field, ranging generally from -5 mV to +40 mV. Leachate from control CLTs had similar Eh to the field leachates from stabilized and control materials.

The differences in leachate Eh between field and CLT concentrations are likely associated with the differences in pH between field and CLT concentrations. For MnROAD field and CLT leachates (the only site with CLT, pH, and EH results), leachate Eh and pH are linearly related (and statistically signinificant) ($R^2 = 0.80$, F-test p = 5.7 x 10^{-20}) (Fig. 4.22). Altering the CLT method used in this study to obtain pH near neutral in CLT leachate may cause the Eh of CLT leachate to more closely match the observed field Eh.

4.3.2. Column Leach Tests

4.3.2.1. Prediction of Field Leaching Concentrations

Average peak concentrations of 23 elements (calculated from the mean of the three highest concentrations) in leachate from the field lysimeters and CLTs on the same materials are compared in Fig. 4.22. The data are for the MnROAD, Waseca, and STH60 sites (the only sites with CLTs performed. Average peak concentrations from the CLTs are within one order of

magnitude of the average peak field concentration for 77% of elements (Fig. 4.23). Graphs of all field concentrations as a function of PVF are included in Appendix B and all CLT concentrations as a function of PVF are included in Appendix C.

Of the eight elements in field leachate with concentrations elevated relative to the control section and exceeding MCLs (As, B, Cd, Cr, Mo, Ni, Pb, and V), four also exceeded the MCL and were elevated in the CLT leachate relative to the controls (B, Cr, Mo, and V) (Fig. 4.24) (Tables 4.7 and 4.8). Concentrations of these four elements were among the most elevated relative to the control concentrations in both the field and lab. In addition, concentrations of B, Mo, and V may remain higher than MCL for many pore volumes of flow in both the field and CLTs. Field and laboratory concentrations of all elements for the entire monitoring period are presented in Appendices B and C.

The CLT provided measurable concentrations of all 23 elements analyzed, and was most successful at estimating the average peak field concentrations for the three elements most likely to leach at concentrations above MCL for long periods of time (B, Mo, and V) (Figs. 4.9, 4.10, and 4.13). The CLT concentrations of Bo, Mo, and V were greater (1.2, 1.1, and 3.5 times, respectively) than the average peak field concentrations.(Table 4.3).

Concentrations of As, Cd, Ni, and Pb exceeded the MCL and were elevated relative to control concentrations in the field, but not in CLTs. Concentrations of these elements were either only slightly elevated in the field but not in the CLT (As, Cd, and Pb), or were elevated in both the field and CLT (Ni) but only exceeded the MCL at US12 where pH and Eh conditions were different than the other sites and CLTs were not conducted (Fig. 4.25). Of these elements, only As had a peak field concentration greater than 20 µg/L.

Average peak field concentrations of As, Cd, and Ni may be significantly underestimated by the CLT procedure used in this study. The CLT concentrations of As, Cd, and Ni tend to be

below or near the detection limit and well below the MCL. In contrast, peak field concentrations for these elements may exceed the MCL. For example, the average peak field concentration of As was 26 times the average peak from the CLT, Cd was 15 times the peak from the CLT, and peak Ni concentration was 2.5 times greater in the field. Detection limits for Pb differed significantly for the field and CLT leachates. All field Pb concentrations were below the detection limit (above the MCL) and most CLT concentrations were below a lower detection limit (below the MCL). Because of these differences the ability of CLTs to predict field leaching of Pb can not be adequately assessed from this study.

All three elements that exceeded MCLs in the field but were not elevated relative to control materials (Sb, Se, and Tl) also exceeded the MCL in CLTs. However, Sb and Se concentrations were elevated relative to controls concentrations from the CLTs. These differences are possibly due to differences in pH and Eh between the field and CLT leachates.

4.3.2.2. Comparison of Leaching Patterns

Under saturated constant-flow conditions in the CLTs, concentrations of thirteen of the 24 elements displayed a first-flush elution pattern, with the peak concentration occurring during the first or second PVF (Ag, B, Be, Cd, Cr, Cu, Mo, Mn, Sb, Se, Sr, V, and Zn). All of these elements also had first-flush elution pattern for at least one field site. Examples of observable first-flush behavior in CLT concentrations are presented in Figure 4.26.

Concentrations of the thirteen elements with a first-flush elution pattern peaked at an average of 1.5 PVF, with the latest peak at 6 PVF for Zn. The remaining 11 elements either had very low initial CLT concentrations (As, Co, Hg, Ni, Pb, Sn, Ti, and Tl) and long-term concentrations just above or below the MDL, or had distinctly different leaching patterns (Al, Ba,

and Fe). Elements that exceeded the MCL in field leachates and did not have a first-flush pattern in the CLTs were As, Ni, Pb, and Tl.

Flow through the MnROAD CLT columns was halted after approximately 46 pore volumes of flow. The columns were left saturated with no flow for 54 days, and then restarted. Concentrations of 11 elements increased when flow was restarted (As, B, Be, Cd, Cu, Mo, Sb, Se, Sr, V, and Zn). This spike in concentrations suggests that under the constant flow conditions in the CLT equilibrium conditions do not exist between the liquid and solid phases. Following the spike, concentrations decreased to those observed just before the flow was stopped (Figs. 4.26.b, 4.26.d, and 4.26.f).

Three elements had the concentration rise back to original peak (Sb), or higher (1.5 to 2.9 times) after the columns were restarted (As and Cd), although As and Cd had very low initial CLT concentrations. Low initial concentrations with subsequent fluctuations at or above initial concentrations were observed for As in the field. For the other seven elements the initial peak concentration was significantly higher then the secondary peak concentration caused by the stoppage and restarting (1.5 to 14 times higher than the secondary peak).

4.3.3. Water Leach Tests

Peak concentrations from the field lysimeters at STH60 and MnROAD are compared with concentrations from WLTs on the same materials in Figure 4.27a. WLTs were not performed on the materials from the other sites. Four liquid-to-solid mass ratios were tested (3:1, 5:1, 10:1, and 20:1). Figure 4.27a shows that concentrations from the 3:1 WLT most closely estimated the peak field concentrations. For elements that were detectable in the 3:1 WLT, the concentrations were within one order of magnitude of the peak field concentration for 91% of tests (Fig. 4.27b). All further discussion of the WLTs will refer to the 3:1 WLT.

Of twenty elements that were detected in field leachate at the MnROAD site, eight elements (Ag, Cd, Co, Fe, Mn, Se, Sn, and Tl) were not detected in 3:1 WLTs on the MnROAD materials (Fig. 4.28). Of these elements, three (Cd, Se, and Tl) had concentrations that exceeded the MCL in field leachate from stabilized materials, but only Cd was found to be elevated relative to the control sections.

The WLT was most useful in predicting field concentrations of elements when the peak field concentration was greater than 200 μ g/L. Seven of the eight elements that were not detected in WLT leachate had peak field concentrations of 170 μ g/L or less. All elements with peak field concentrations of 500 μ g/L or greater were detected in the WLT (Fig. 4.27b).

4.3.4. Comparison of CLT and WLT Prediction Of Field Leaching

Detection limits for the WLT samples were generally higher than those for the CLT samples (Table 3.4). Figure 4.28a compares peak concentrations from the CLT and WLT concentrations to field peak concentrations, with two sets of detection limits for the two laboratory tests. When the CLT has lower detection limits than the WLT, the CLT detects all elements, and is better at predicting the field concentrations of elements that have lower (<500 µg/L) peak field concentrations. If the higher WLT detection limits are applied to the CLT data, the WLT and CLT become very similar in their ability to predict peak field concentrations of elements that exceeded MCLs in the field (Fig. 4.28b). The WLT may have been more successful at predicting elements with lower peak field values if the WLT samples were analyzed with lower detection limits similar to those for the CLT leachates (Table 3.4)

When the higher WLT detection limits are applied to both the WLT and CLT, 45% of elements detected in the field, 36% of elements that exceeded MCLs in the field (Cd, Sb, Se, and Tl), and 13% of elements that exceeded MCL and were elevated relative to the control in

the field (Cd) were not detected in the WLT leachate. When the higher WLT detection limits are applied, 25% of elements detected in the field, 27% of elements that exceeded MCLs in the field (Cd, Ni, and Pb), and 38% of elements that exceeded MCL and were elevated relative to the control in the field (Cd, Ni, and Pb) were not detected in the CLT leachate.

SECTION 5

5. CONCLUSIONS

5.1. Conclusions from Field Lysimeters

- Peak concentration of elements observed in leachate from the fly-ash-stabilized materials are, in descending order, Mo (maximum peak concentration of 18,176 μg/L); Sr, Al, Fe, B, and Mn (maximum peak concentration between 10,000 and 1,000 μg/L); Sn, Ba, V, Se, Zn, As, Cu, Tl, and Ni (maximum peak concentration between 1,000 and 100 μg/L); and Pb, Cr, Sb, Ti, Co, Cd, and Ag (maximum peak concentration between 100 and 10 μg/L). Peak concentrations of both Hg and Be were less than 1 μg/L.
- Among elements that were tested during the entire operation of each site and that were
 detected at the site, 61% of elements had the peak concentration occur during the first two
 PVF. Cd, Co, Cr, Ni, and Se are the most common elements with early peak concentrations.
- Elements that exceeded MCLs in field leachate from stabilized materials were As, B, Cd, Cr, Mo, Ni, Pb, Sb, Se, Tl, and V. Of these 11 elements, As, B, Cd, Cr, Mo, Ni, Pb, and V had concentrations of were elevated relative to concentrations from control materials at the same site.
 - B, Mo, and V concentrations in leachate from the fly-ash-stabilized materials were elevated relative to concentrations from control sections, and were above the MCL at most sites. B, Mo, and V concentrations exceeded the MCL for at least 6 PVF and 9 years at the STH60 site.
 - o Ni concentrations only exceeded the MCL, and were elevated relative to concentrations from control sections, at the US12 site. Leachate at this site had

- higher pH and more reducing conditions than the other sites. These conditions are not common, but illustrate how pH and Eh influence leaching behavior.
- Concentrations of As and Pb in field leachate remained near the MCL and periodically exceed the MCL, over many PVF. Concentrations of As and Pb were elevated only slightly relative to control concentrations.
- O At sites where Cd and Cr exceeded the MCL, the MCL was only exceeded during the first sampling event (PVF at Peak ≤ 0.25). Concentrations were below the MCL in all subsequent PVF.
- All sites except for US12 East had pH near 7 and predominantly oxidizing conditions (Eh of approximately +150 to +300 mV). US12 East had higher pH (up to 9) and reducing conditions (Eh of approximately -370 to +250 mV). The US12 East leachate was grey in color, and a strong odor. All other field leachates were generally clear to yellow and had no noticeable odor. Differences in pH and Eh between sites may influence solubility and leaching of trace elements.
- Long-term average flux discharged from the stabilized roadway layers is 1% to 3% of precipitation for stabilized subgrade and 2% to 8% of precipitation for stabilized RPM base course. Flux discharged from the stabilized roadway materials is less than average regional recharge rates (approximately 20% of precipitation). The difference between flux discharged from the stabilized materials and recharge in areas adjacent to the road will affect the fate in the subsurface of elements in the leachate, and may reduce the impact to groundwater.
- Peak volumetric fluxes from the layers occur in the spring months when heavy rains and snow melt occur, and in the late summer and early fall. Minimum fluxes occur in the winter, and in July or August. Occasionally the flux from the stabilized materials approaches 15% of

- precipitation for a period of several months, but the long-term average is never more than 7.8% of precipitation.
- There is a statistically significant, but weak correlation between peak concentration in the field leachate and the solid-phase concentration in the fly ash ($R^2 = 0.30$).

5.2. Conclusions from Laboratory Leaching Tests

- When using laboratory tests to predict field leaching concentrations, an analytical method with minimum detection limits equal to or less than the lowest MCL should be used. Without sufficiently low MDLs in the laboratory tests, elements that are not detected in the laboratory tests may be present in field leachate, and may exceed the MCL in the field. 45% of elements detected in the field, 36% of elements that exceeded MCLs in the field (Cd, Sb, Se, and Tl), and 13% of elements that exceeded MCL and were elevated relative to the control in the field (Cd) were not detected in the WLT leachate. When the higher WLT MDLs were applied to the CLT data, 25% of elements detected in the field, 27% of elements that exceeded MCLs in the field (Cd, Ni, and Pb), and 38% of elements that exceeded MCL and were elevated relative to the control in the field (Cd, Ni, and Pb) were not detected in the CLT leachate The method detection limits should be determined before testing of samples begins.
- The pH of leachate from CLT and WLT on stabilized materials (generally 10 to 11) is higher than from the same materials in the field (6 to 8). Eh of leachate from CLT and WLT on stabilized materials is lower (-5 to +40 mV) than from the same materials in the field (mostly between +150 to +300 mV), where leachate is generally oxidizing. The differences in pH and Eh between stabilized materials in the field and in a CLT may be caused by the difference in saturation (saturated flow in CLTs and unsaturated flow in the field). This may

- affect element speciation, solubility, and mobility, and therefore affect the prediction of field concentrations using the CLT and WLT methods described in this study.
- Average peak concentrations from the CLT were within one order of magnitude of the average peak field concentration in 77% of cases. Both the CLT and field leachates had concentrations that were above the MCL, elevated relative to the control, and 1.1 to 3.5 times higher than the field average peak) for the elements consistently elevated relative to the control concentrations and MCLs (B, Mo, and V), as well as for Cr (CLT average peak 8.6 times higher than the field average peak).
- As, Cd, Ni, and Pb had concentrations exceeding the MCL in the field, but not in the CLTs.
 Concentrations of these elements were either slightly elevated in the field but not in the CLT (As, Cd, and Pb), or elevated in both the field and CLT (Ni).
- Sb, Se, and TI concentrations exceeded MCLs in the field but were not elevated relative to concentrations from control materials. Concentrations of these elements also exceeded the MCL in CLTs. However, Sb and Se were elevated relative to controls in the CLT.
- First-flush leaching patterns were more commonly observed in CLTs compared to field leaching patterns, First-flush leaching patterns were observed in CLTs for 13 elements, all of which had first-flush leaching pattern in leachate from at least on field site with stabilized materials. B, Cd, Cr, Mo, Sb, Se, and V exceeded MCLs in field leachate and had first-flush leaching patterns in CLTs. As, Ni, Pb, and Tl exceeded the MCL in the field and did not have a first-flush CLT patterns.
- Stopping and restarting the CLTs caused concentrations of 11 of the elements to spike (As, B, Be, Cd, Cu, Mo, Sb, Se, Sr, V, and Zn), suggesting that local equilibrium between liquid and solid phases may not exist in CLT tests with steady saturated flow. Following the spike, concentrations decreased to those observed just before the flow was stopped.

- Of the four liquid-to-solid (L:S) ratios used in the WLTs, the 3:1 L:S ratio provided concentrations closest to field peak concentrations. Of twenty elements that were detected in field leachate at the MnROAD site, eight of these were not detected WLTs conducted with 3:1 L:S ratio on the materials. Seven of the eight elements that were not detected in WLT leachate had peak field concentrations of 170 μg/L or less. All elements with peak field concentrations of 500 μg/L or greater were detected in the WLT. If the WLT leachates were analyzed with lower detection limits, the WLT with 3:1 L:S ratio may have detected more or all of the elements detected in the field.
- When CLT and WLT concentrations are compared using the same detection limits, concentrations from both tests are similar in the ability to predict peak field concentrations within one order of magnitude.

REFERENCES

- Adriano, D C., Weber, J., Bolan, N.S., Paramasivam, S., Koo, B.J., and Sajwan, K.S. (2002) "Effects of high rates of fly ash on soil, turfgrass, and groundwater quality." *Water, Air, and Soil Pollution.* 139, 365-385.
- Bin-Shafique, S, Edil, T B., Benson, C H., and Senol, A. (2004) "Incorporating a fly-ash stabilised layer into pavement design," *Geotechnical Engineering*, 157, 239-259.
- Bin-Shafique, S, Edil, T B., Benson, C H., and Hwang, K. (2006) "Concentrations from Water Leach and Column Leach Tests on Fly Ash Stabilized Soils," *Environmental Engineering Science*. 23 (1). 53-67.
- Buhler, R L. and Cerato, A B. (2007) "Stabilization of Oklahoma Expansive Soils using Lime and Class C Fly Ash," *ASCE GeoDenver 2007: New Peaks in Geotechnics*. GSP 162. 1-10.
- Cokca, E. (2001) "Use of Class C Fly Ash for the Stabilization of an Expansive Soil," *Journal of Geotechnical and Geoenvironmental Engineering*. July, 568-573.
- Edil, T B., Benson, C H., Bin-Shafique, S, Tanyu, B F., Kim, W, and Senol, A. (2002) "Field Evaluation of Construction Alternatives for Roadways over Soft Subgrade," *Transportation Research Record* 1786, 36-48.
- Ganglof, W J, Ghodrati, M, Sims, J T, and Vasilas, B L. (1997) "Field Study: Influence of Fly Ash on Leachate Composition in an Excessively Drained Soil." *Journal of Environmental Quality*. 26. 714-23.
- Geologic Survey of Japan (2005). "Atlas of Eh-pH Diagrams-Intercomparison of thermodynamic databases." National Institute of Advanced Industrial Science and Technology, Research Center for Deep Geologic Environments. Open File Report No. 419.
- Hatipoglu, B, Edil, T B., and Benson, C H. (2008) "Evaluation of Base Prepared from Road Surface Gravel Stabilized with Fly Ash," *ASCE GeoCongress 2008: Geotechnics of Waste Management and Remediation*. 288-295.
- Hulett, L D, Weinberger, A J, Northcutt, K J, and Ferguson, M. (1980) "Chemical Species in Fly Ash from Coal-Burning Power Plants." *Science*. 210 (4476), 1356-1358.
- Jury, W A. and Horton, R. (2004). Soil Physics. Jon Wiley & Sons. Hoboken, NJ.
- Kumar, S, and Patil, C B. (2006) "Estimation of resource savings due to fly ash utilization in road construction," *Resources, Conservation and Recycling*. 48. 125-140.
- Li, L, Edil, T B., and Benson, C H., Hatipoglu, B, and Tastan, O. (2007) "Evaluation of Recycled Asphalt Paving Layer Stabilized with Fly Ash," *ASCE GeoDenver 2007: New Peaks in Geotechnics*. GSP 169. 1-10.

- Li, L, Tastan, O, Benson, C H, and Edil, T B. (2009) "Field Evaluation of Fly Ash Stabilized Subgrade in US 12 Highway," ASCE 2009 International Foundation Congress and Equipment Expo, Ground Modification, Problem Soils, and Geo Support. 385-392.
- Minnesota Department of Transportation. (2009) "MnROAD Minnesota's Cold Weather Road Research Facility." http://www.dot.state.mn.us/mnroad. Viewed on May 15, 2009
- National Oceanic and Atmospheric Administration. (2009) "NNDC Climate Data Online". http://cdo.ncdc.noaa.gov/cgi-bin/cdo/cdostnsearch.pl. Viewed on June 23, 2009
- National Research Council, Committee on Mine Placement of Coal Combustion Wastes (2006), <u>Managing Coal Combustion Residues in Mines</u>. National Academies Press. Washington, DC.
- United States Department of Energy National Energy Technology Laboratory, (2009) "Current Regulations Governing Coal Combustion By-Products". http://www.netl.doe.gov/technologies/coalpower/ewr/coal_utilization_byproducts/states/select_state.html. Website viewed July 15, 2009.
- United States Environmental Protection Agency. (2008) "Waste and Materials-Flow Benchmark Sector Report: Beneficial Use of Secondary Materials Coal Combustion Products". 530-R-08-003.
- United States Geological Survey. (2007) "Ground-Water Recharge in Humid Areas of the United States A Summary of Ground-Water Resources Program Studies, 2003-2006". USGS FS-2007-3007.
- United States National Weather Service, Forecast Office. http://www5.ncdc.noaa.gov/climatenormals/clim60/states/Clim_MN_01.pdf. Data retrieved on 2009-05-03.
- Wisconsin Department of Transportation. (2009) "Traffic count maps by county." http://www.dot.wisconsin.gov/travel/counts/maps.htm. Viewed on July 22, 2009.
- Zwick, T C., Van, V P., Tolle, D A, Arthur, M F. (1984) "Effects of Fly Ash on Microbial CO₂ Evolution from an Agricultural Soil." *Water Air & Soil Pollution*. 22 (2), 209.

FIGURES



Fig. 2.1. Location of field sites in Wisconsin and Minnesota.

STH60	US12	Scenic Edge	MnROAD	Waseca
125-mm HMA		100-mm HMA	102-mm HMA	75-mm HMA
115-mm crushed limestone base	203-mm PCC	115-mm crushed stone base	203-mm RPM with 14% Riverside 8 fly ash	150-mm RPM with 10% Riverside 8 fly ash
140-mm RPM	254-mm RPM and gravel base		<u>or</u> RPM Lysimeter	75-mm RPM Lysimeter
		300-mm subgrade with 12% Columbia fly ash by weight	subgrade	subgrade
300-mm subgrade with 10% Columbia fly ash by weight	300-mm subgrade with 12% Columbia fly ash by weight	Lysimeter subgrade	PCC = Portland cement concrete HMA = Hot Mix Asphalt RPM = Recycled Pavement Material	
Lysimeter subgrade	Lysimeter			

Fig. 2.2. Profiles of Fly-Ash Stabilized Roadway Sections Being Evaluated at the Field Sites.

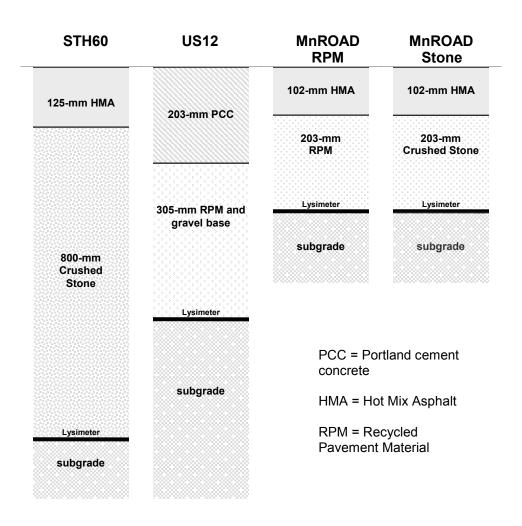


Fig. 2.3. Profiles of Control Roadway Sections Being Evaluated at the Field Sites.

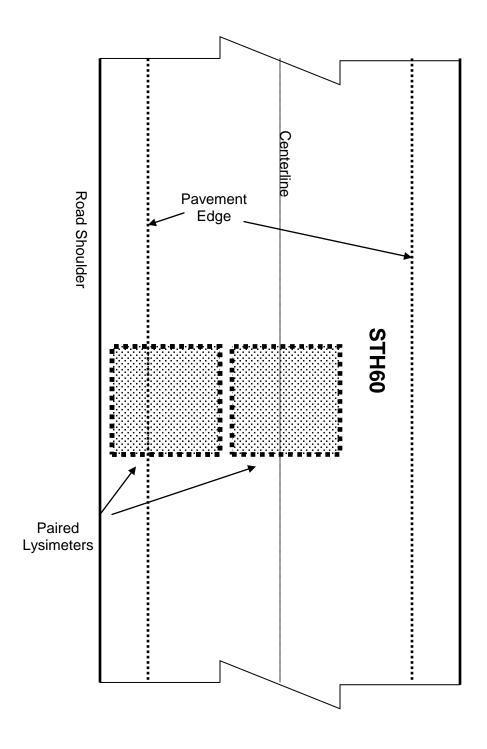


Fig. 2.4. Schematic of lysimeter pairs at STH60.

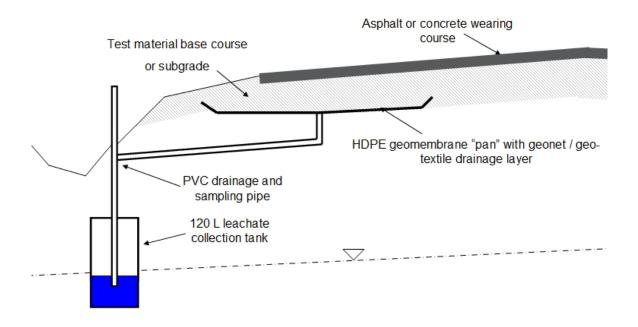


Fig. 2.5. Cross-section of typical pan lysimeter in roadway.

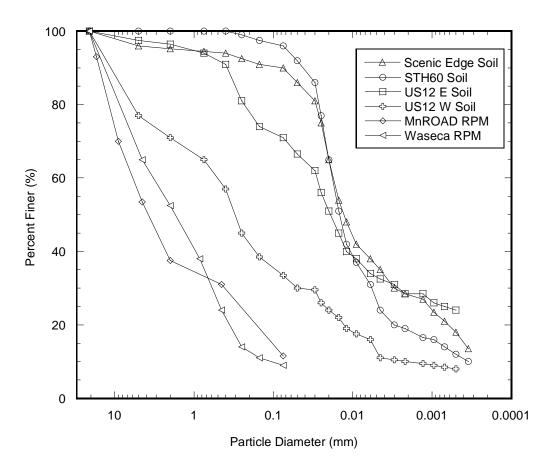


Fig. 3.1. Particle Size Distribution of Subgrade Soils and RPMs

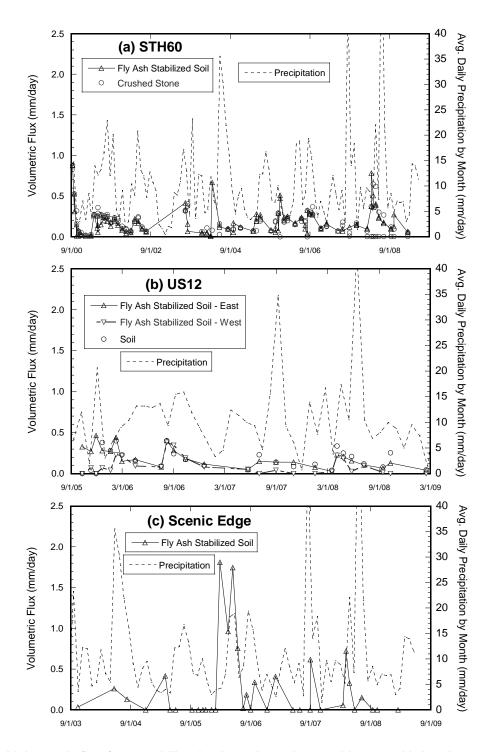


Fig. 4.1. Volumetric flux from stabilized subgrade and control layers with local average daily precipitation rates from the (a) STH60, (b) US12, and (c) Scenic Edge sites.

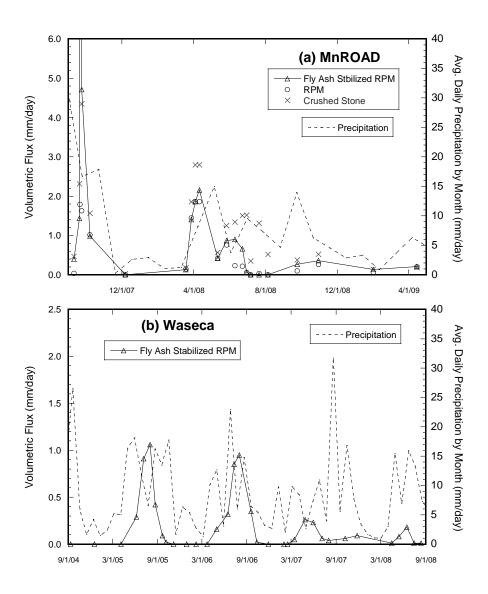


Fig. 4.2. Volumetric flux from the stabilized RPM base courses and control layers with local average daily precipitation rates from the (a) MnROAD and (b) Waseca sites.

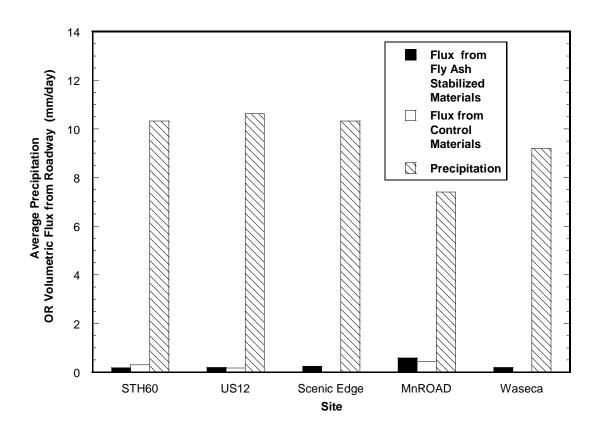


Fig. 4.3. Comparison of Long-term Volumetric Flux from the Road Layers Relative to Average Daily Precipitation.

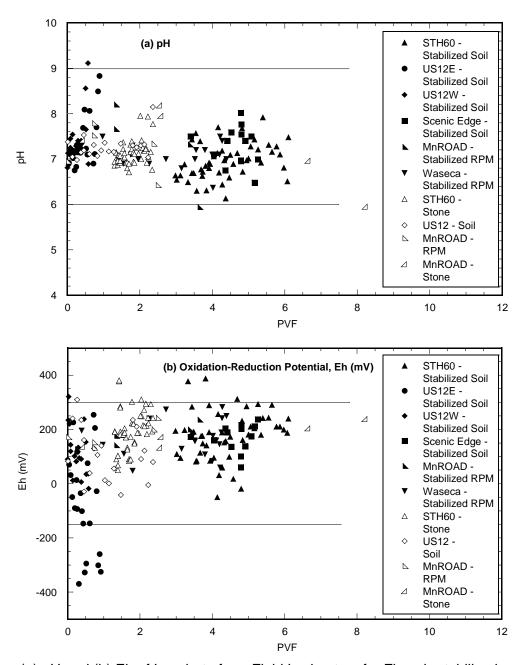


Fig. 4.4. (a) pH and (b) Eh of Leachate from Field Lysimeters for Fly-ash-stabilized and Control Materials.

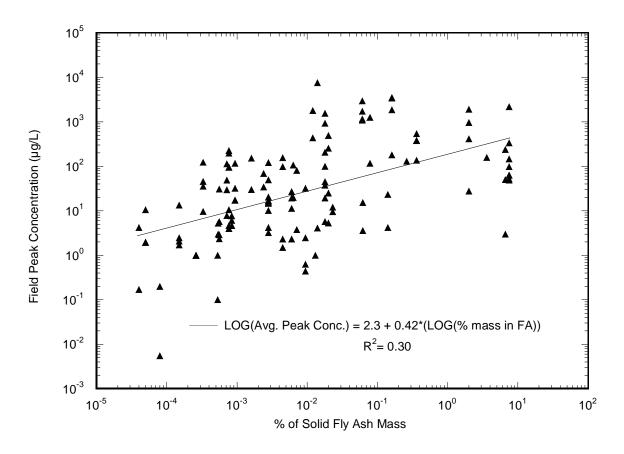


Fig. 4.5. Average Peak Concentrations from Field Relative to Percentage of Each Element in Solid Fly Ash Mass.

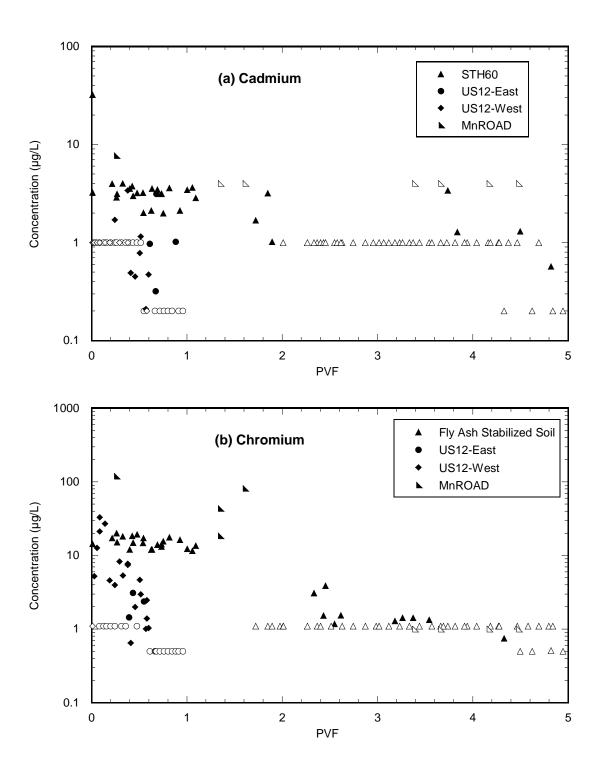


Fig. 4.6. Peak Concentrations occurring during first two PVF for (a) cadmium and (b) chromium.

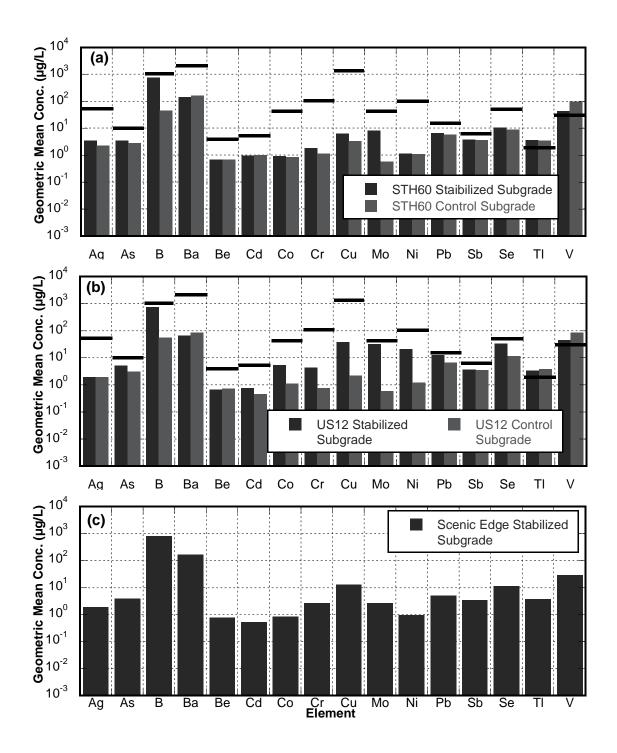


Fig. 4.7. Geometric mean concentrations over the entire study compared to MCLs (indicated by thick black bars) for the (a) STH60, (b) US12, and (c) Scenic Edge sites.

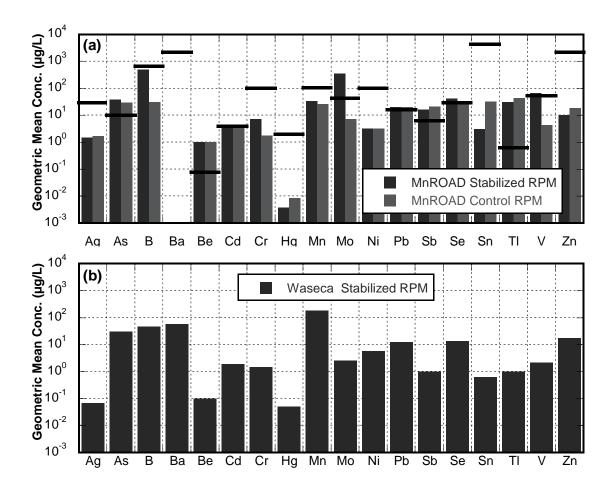


Fig. 4.8. Geometric mean concentrations over the entire study compared to MCLs (indicated by thick black bars) for the (a) MnROAD, and (b) Waseca sites.

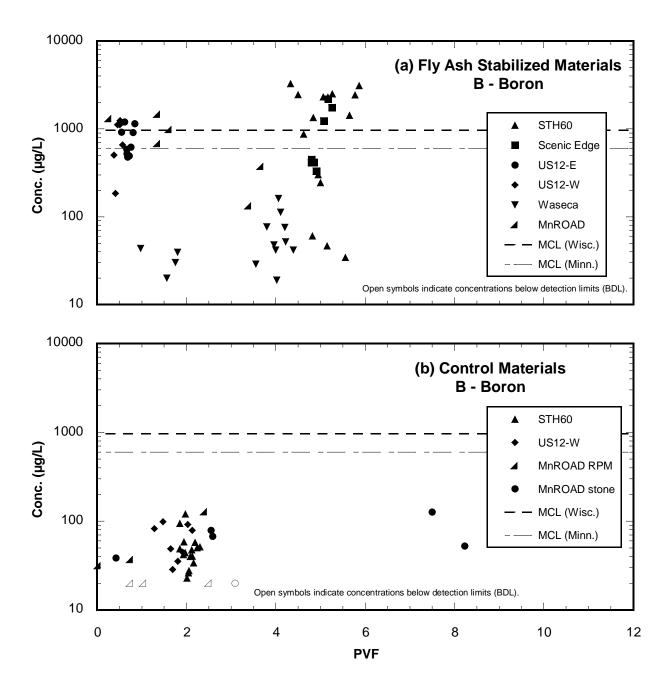


Fig. 4.9. Boron (B) concentrations in leachate from field road layers composed of (a) fly-ash-stabilized materials, and (b) control materials.

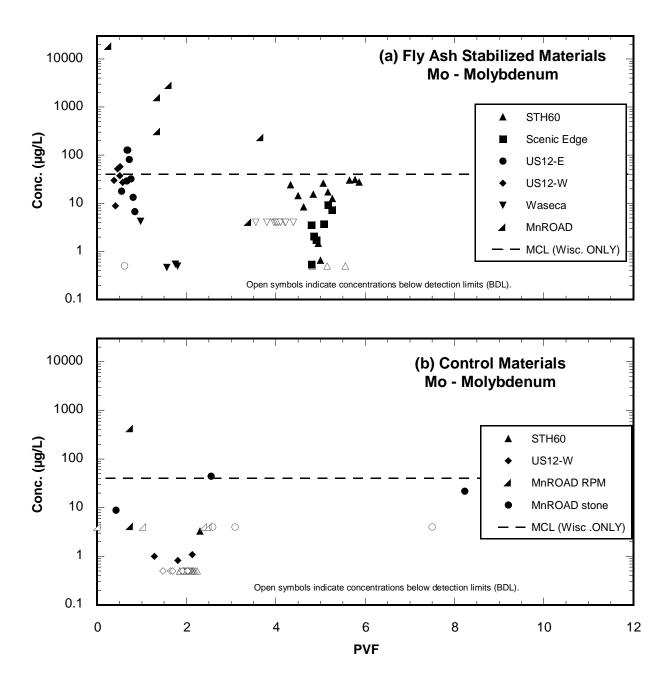


Fig. 4.10. Molybdenum (Mo) concentrations in leachate from field road layers composed of (a) fly-ash-stabilized materials, and (b) control materials.

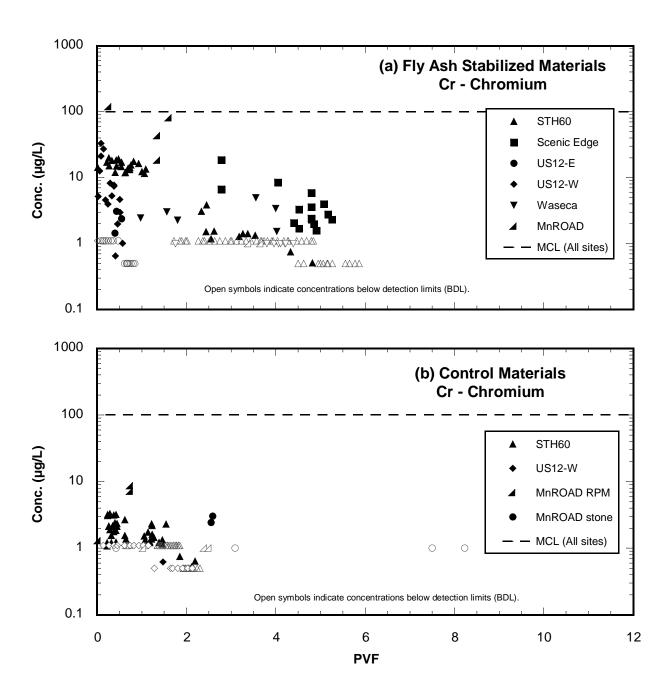


Fig. 4.11. Chromium (Cr) concentrations in leachate from field road layers composed of (a) fly-ash-stabilized materials, and (b) control materials.

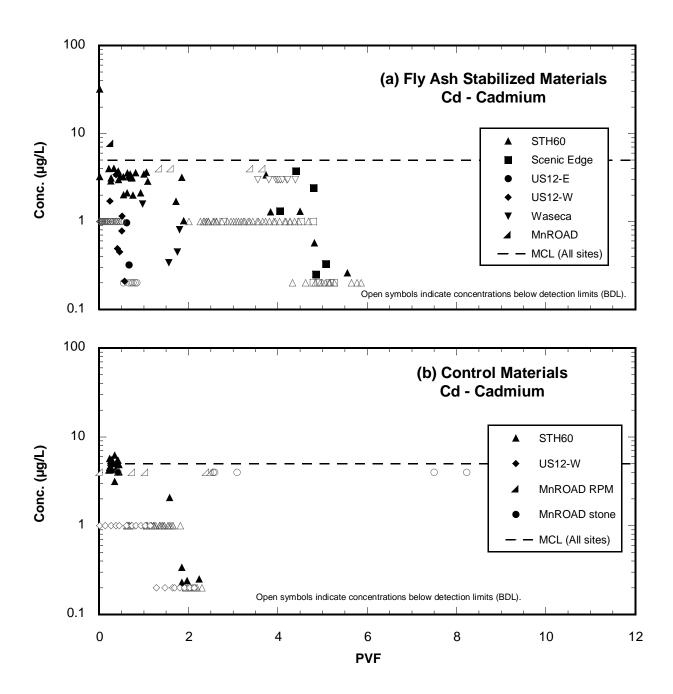


Fig. 4.12. Cadmium (Cd) concentrations in leachate from field road layers composed of (a) fly-ash-stabilized materials, and (b) control materials.

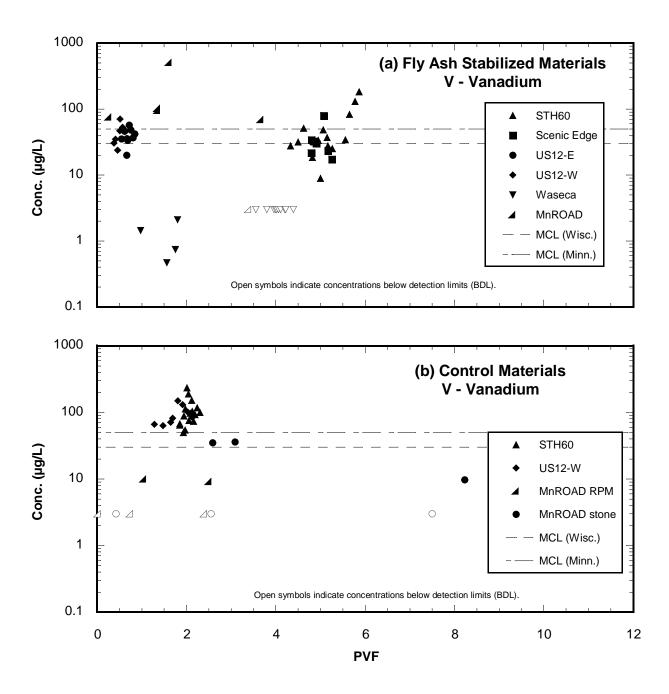


Fig. 4.13. Vanadium (V) concentrations in leachate from field road layers composed of (a) fly-ash-stabilized materials, and (b) control materials.

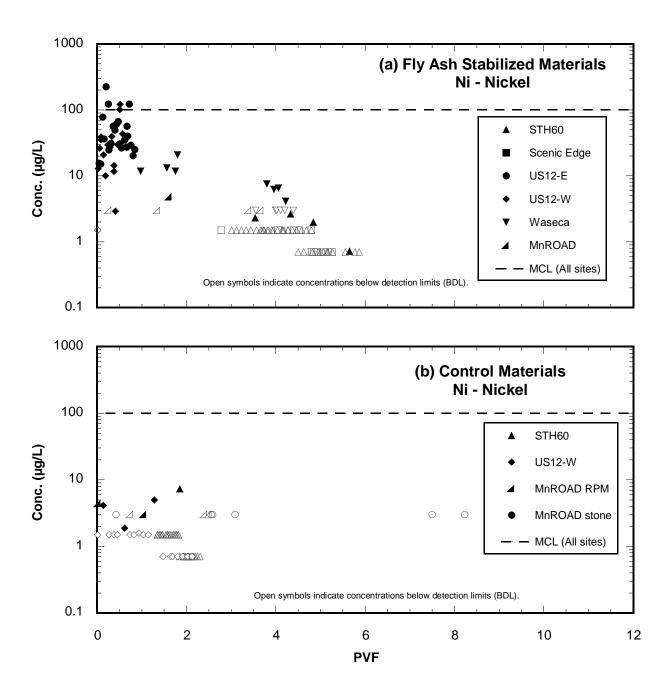


Fig. 4.14. Nickel (Ni) concentrations in leachate from field road layers composed of (a) fly-ash-stabilized materials, and (b) control materials.

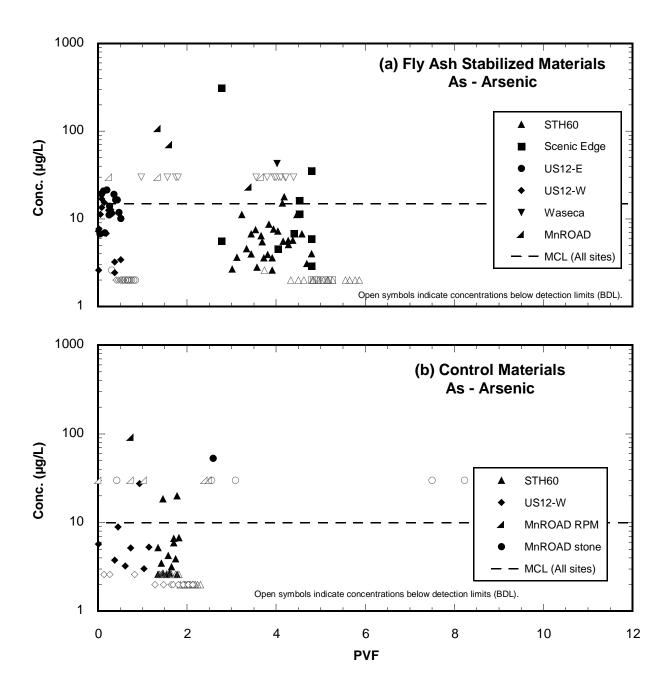


Fig. 4.15. Arsenic (As) concentrations in leachate from field road layers composed of (a) fly-ash-stabilized materials, and (b) control materials.

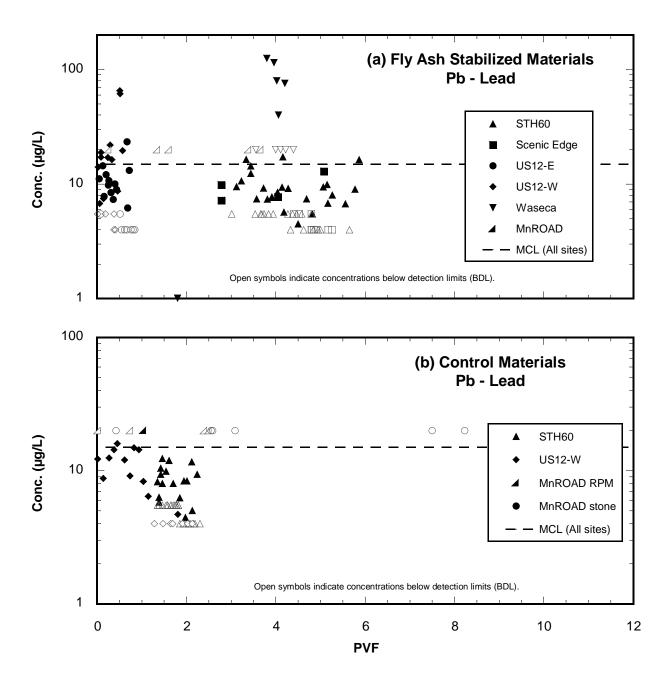


Fig. 4.16. Lead (Pb) concentrations in leachate from field road layers composed of (a) fly-ash-stabilized materials, and (b) control materials.

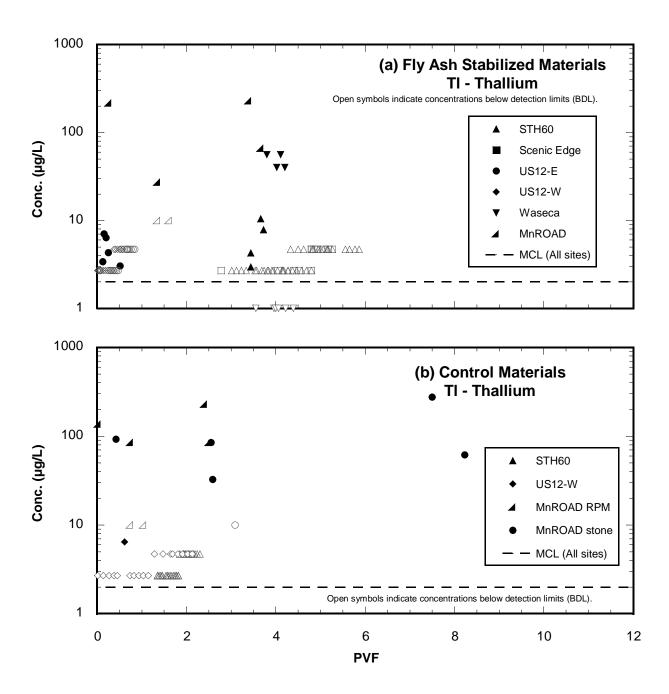


Fig. 4.17. Thallium (TI) concentrations in leachate from field road layers composed of (a) fly-ash-stabilized materials, and (b) control materials.

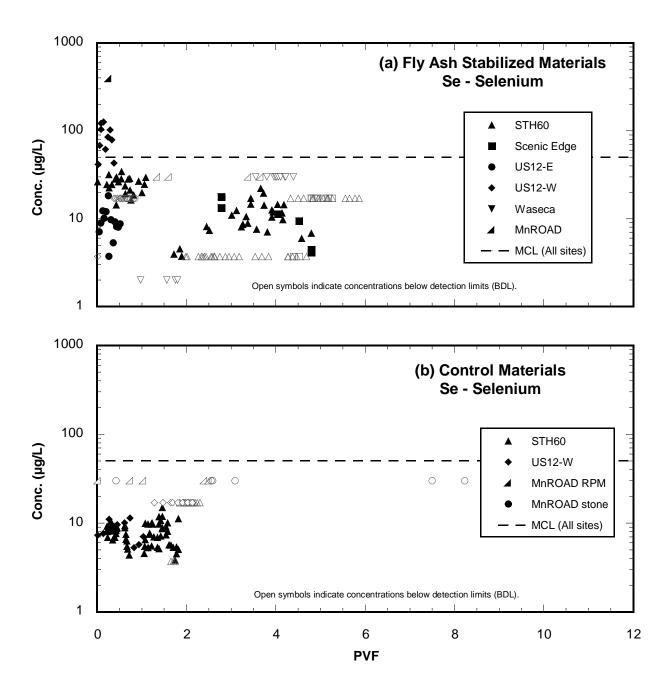


Fig. 4.18. Selenium (Se) concentrations in leachate from field road layers composed of (a) fly-ash-stabilized materials, and (b) control materials.

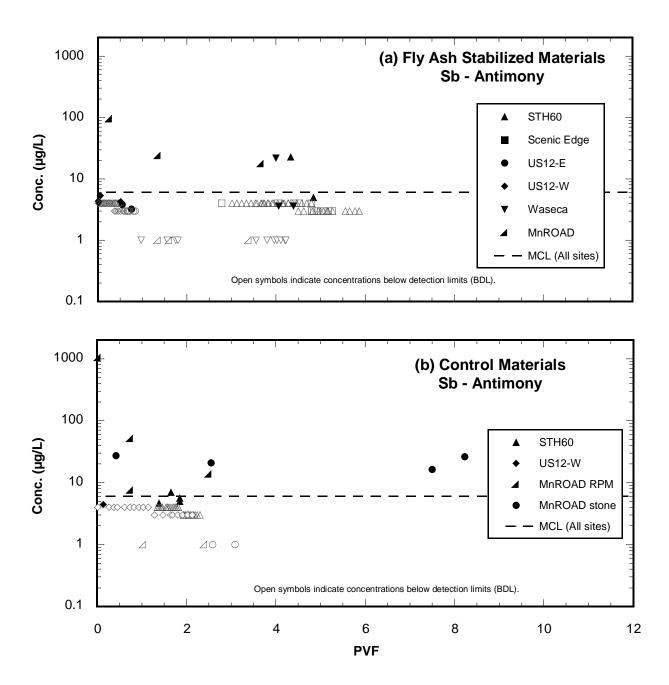


Fig. 4.19. Antimony (Sb) concentrations in leachate from field road layers composed of (a) fly-ash-stabilized materials, and (b) control materials.

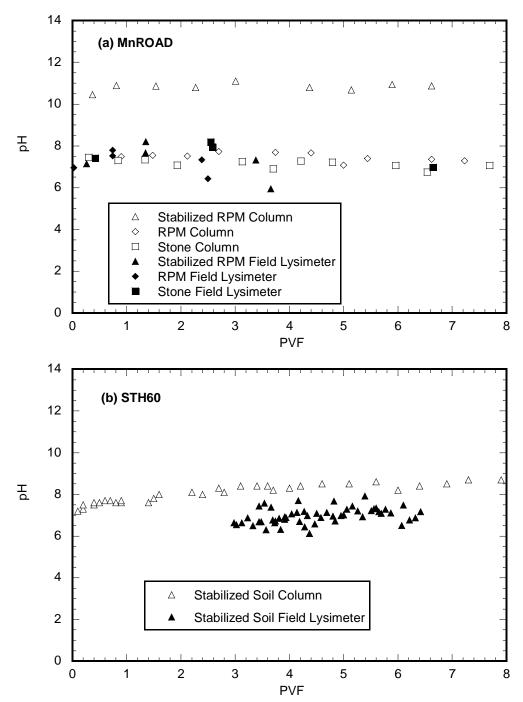


Fig. 4.20. Comparison of leachate pH from Field Lysimeters and CLTs for the (a) MnROAD and (b) STH60 sites.

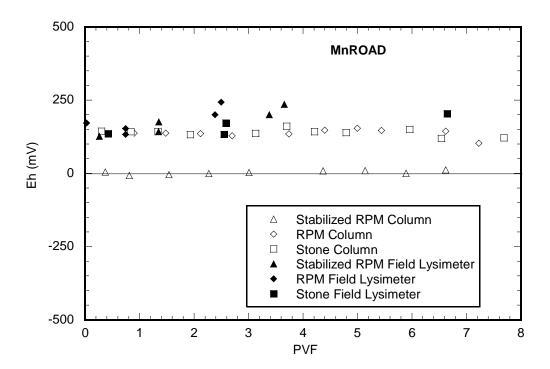


Fig. 4.21. Comparison of leachate Eh from Field Lysimeters and CLTs for the MnROAD site

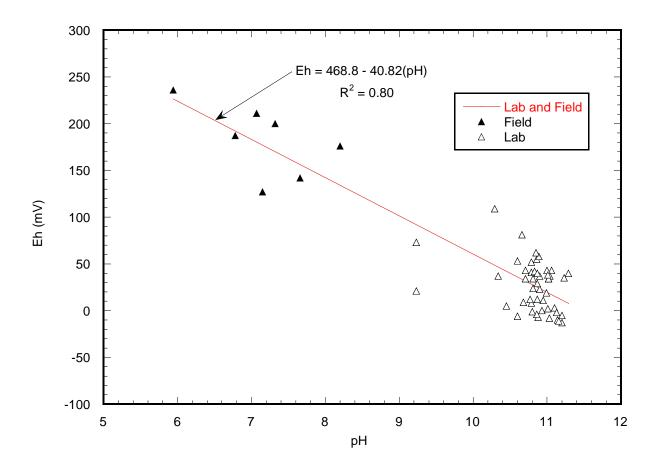


Fig. 4.22. Eh and pH relationship for MnROAD field and CLT leachate

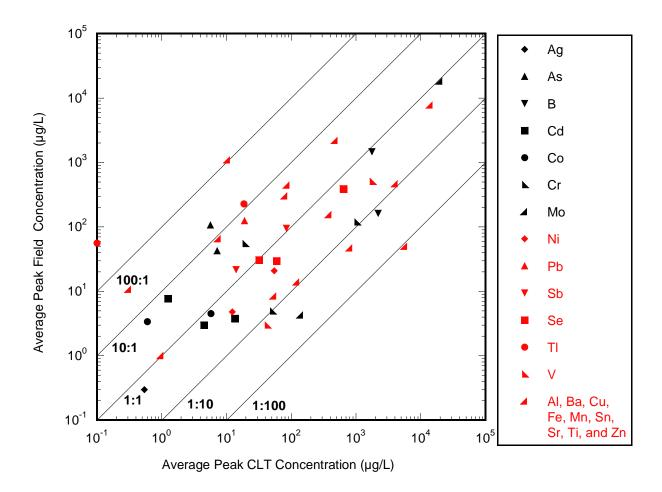


Fig. 4.23. Comparison of average peak concentrations in field lysimeters and column leach tests at STH60, MnRoad, and Waseca.

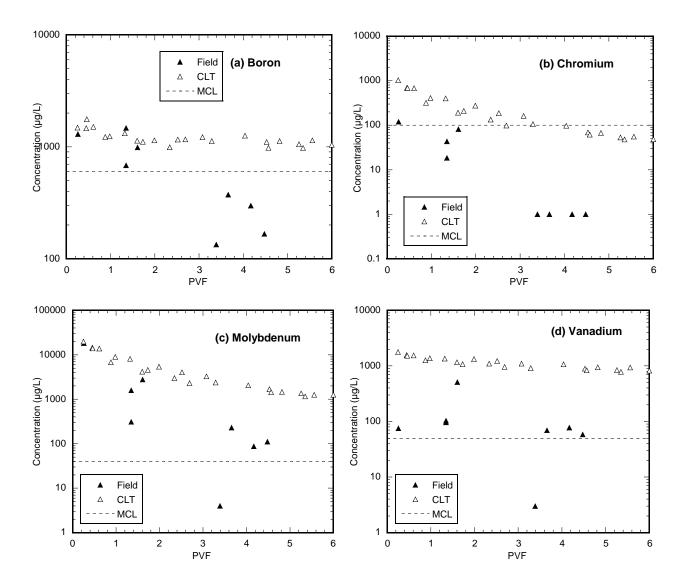


Fig. 4.24. Elements in both field and CLT Leachate that were elevated relative to the control and exceeded the MCL at the MnROAD site. Inverted triangles indicate concentrations that are BDL.

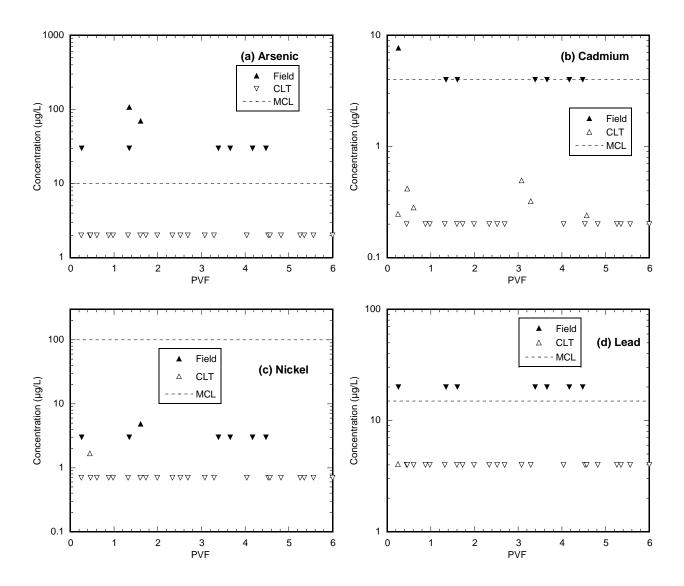


Fig. 4.25. Elements that were elevated relative to the control and exceeded the MCL in the field but not in CLT leachate at the MnROAD site. Inverted triangles indicate concentrations that are BDL.

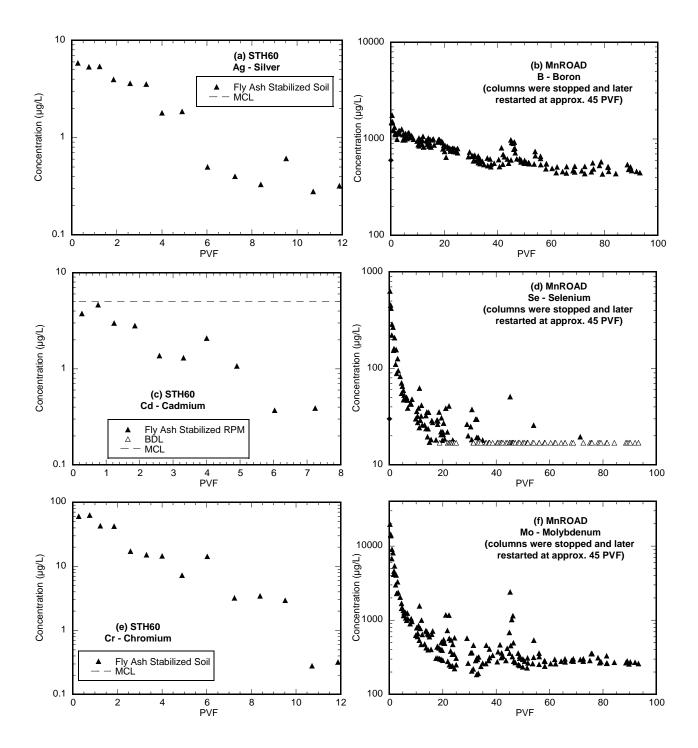


Fig. 4.26. Typical first-flush leaching patterns from CLTs for (a) Ag at STH60, (b) B at MnROAD, (c) Cd at STH60, (d) Se at MnROAD, (e) Cr at STH60, and (f) Mo at MnROAD, and increase in concentrations after MnROAD columns were left saturated with no flow (b, d, and f)

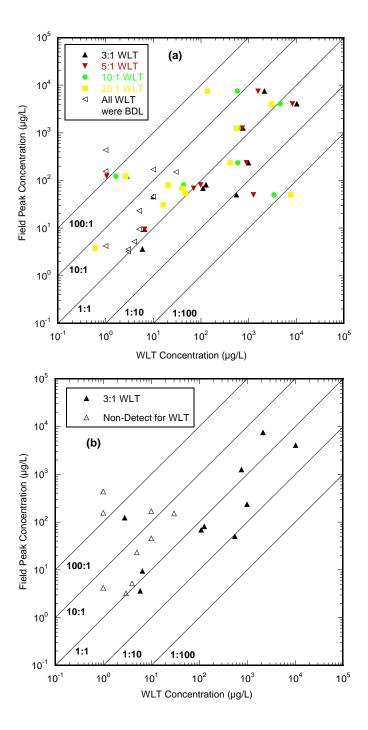


Fig. 4.27. Comparison of average peak field concentrations and WLT concentration at STH60 and MnROAD for (a) all WLT liquid:solid ratios, and (b) only the 3:1 WLT. Only elements detected in the field are shown. Open Symbols indicate WLT below detection limit.

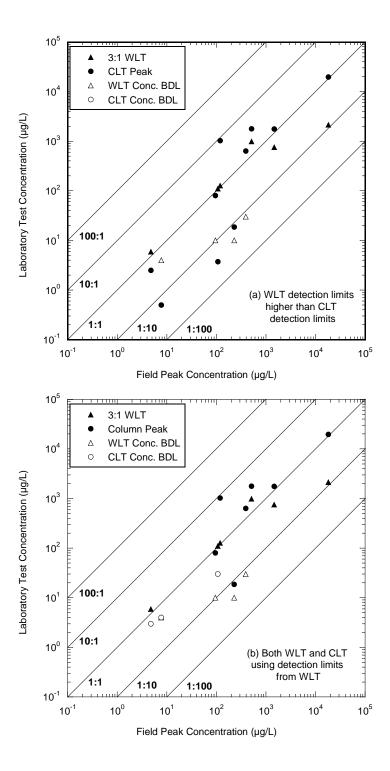


Fig. 4.28. Comparison of ability of CLT and WLT to predict peak field concentration of elements that exceeded MCLs in field leachate when (a) detection limits were lower for the CLT, and (b) when both tests use the WLT detection limits.

TABLES

Table 2.1. Properties of stabilized layers and lysimeters.

Site	STH60	US12	Scenic Edge	MnROAD	Waseca
Layer Stabilized	Subgrade	Subgrade	Subgrade	Base Course	Base Course
Material Stabilized	Fine Grained Soil	Fine Grained Soil	Fine Grained Soil	Recycled Paving Material	Recycled Paving Material
USCS and AASHTO Class.	CL, A-6	CL or SC, A-6	CL, A-7-6	GW-GM, A-1-a	GW-GM, A-1-a
Fly Ash Type	Columbia	Columbia	Columbia	Riverside 8	Riverside 7
Percent Fly Ash by Mass (%)	18	12	12	14	10
Compacted Dry Unit Weight of Stabilized Layer (kN/m³)	15.4	18.9 - 20.0	15.9	19.6	15.9
Porosity	0.41	0.23 - 0.27	0.39	0.25	0.39
Water Content at Compaction Relative to Optimum Standard Proctor (Wopt)	1% wet of w _{opt}	2% dry of W _{opt}	7% wet of w _{opt}	1% wet of w _{opt}	4% dry of Wopt
Stabilized Layer Thickness (mm)	300	300	300	203	150
Lysimeter Dimensions (m)	3.75 x 4.75	3.00 x 3.00	3.75 x 4.75	3.00 x 3.00	4.00 x 4.00

Table 3.1. Classification of fly ashes.

	Per	cent of Compos	sition	Spec	Specifications		
Parameter	Riverside 7	Riverside 8	Columbia	ASTM C 618	AASHTO M 295		
				Class C	Class C		
SiO ₂ (silicon dioxide) (%)	32	19	Not Tested				
Al₂O₃ (aluminum oxide) (%)	19	14	Not Tested				
Fe ₂ O ₃ (iron oxide) (%)	6	6	Not Tested				
$SiO_2 + Al_2O_3 + Fe_2O_3$ (%)	57	39	56	50 Min	50 Min		
CaO (calcium oxide) (%)	24	22	23				
MgO (magnesium oxide) (%)	6	5.5	Not Tested				
SO ₃ (sulfur trioxide) (%)	2	5.4	3.7	5 Max	5 Max		
CaO/SiO ₂	0.75	1.18	Not Tested				
CaO/(SiO ₂ +Al ₂ O ₃)	0.47	0.68	Not Tested				
Loss on Ignition (%)	0.9	16.4	0.7	6 Max	5 Max		
Moisture Content (%)	0.17	0.32	0.09	3 Max	3 Max		
Specific Gravity	2.71	2.65	2.7				
Fineness, amount retained on #325 sieve (%)	12.4	15.5	<34	34 Max	34 Max		
Classification	С	Off-Spec.	С				

Table 3.2. Total elemental analysis of Riverside 8 and Columbia fly ashes.

Description	Riversid	e 8 Ash	Columbia Ash			
	(mg/kg)	% of Total Mass	(mg/kg)	% of Total Mass		
Ag	0.40	0.000040	0.50	0.000050		
Al	66000	6.6	75000	7.5		
As	24	0.0024	28	0.0028		
В	780	0.078	610	0.061		
Ва	2600	0.26	3600	0.36		
Be	5.3	0.00053	2.6	0.00026		
Ca	120000	12	240000	24		
Cd	5.4	0.00054	1.5	0.00015		
Со	28	0.0028	5.6	0.00056		
Cr	71	0.0071	60	0.0060		
Cu	230	0.023	180	0.018		
Fe	36000	3.6	20000	2.0		
Hg	0.80	0.000080	Not Tested	-		
K	2600	0.26	3000	0.30		
Mg	29000	2.9	25000	2.5		
Mn	120	0.012	180	0.018		
Мо	140	0.014	7.2	0.00072		
Na	15000	1.5	8700	0.87		
Ni	620	0.062	45	0.0045		
Р	4800	0.48	3400	0.34		
Pb	63	0.0063	28	0.0028		
S	1.1	0.00011	ND	-		
Sb	3.3	0.00033	7.7	0.00077		
Se	16	0.0016	9.4	0.00094		
Sn	1400	0.14	200	0.020		
Sr	ND		1600	0.16		
Ti	130	0.013	94	0.0094		
TI	ND	-	8.4	0.00084		
V	66000	6.6	75000	7.5		
Zn	3.3	0.00033	7.7	0.00077		

Table 3.3. Column leach testing construction and testing details.

Site	MnROAD	MnROAD	MnROAD	STH60	Waseca	CR53
Material	RPM	Class 5 crushed stone	Stabilized RPM	Stabilized Soil	Stabilized RPM	Stabilized RSG
Rigid or Flexible Wall Permeameter	Rigid	Rigid	Rigid	Flexible	Flexible	Flexible
Specimen Diameter (mm)	202	202	202	102	102	102
Specimen Length (mm)	102	102	102	114	116	116
Specimen Volume (mL)	3269	3269	3269	932	948	948
Effective Confining Pressure (kPa)	0	0	0	15	15	15
Porosity	0.25	0.21	0.25	0.41	0.26	0.26
Dry Unit Weight (kN/m3)	19.4	20.5	19.6	15.4	19.1	19.3
Approx. Darcy Flux (mm/day)	16	16	16	9 for first 1.5 PVF, 2 after 1.5 PVF	2	2

Table 3.4. Minimum detection limits of chemical analytical methods used throughout the monitoring program. All MDLs are in µg/L. Hyphens indicate elements that were not tested with the method indicated.

Site		ST	H60		US	12 & Scenic E	dge	Waseca	CR53	MnR	OAD
Element	2000- 2005	2005- 2007	2007- 2009	2008- 2009	2005- 2007	2007- 2009	2008- 2009	2004- 2008	2004- 2006	2007- 2009	2008- 2009
	AA	ICP-MS	ICP-OES	OPT- CVAFS	ICP-MS	ICP-OES	OPT- CVAFS	ICP-MS	ICP-MS	ICP-OES	OPT- CVAFS
Ag	0.2	1.9	-	-	1.9		-	0.02	0.02		-
Al	-	3.0	2.5	-	3.0	2.5	-	-	-	2.5	-
As		2.6	2.0	-	2.6	2.0	-	30	30	2.0	ı
В		-	4.0	-	-	4.0	-	3.0	3.0	4.0	ı
Ва	-	1.2	0.04	-	1.2	0.04	-	0.08	0.08	0.04	-
Be	-	0.5	1.0	-	0.5	1.0	-	0.1	0.1	1.0	-
Cd	0.1	1.0	0.2	-	1.0	0.2	-	3.0	3.0	0.2	=
Со		1.0	0.6	-	1.0	0.6	-	4.0	4.0	0.6	=
Cr	2.0	1.1	0.5	-	1.1	0.5	-	1.0	1.0	0.5	-
Cu	-	2.0	0.7	-	2.0	0.7	-	1.0	1.0	0.7	=
Hg	-	-	-	0.001	-		0.001	0.02	0.02		0.001
Fe	-	1.5	3.2	-	1.5	3.2	-	-	-	3.2	=
Mn	-	0.8	0.05	-	0.8	0.05	-	0.5	0.5	0.05	=
Мо	-	-	0.5	-		0.5	-	4.0	4.0	0.5	=
Ni	-	1.5	0.7	-	1.5	0.7	-	3.0	3.0	0.7	=
Pb	-	5.5	4.0	-	5.5	4.0	-	20	20	4.0	=
Sb	-	4.0	3.0	-	4.0	3.0	-	1.0	1.0	3.0	=
Se	2.0	3.7	17	-	3.7	17	-	30	30	17	=
Sn	-	-	5.0	-	-	5.0	-	1.0	1.0	5.0	=
Sr	-	-	0.3	-	-	0.3	-	1.0	1.0	0.3	=
Ti	-	-	0.4	-	-	0.4	-			0.4	=
TI	-	2.7	4.7	-	2.7	4.7	-	1.0	1.0	4.7	=
V	-	-	0.1	-	-	0.1	-	3.0	3.0	0.1	-
Zn	-	0.8	0.1	_	0.8	0.1	-	1.0	1.0	0.1	-

Table 4.1. Magnitude of peak concentrations and the average of three highest concentrations in field leachate.

		Stabilized oil		East - zed Soil	US12 West - Stabilized Soil		Scenic Edge - Stabilized Soil		MnROAD - Stabilized RPM		Waseca - Stabilized RPM	
Element	Peak Conc. (µg/L)	Average Peak Conc. (µg/L)	Peak Conc. (µg/L)	Average Peak Conc. (µg/L)	Peak Conc. (µg/L)	Average Peak Conc. (µg/L)	Peak Conc. (µg/L)	Average Peak Conc. (µg/L)	Peak Conc. (µg/L)	Average Peak Conc. (µg/L)	Peak Conc. (µg/L)	Average Peak Conc. (µg/L)
Mo#	31.12	29.69	128.71	112.97	58.16	49.17	9.23	7.78	@ 18176	7511.14	4.28	4.09
Sr#	4687.56	3406.28	3913.35	3486.59	280.45	180.68	3450.61	1867.11	7770.00	4057.37	468.00	320.33
Al ^	164.47	98.44	418.44	334.93	4243.35	2182.92	77.85	62.67	All BDL	All BDL	NT	NT
Fe ^	712.00	413.19	1560.83	968.78	3314.73	1926.45	38.14	27.80	442.81	157.75	NT	NT
B#	3267.55	2959.54	1195.96	1085.05	1243.07	1156.21	2181.14	1731.36	1470.55	1252.82	162.00	117.33
Mn ^	1204.54	929.27	2103.38	1538.82	127.83	100.31	26.26	19.35	1094.57	438.17	2200.00	1785.23
Sn#	41.71	24.95	414.29	253.16	891.06	491.03	6.02	5.34	65.50	23.17	10.70	4.23
Ba ^	604.05	540.87	406.24	376.36	185.31	137.40	396.21	381.92	NT	NT	155.00	129.00
V #	183.03	146.77	57.17	52.13	70.56	63.46	79.74	48.72	510.00	236.48	All BDL	All BDL
Se *	34.21	31.89	18.34	17.45	126.11	116.99	17.83	17.28	392.84	150.95	All BDL	All BDL
Zn ^	285.04	198.04	110.59	95.32	378.74	225.58	154.01	94.54	301.58	123.82	47.01	35.55
As ^	17.94	14.75	21.35	20.53	16.92	15.25	311.76	121.09	107.46	69.15	42.81	34.27
Cu ^	44.14	37.72	9.91	5.71	309.61	206.58	52.75	45.01	8.44	9.47	14.00	12.00
TI ^	10.50	7.68	7.02	6.03	All BDL	All BDL	All BDL	All BDL	228.80	170.40	55.90	50.67
Ni ^	2.65	2.32	225.72	157.19	121.62	98.56	All BDL	All BDL	4.84	3.61	20.81	15.28
Pb ^	17.23	16.68	23.40	17.00	65.44	49.63	12.96	10.19	All BDL	All BDL	125.00	106.67
Cr *	20.15	19.34	3.11	2.31	32.96	27.09	18.59	11.24	119.18	81.25	4.94	3.78
Sb ^	22.75	10.58	All BDL	All BDL	5.32	4.64	All BDL	All BDL	95.20	45.73	21.80	9.67
Ti #	1.09	0.63	3.11	2.46	44.41	31.96	0.52	0.44	1.00	1.00	NT	NT
Co ^	3.54	2.90	11.57	5.70	32.43	30.62	3.09	2.34	3.44	3.22	4.53	4.18
Cd *	32.10	13.37	3.14	1.72	3.40	2.09	3.74	2.49	7.69	5.23	3.00	3.00
Ag *	11.30	10.65	All BDL	All BDL	All BDL	All BDL	All BDL	All BDL	2.80	4.23	0.30	0.17
Hg \$	NT	NT	NT	NT	NT	NT	NT	NT	0.01	0.01	0.20	0.20
Be ^	All BDL	All BDL	All BDL	All BDL	All BDL	All BDL	All BDL	All BDL	All BDL	All BDL	All BDL	All BDL

BDL - below detection limit

NT - element not tested for at site

^{* -} Element NT for at Scenic Edge for first 65 months of study

^{^ -} Element NT for at Scenic Edge for first 65 months of study, or at STH60 for first 60 months of study

^{# -} Element NT for at Scenic Edge and STH60 for first 80 months of study, or at US12 for first 18 months of study

^{\$ -} Long term monitoring of Hg only at MnROAD and Waseca sites

[@] - concentration is out of method calibration range, and is estimated from linear extrapolation

Table 4.2. Elements with peak concentrations occurring during or after the first 2 PVF.

		Site					
Element	STH60	US12	Scenic Edge	MnROAD	Waseca		
Ag	▼	ND	NT	▼	Χ		
Al	NT	▼	NT	ND	NT		
As	NT	▼	NT	▼	Х		
В	NT	NT	NT	▼	Х		
Ba	NT	▼	NT	NT	Χ		
Be	NT	ND	NT	ND	ND		
Cd	V	▼	NT	▼	ND		
Со	NT	▼	NT	▼	▼		
Cr	▼	▼	NT	▼	X		
Cu	NT	▼	NT	▼	Х		
Fe	NT	Χ	NT	X	Χ		
Hg	NT	NT	NT	NT	ND		
Mn	NT	Χ	NT	X	Χ		
Мо	NT	NT	NT	▼	▼		
Ni	NT	▼	NT	▼	▼		
Pb	NT	▼	NT	ND	Χ		
Sb	NT	▼	NT	▼	Χ		
Se	▼	▼	NT	▼	ND		
Sn	NT	NT	NT	X	Χ		
Sr	NT	NT	NT	▼	Χ		
Ti	NT	NT	NT	ND	NT		
TI	NT	▼	NT	Х	Х		
V	NT	NT	NT	▼	ND		
Zn	NT	▼	NT	Х	Χ		

^{▼ -} Peak Concentration occurred during the first 2 PVF

X - Peak Concentration occurred after the first 2 PVF

NT - Element was not tested for at the beginning of site operation

ND - All concentrations were below detection limit

Table 4.3. Comparison of field concentrations from fly ash stabilized sections and control sections to determine if element is statistically elevated in the stabilized material leachate.

	Avg. Magnitude of elevate	Avg. Magnitude of elevated concentration (μg/L)					
Element	Average Peak Concentration	Geometric Mean of Concentrations					
Sr	-12187.36	-4512.66					
Мо	-15021.91	-629.6					
Al	-4828.99	-2721.92					
V	-1473.99	-764.32					
В	-1168.34	-667.87					
Cr	-790.71	-16.48					
Ba	-325.89	-168.48					
Cu	-37.78	-0.41					
Sb	-31.39	3.57					
Ni	-3.36	0.07					
Ве	-3.24	0.05					
Ti	-0.1	0.01					
Со	0.03	0.03					
Cd	0.67	0.02					
As	2.13	0.51					
Sn	2.89	1.9					
Pb	2.88	2.07					
Zn	23.46	0.81					
Se	-4.66	29.71					
TI	25.02	10.77					
Fe	64.04	3.12					
Mn	980.51	14.42					

^{* -} more negative number indicates concentration from stabilized materials is more elevated relative to the concentrations from control materials

Table 4.4. USEPA, Minnesota, and Wisconsin maximum contaminant limits (MCLs) for groundwater and drinking water.

Element	MN MCL (µg/L)	USEPA MCL (µg/L)	WI MCL (μg/L)
Ag	-	30	50
As	10	-	10
В	600	-	960
Ва	2000	2000	2000
Be	4	0.08	4
Cd	4	5	5
Со	-	-	40
Cr	100	100	100
Cu	-	-	1300
Hg	2	-	2
Mo*	-	-	40
Ni	100	-	100
Pb	15	-	15
Sb	6	6	6
Se	30	50	50
Sn	4000	-	-
TI	0.6	2	2
V	50	-	30
Zn	-	2000	-

^{* -} Minnesota does not have a MCL for Mo, the Wisconsin MCL was used to compare Mo concentrations from Minnesota sites.

Table 4.5. Ratio of average peak concentration or geometric mean of all concentrations to MCLs in field leachate.

Average Peak Concentrations											
Fly-Ash-Stabilized Materials											
Site	As	В	Cd	Cr	Мо	Ni	Pb	Sb	Se	TI	٧
STH60	1.8	5.4	6.4	-			1.1	5.7	1.1	18	3.7
US12	1.7	2.1	-	-	1.5	1.2	4.4	1.3	4.2	7.8	1.4
Scenic Edge	31	3.6								7.8	1.6
MnROAD	11	2.5	1.5	1.2	450*	-	1.3	24	13	380	10
Waseca	4.3	-	-	-	-	-	8.3	5.5	-	93	-
			Cor	ntrol M	1aterial:	s					
Site	As	В	Cd	Cr	Мо	Ni	Pb	Sb	Se	TI	V
STH60 Stone	2		1.2	-				1.7	-	7.8	4.7
US12 Soil	2.7		-	-	-	-	1.1	1.1	-	11	3
MnROAD RPM	9.1	-	-	-	11*	-	1.3	260	-	380	-
MnROAD Stone	5.3	-	-	-	-	-	1.3	6.8	-	460	-
	Geometric Mean of Concentrations										
		Fly-	Ash-S	Stabili	zed Ma	terials	3				
Site	As	В	Cd	Cr	Мо	Ni	Pb	Sb	Se	TI	٧
STH60										1.8	1.4
US12	-		-	-		-	-	-	-	2.0	1.5
Scenic Edge										1.8	
MnROAD	3.8	-	1.1	-	8.7	-	1.3	2.7	-	52.0	1.3
Waseca	3.1	-	-	-	-	-	-	-	-	1.7	-
			Cor	ntrol M	1aterial:	s					
Site	As	В	Cd	Cr	Мо	Ni	Pb	Sb	Se	TI	V
STH60 Stone										1.7	3.2
US12 Soil	-		-	-		-	-	-	-	1.9	2.8
MnROAD RPM	2.9	-	-	-	-	-	1.3	3.6	-	73.9	-
MnROAD Stone	3.2	_	l	_	_	_	1.3	2.5	_	87.2	l <u>-</u>

 ^{□ -} Was not tested for during the early operation of the site.
 May have exceeded the MCL prior to testing began.

^{* -} Minnesota has no MCL for Mo, but the concentration exceeded the Hyphen indicates element did not exceed MCL

Table 4.6. Speciation of select trace elements under Eh-pH Conditions.

		Species							
Element	рН		Eh	(mV)					
	•	-150	0	150	+300				
	6			H ₂ As					
_	7	HAsO ₂ ^(aq)							
As	8	1		HAsO ₄ ^[2-]					
	9								
	6		H ₃ BO ₃ ^(aq)						
_	7	1							
В	8	1							
	9	1							
	6								
C4	7	1		Cd ^[2+]					
Cd	8	1	(Ju ·					
	9								
	6		Cr	OH ^[2+]					
Cr	7								
O.	8	1	Cı	r ₂ O ₃ ^(s)	ro.1				
	9				CrO ₄ ^[2-]				
	6	4							
Мо	7	4							
	8	4		0O ₄ ^[2-]					
	9	1							
	6								
Ni	7	4	1	\i ^[2+]					
	8 9	+							
	6	+		Pb ^[2+]					
	7	 	<u>'</u>	Ь					
Pb	8	†	Pł	OH ^[+]					
	9	1	1 k	0011					
	6								
01	7	1	1101 0 (30)						
Sb	8	1	$HSbO_2^{(aq)}$		SbO4 ^(s)				
	9	1							
	6			HSe	O.[·]				
Se	7	HSe ^[-]		ПЗЕ	O ₃				
36	8	1136		SeO ₃ ^[2-]					
	9								
	6	4							
TI	7	4		TI ^[+]					
••	8	4							
	9		O ^[2+]	Ī					
	6	V		J					
V	7	4							
	8 9	/O ₃ ^[-] /O ₄ ^[2-]							
	9		H	/ U ₄ ' '					

Table 4.7. Concentrations of elements elevated in the CLT stabilized leachate relative to the control leachate.

Element	Avg. Magnitude of elevated concentration (μg/L) (more negative indicates a greater difference between stabilized and control concentrations					
	Average Peak Concentration	Geometric Mean Concentration				
Ag	Not Tested in CLT	Not Tested in CLT				
Al	-4828.99	-2721.92				
As	2.13	0.51				
В	-1168.34	-667.87				
Ва	-325.89	-168.48				
Be	-3.24	0.05				
Cd	0.67	0.02				
Co	0.03	0.03				
Cr	-790.71	-16.48				
Cu	-37.78	-0.41				
Fe	64.04	3.12				
Hg	Not Tested in CLT	Not Tested in CLT				
Mn	980.51	14.42				
Мо	-15021.91	-629.6				
Ni	-3.36	0.07				
Pb	2.88	2.07				
Sb	-31.39	3.57				
Se	-4.66	29.71				
Sn	2.89	1.9				
Sr	-12187.36	-4512.66				
Ti	-0.1	0.01				
TI	25.02	10.77				
V	-1473.99	-764.32				
Zn	23.46	0.81				

Table 4.8. Comparison of field and CLT leachate concentrations exceeding MCL and concentrations relative to control materials.

All Elements	Elevated in the field	Exceeded MCL in Field	Exceeded MCL and Elevated	Exceeded MCL but the same or less than Controls (Field)	Elevated in Columns	Exceeded MCL in Columns	Exceeded MCL and Elevated in Columns	Exceeded MCL but the same or less than Controls (Columns)
Ag	Ag			,	Ag			
Al	Al				Al			
As	As	As	As					
В	В	В	В		В	В	В	
Ba	Ва				Ва			
Be								
Cd	Cd	Cd	Cd					
Co	Со							
Cr	Cr	Cr	Cr		Cr	Cr	Cr	
Cu	Cu				Cu			
Fe	Fe							
Hg								
Mn	Mn							
Мо	Мо	Мо	Мо		Мо	Мо	Мо	
Ni	Ni	Ni	Ni		Ni			
Pb	Pb	Pb	Pb					
Sb		Sb		Sb	Sb	Sb	Sb	
Se		Se		Se	Se	Se	Se	
Sn	Sn							
Sr	Sr				Sr			
Ti	Ti				Ti			
TI		TI		TI		TI		TI
V	V	V	V		V	V	V	
Zn	Zn							

Note; Bold indicates elements that were both elevated and exceeding the MCL

APPENDIX A - PHOTOGRAPHS

A-1. WASECA CONSTRUCTION PHOTOGRAPHS



Fig. A1-1. RPM before placement of fly ash.



Fig. A1-2. Lay-down truck placing fly ash on RPM.



Fig. A1-3. Water truck and road-reclaimer blending fly ash, water, and RPM.



Fig. A1-4. Surface of fly ash and RPM after compaction.



Fig. A1-5. Mid-section of road-reclaimer showing tines used to blend fly ash, water, and RPM.



Fig. A1-6. Measuring water content and unit weight of stabilized RPM after compaction.



Fig. A1-7. Installing geomembrane for lysimeter.



Fig. A1-8. Installing collection tank for lysimeter.

A-2. MnROAD CONSTRUCTION, SAMPLING, AND LABORATORY PHOTOGRAPHS



Fig. A2-1. Preparing indentation in sub-base for lysimeter geomembrane.



Fig. A2-2. Preparing drainage pipe from lysimeter to collection tank.



Fig. A2-3. Installing geomembrane for lysimeter.



Fig. A2-4. Welding geomembrane to lysimeter drainage pipe assembly.



Fig. A2-5. Preparing hole for leachate collection tank and trench for drainage pipe.



Fig. A2-6. Assembling leachate collection tank.



Fig. A2-7. Installing leachate collection tank.



Fig. A2-8. Installing leachate collection tank.



Fig. A2-9. Collecting lysimeter leachate using submersible pump.



Fig. A2-10. Column leach test on MnROAD materials.



Fig. A2-11. Water leach test rotator.



Fig. A2-12. MnROAD water leach test samples immediately after rotation.

APPENDIX B – LYSIMETER LEACHATE CHEMICAL CONCENTRATIONS

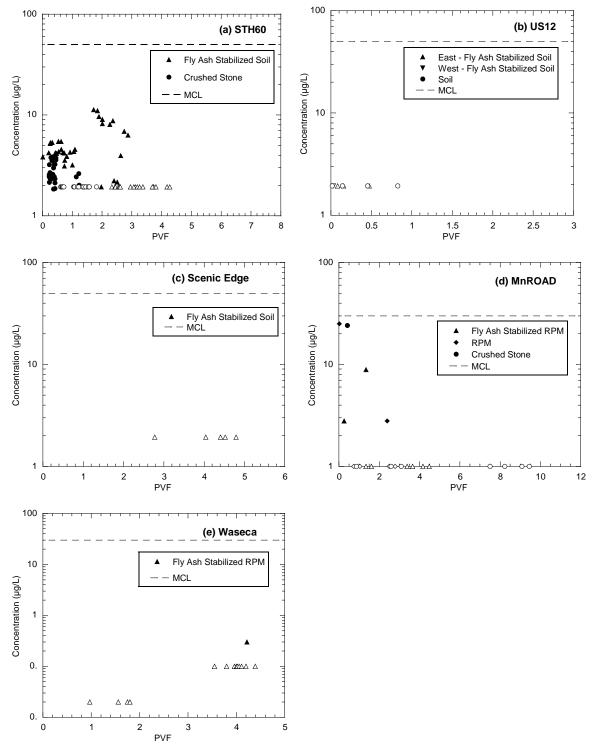


Fig. B-1. Silver (Ag) concentrations in leachate from field lysimeters.

Concentrations below minimum detection limits are plotted at the limit, and represented with an open symbol.

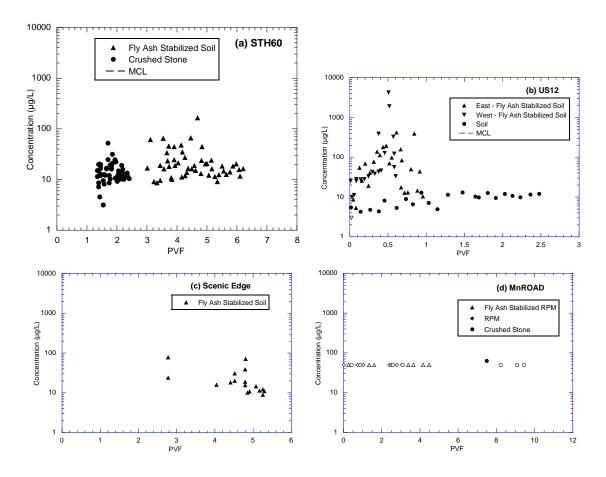


Fig. B-2. Aluminum (AI) concentrations in leachate from field lysimeters. Concentrations below minimum detection limits are plotted at the limit, and represented with an open symbol.

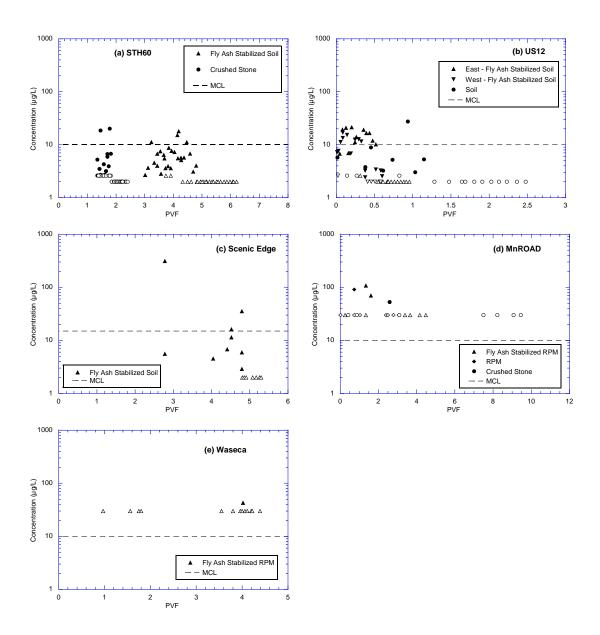


Fig. B-3. Arsenic (As) concentrations in leachate from field lysimeters. Concentrations below minimum detection limits are plotted at the limit, and represented with an open symbol.

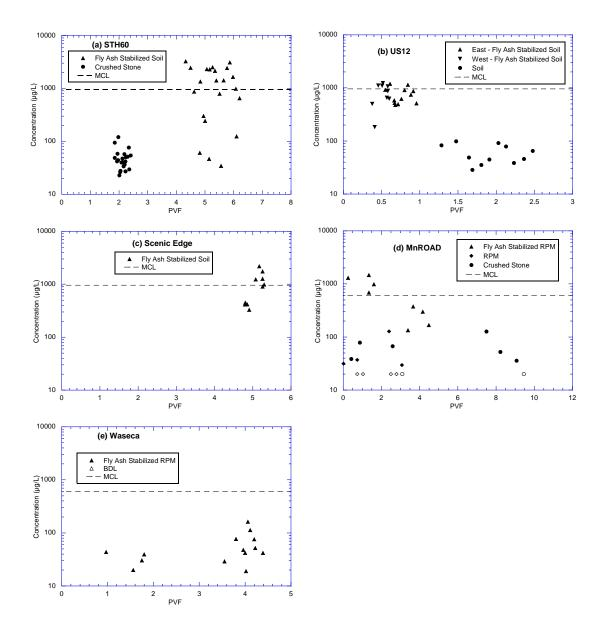


Fig. B-4. Boron (B) concentrations in leachate from field lysimeters. Concentrations below minimum detection limits are plotted at the limit, and represented with an open symbol.

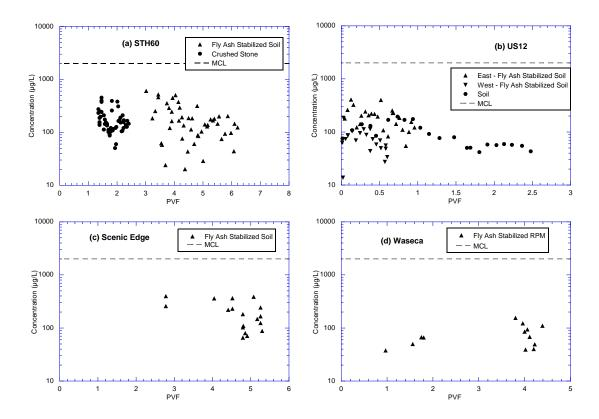


Fig. B-5. Barium (Ba) concentrations in leachate from field lysimeters. Concentrations below minimum detection limits are plotted at the limit, and represented with an open symbol.

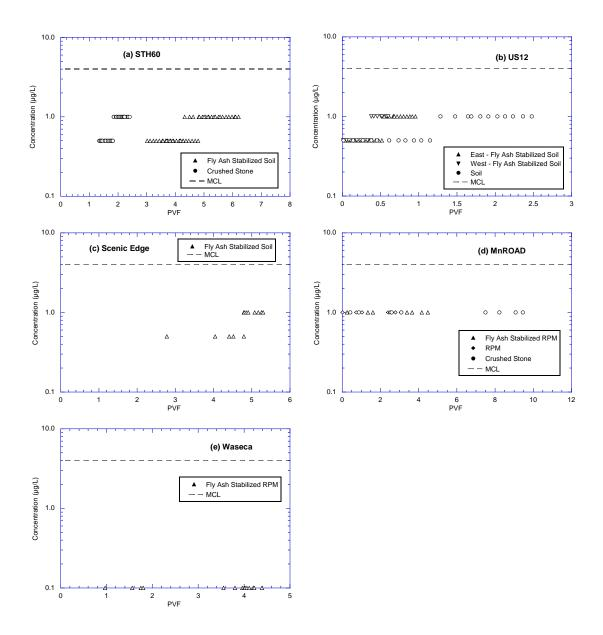


Fig. B-6. Beryllium (Be) concentrations in leachate from field lysimeters. Concentrations below minimum detection limits are plotted at the limit, and represented with an open symbol.

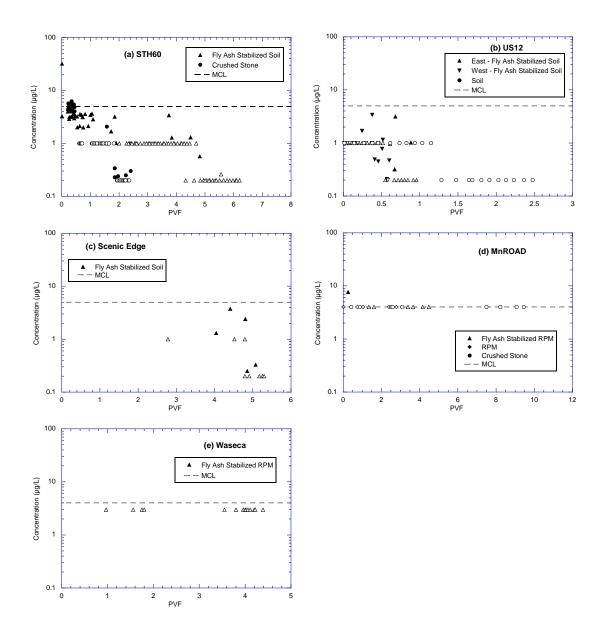


Fig. B-7. Cadmium (Cd) concentrations in leachate from field lysimeters. Concentrations below minimum detection limits are plotted at the limit, and represented with an open symbol.

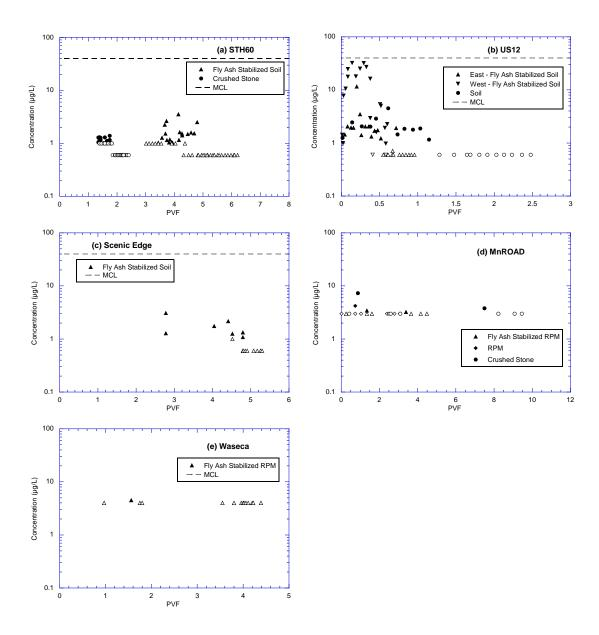


Fig. B-8. Cobalt (Co) concentrations in leachate from field lysimeters.

Concentrations below minimum detection limits are plotted at the limit, and represented with an open symbol.

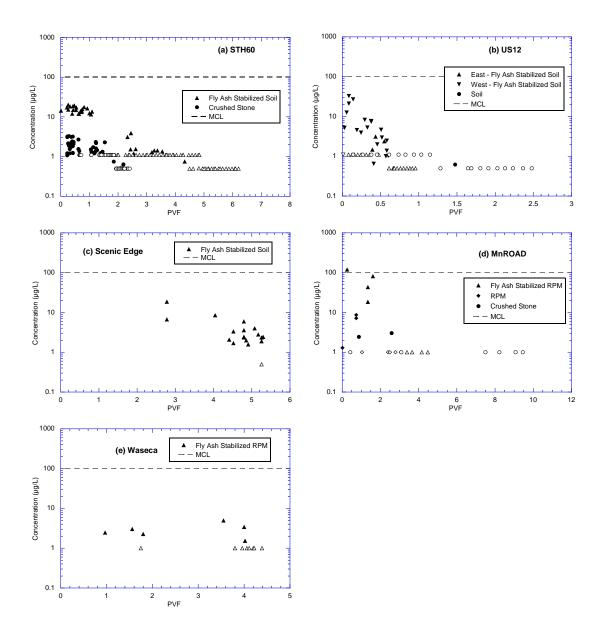


Fig. B-9. Chromium (Cr) concentrations in leachate from field lysimeters. Concentrations below minimum detection limits are plotted at the limit, and represented with an open symbol.

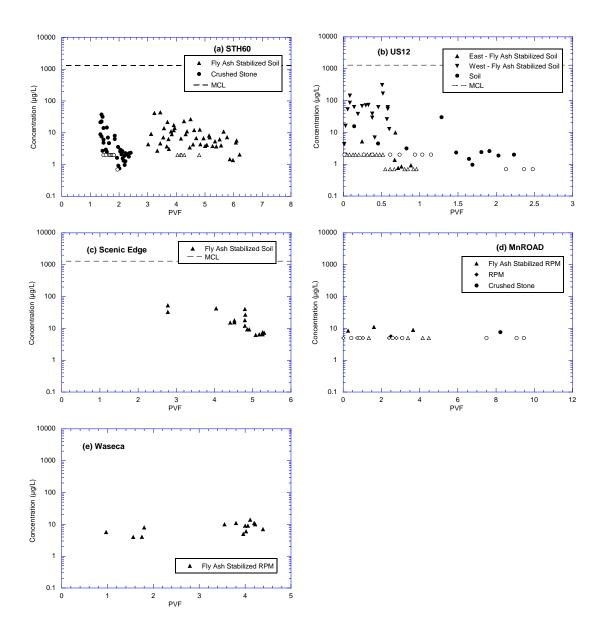


Fig. B-10. Copper (Cu) concentrations in leachate from field lysimeters.

Concentrations below minimum detection limits are plotted at the limit, and represented with an open symbol.

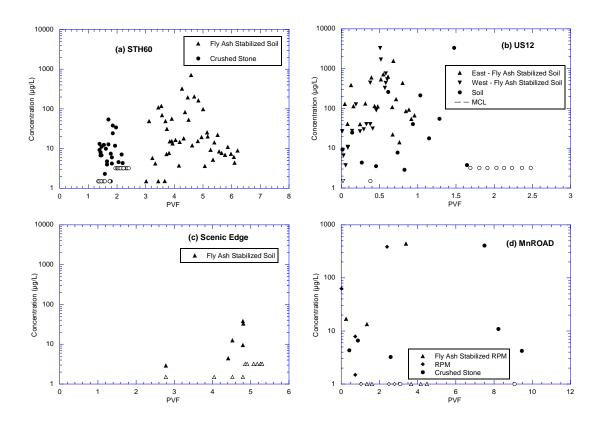


Fig. B-11. Iron (Fe) concentrations in leachate from field lysimeters. Concentrations below minimum detection limits are plotted at the limit, and represented with an open symbol.

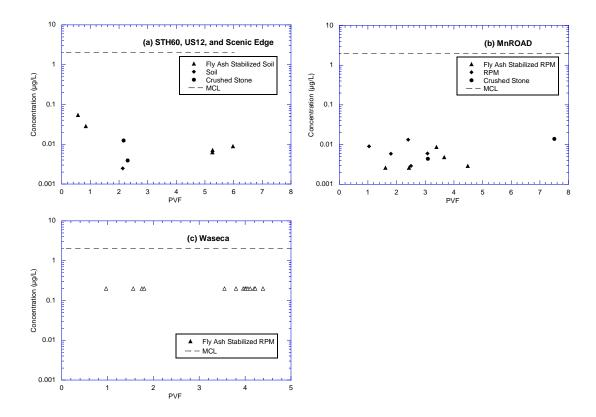


Fig. B-12. Mercury (Hg) concentrations in leachate from field lysimeters. Concentrations below minimum detection limits are plotted at the limit, and represented with an open symbol.

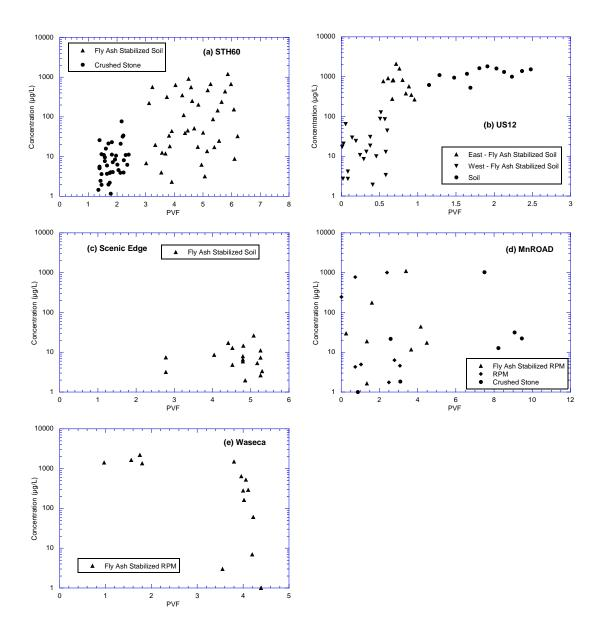


Fig. B-13. Manganese (Mn) concentrations in leachate from field lysimeters. Concentrations below minimum detection limits are plotted at the limit, and represented with an open symbol.

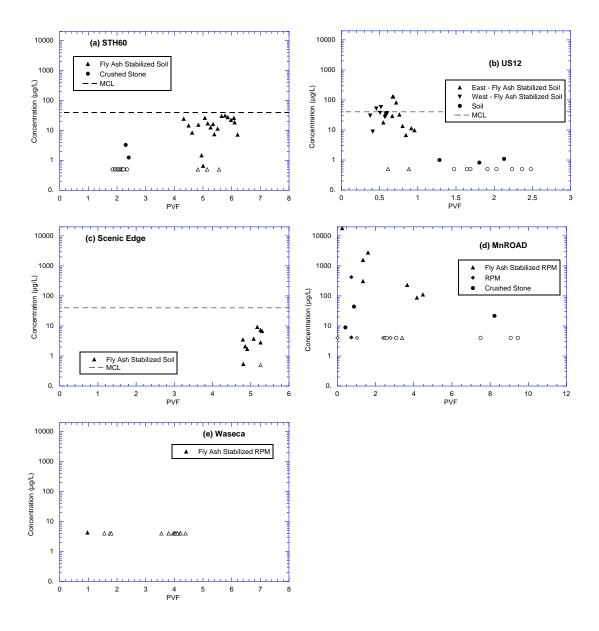


Fig. B-14. Molybdenum (Mo) concentrations in leachate from field lysimeters. Concentrations below minimum detection limits are plotted at the limit, and represented with an open symbol.

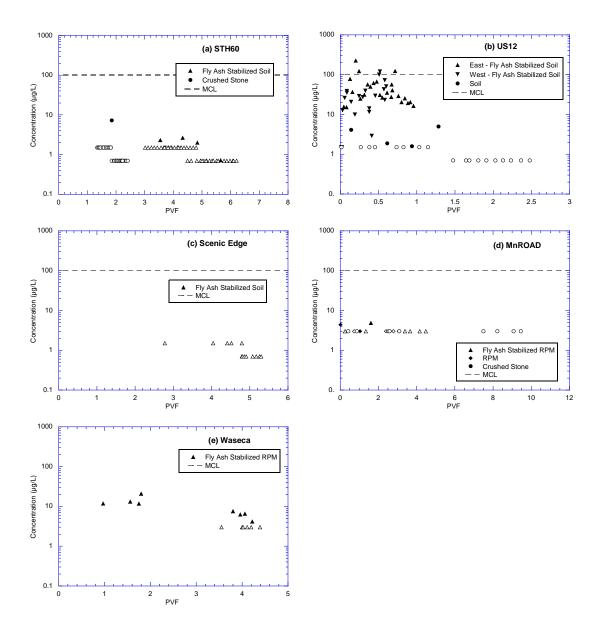


Fig. B-15. Nickel (Ni) concentrations in leachate from field lysimeters. Concentrations below minimum detection limits are plotted at the limit, and represented with an open symbol.

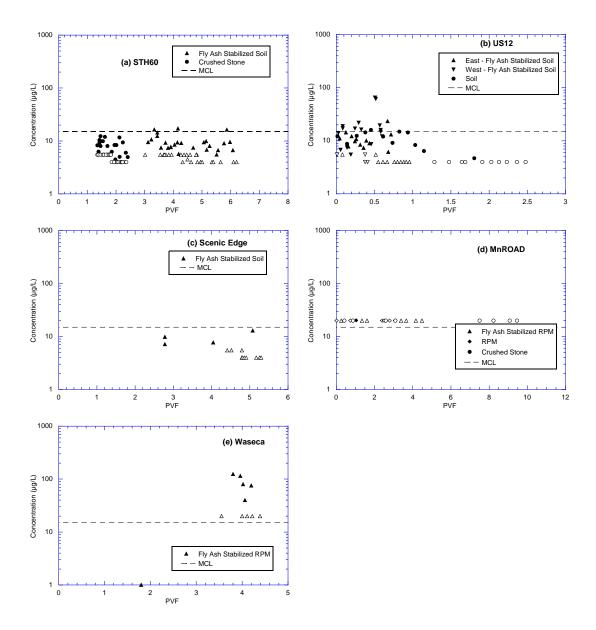


Fig. B-16. Lead (Pb) concentrations in leachate from field lysimeters.

Concentrations below minimum detection limits are plotted at the limit, and represented with an open symbol.

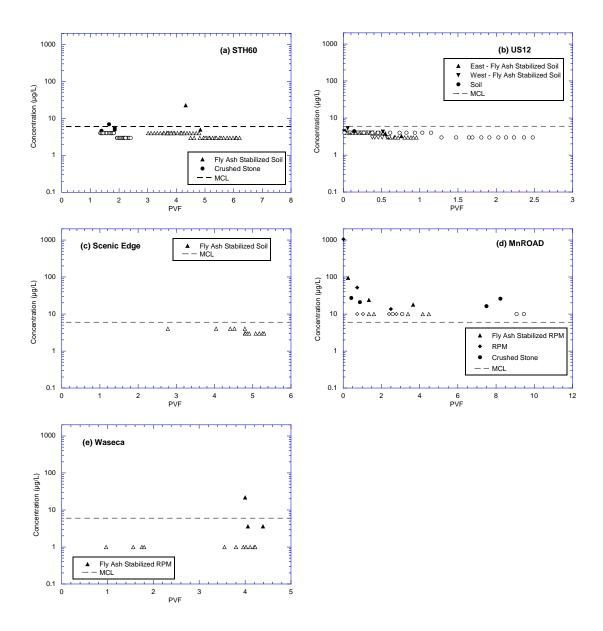


Fig. B-17. Antimony (Sb) concentrations in leachate from field lysimeters. Concentrations below minimum detection limits are plotted at the limit, and represented with an open symbol.

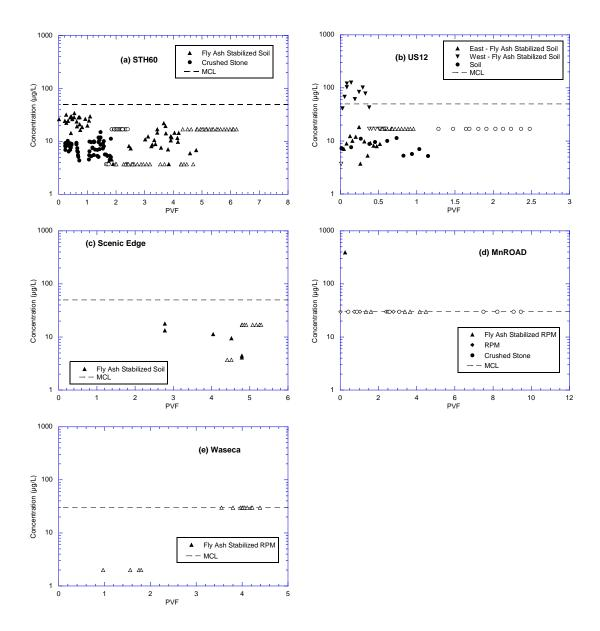


Fig. B-18. Selenium (Se) concentrations in leachate from field lysimeters. Concentrations below minimum detection limits are plotted at the limit, and represented with an open symbol.

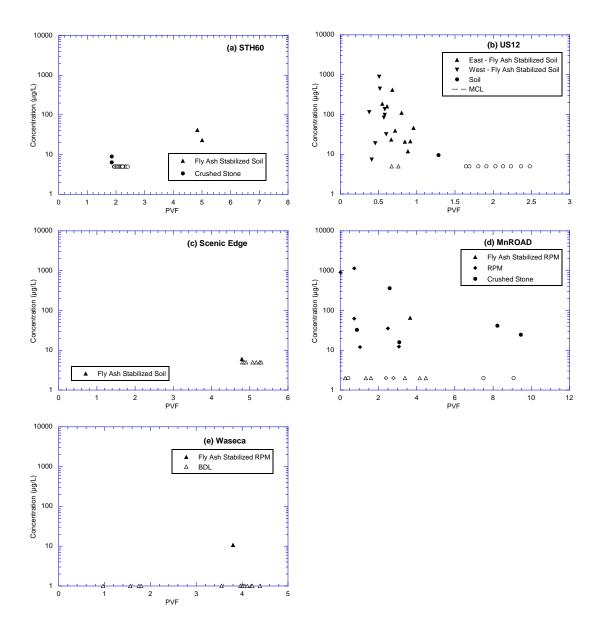


Fig. B-19. Tin (Sn) concentrations in leachate from field lysimeters. Concentrations below minimum detection limits are plotted at the limit, and represented with an open symbol.

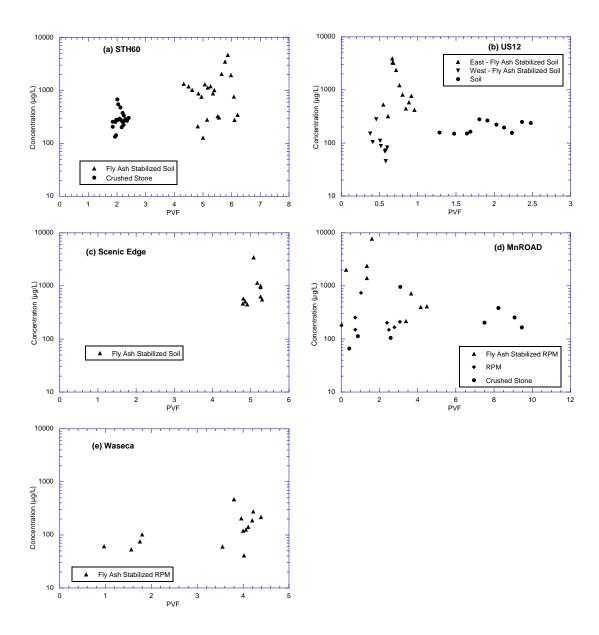


Fig. B-20. Strontium (Sr) concentrations in leachate from field lysimeters. Concentrations below minimum detection limits are plotted at the limit, and represented with an open symbol.

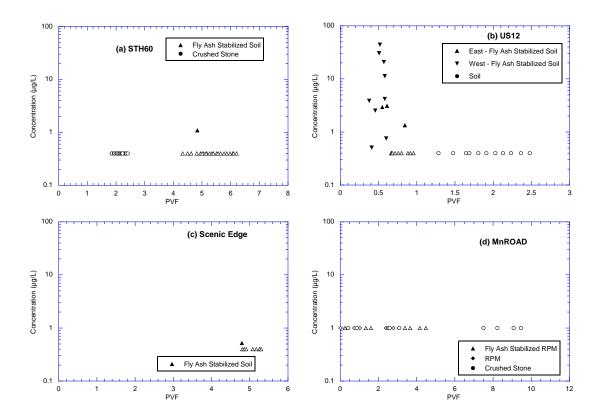


Fig. B-21. Titanium (Ti) concentrations in leachate from field lysimeters.

Concentrations below minimum detection limits are plotted at the limit, and represented with an open symbol.

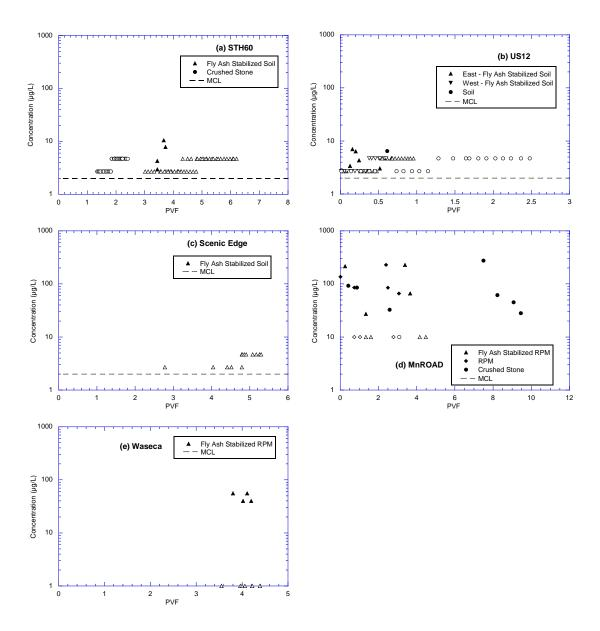


Fig. B-22. Thallium (TI) concentrations in leachate from field lysimeters.

Concentrations below minimum detection limits are plotted at the limit, and represented with an open symbol.

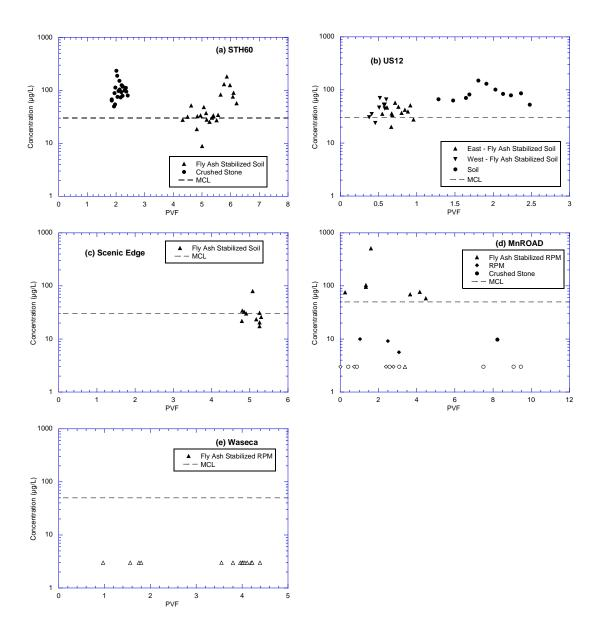


Fig. B-23. Vanadium (V) concentrations in leachate from field lysimeters. Concentrations below minimum detection limits are plotted at the limit, and represented with an open symbol.

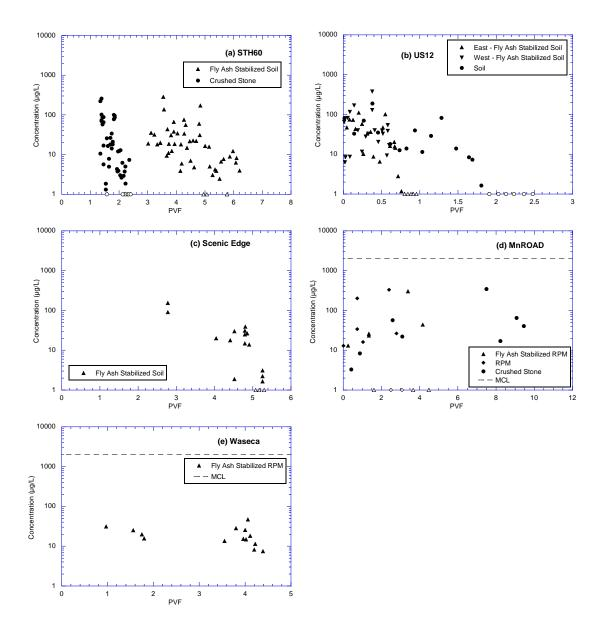


Fig. B-24. Zinc (Zn) concentrations in leachate from field lysimeters. Concentrations below minimum detection limits are plotted at the limit, and represented with an open symbol.

APPENDIX C - LABORATORY CHEMICAL CONCENTRATIONS

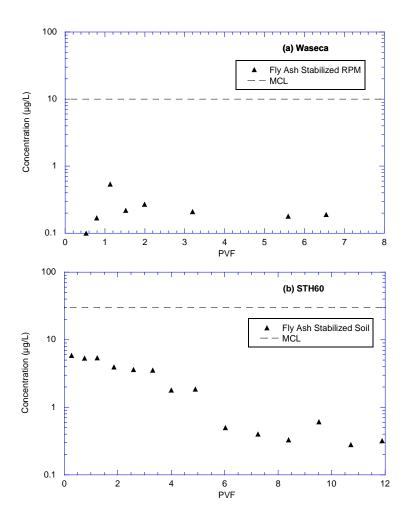


Fig. C-1. Silver (Ag) concentrations in leachate from column leach tests (CLTs). Concentrations below minimum detection limits are plotted at the limit, and represented with an open symbol.

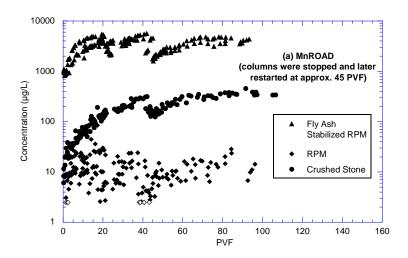


Fig. C-2. Aluminum (Al) concentrations in leachate from column leach tests (CLTs). Concentrations below minimum detection limits are plotted at the limit, and represented with an open symbol.

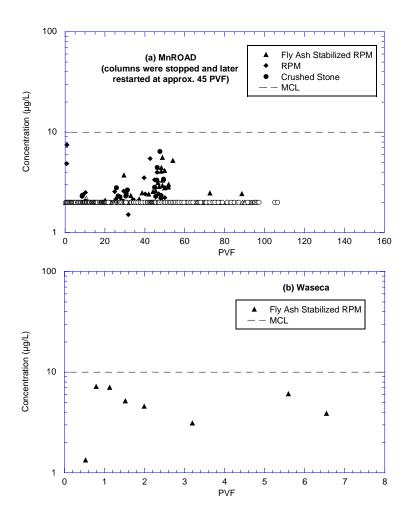


Fig. C-3. Arsenic (As) concentrations in leachate from column leach tests (CLTs). Concentrations below minimum detection limits are plotted at the limit, and represented with an open symbol.

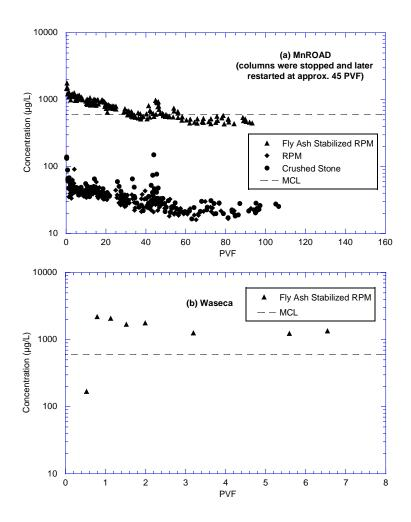


Fig. C-4. Boron (B) concentrations in leachate from column leach tests (CLTs). Concentrations below minimum detection limits are plotted at the limit, and represented with an open symbol.

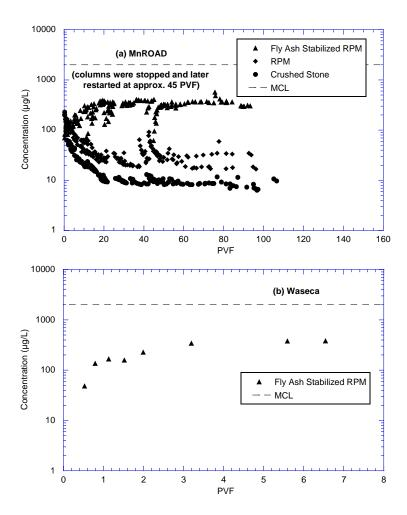


Fig. C-5. Barium (Ba) concentrations in leachate from column leach tests (CLTs). Concentrations below minimum detection limits are plotted at the limit, and represented with an open symbol.

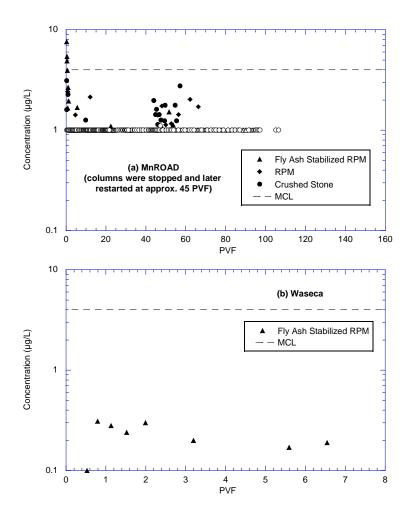


Fig. C-6. Beryllium (Be) concentrations in leachate from column leach tests (CLTs). Concentrations below minimum detection limits are plotted at the limit, and represented with an open symbol.

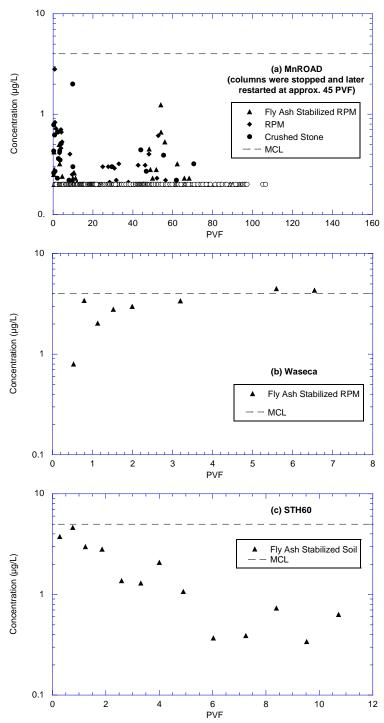


Fig. C-7. Cadmium (Cd) concentrations in leachate from column leach tests (CLTs). Concentrations below minimum detection limits are plotted at the limit, and represented with an open symbol.

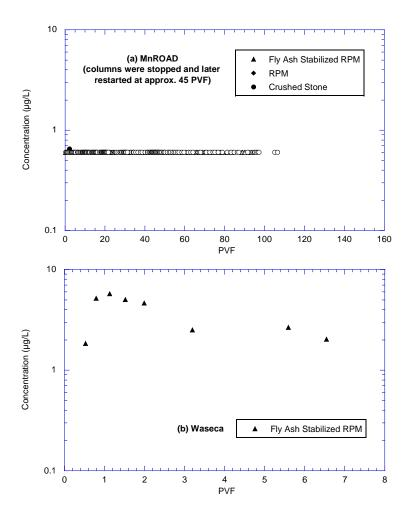


Fig. C-8. Cobalt (Co) concentrations in leachate from column leach tests (CLTs). Concentrations below minimum detection limits are plotted at the limit, and represented with an open symbol.

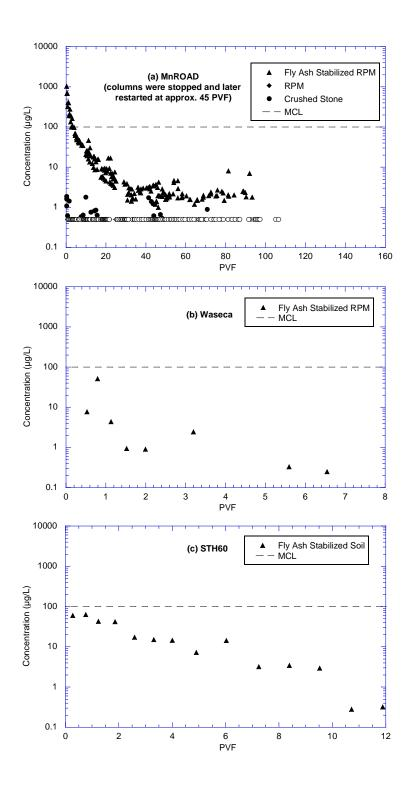


Fig. C-9. Chromium (Cr) concentrations in leachate from column leach tests (CLTs). Concentrations below minimum detection limits are plotted at the limit, and represented with an open symbol.

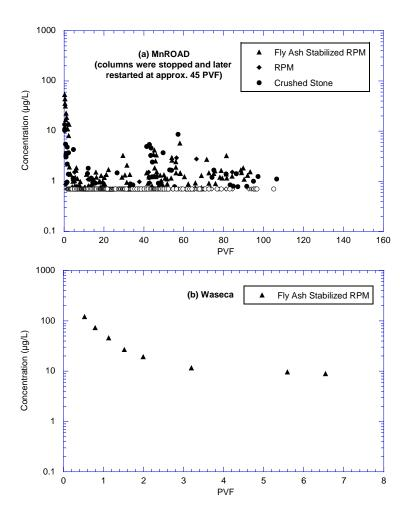


Fig. C-10. Copper (Cu) concentrations in leachate from column leach tests (CLTs). Concentrations below minimum detection limits are plotted at the limit, and represented with an open symbol.

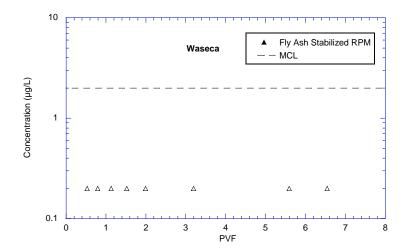


Fig. C-11. Mercury (Hg) concentrations in leachate from column leach tests (CLTs). Concentrations below minimum detection limits are plotted at the limit, and represented with an open symbol.

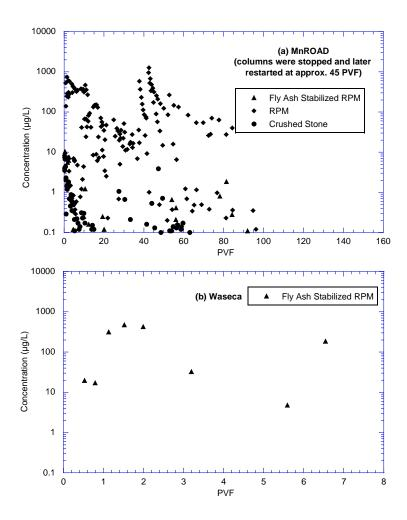


Fig. C-12. Manganese (Mn) concentrations in leachate from column leach tests (CLTs). Concentrations below minimum detection limits are plotted at the limit, and represented with an open symbol.

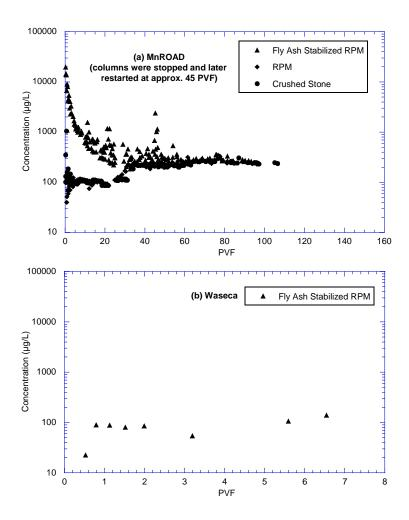


Fig. C-13. Molybdenum (Mo) concentrations in leachate from column leach tests (CLTs). Concentrations below minimum detection limits are plotted at the limit, and represented with an open symbol.

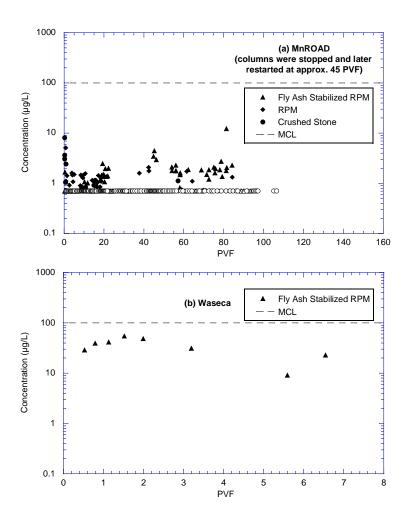


Fig. C-14. Nickel (Ni) concentrations in leachate from column leach tests (CLTs). Concentrations below minimum detection limits are plotted at the limit, and represented with an open symbol.

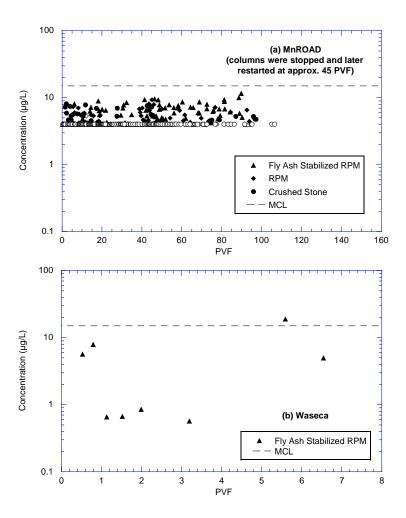


Fig. C-15. Lead (Pb) concentrations in leachate from column leach tests (CLTs). Concentrations below minimum detection limits are plotted at the limit, and represented with an open symbol.

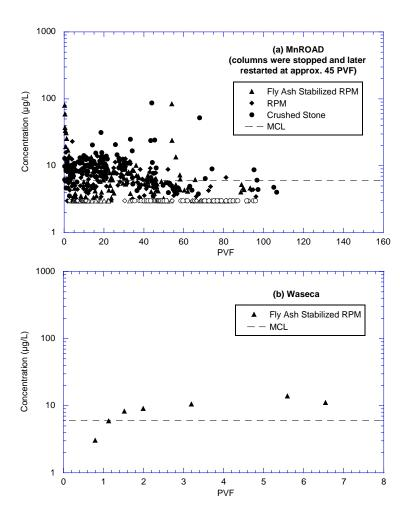


Fig. C-16. Antimony (Sb) concentrations in leachate from column leach tests (CLTs). Concentrations below minimum detection limits are plotted at the limit, and represented with an open symbol.

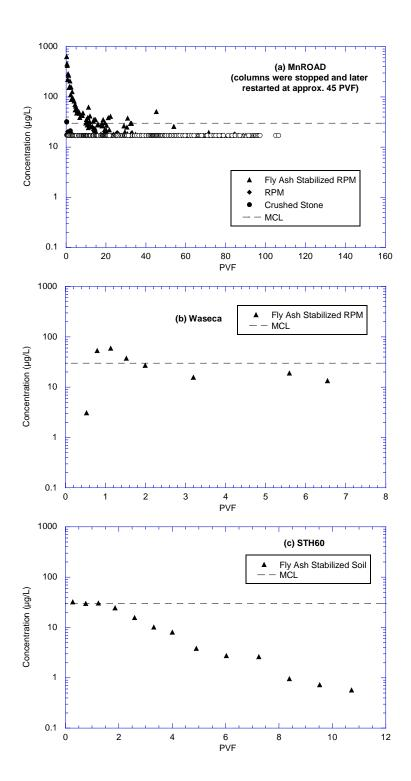


Fig. C-17. Selenium (Se) concentrations in leachate from column leach tests (CLTs). Concentrations below minimum detection limits are plotted at the limit, and represented with an open symbol.

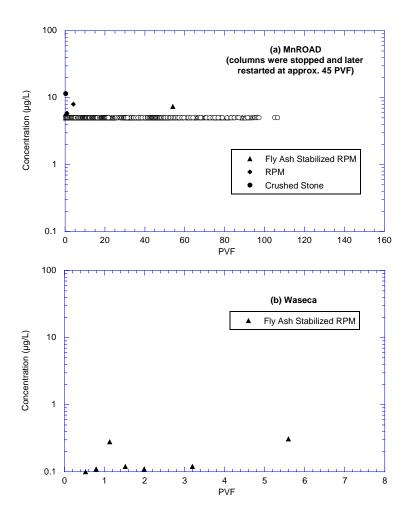


Fig. C-18. Tin (Sn) concentrations in leachate from column leach tests (CLTs). Concentrations below minimum detection limits are plotted at the limit, and represented with an open symbol.

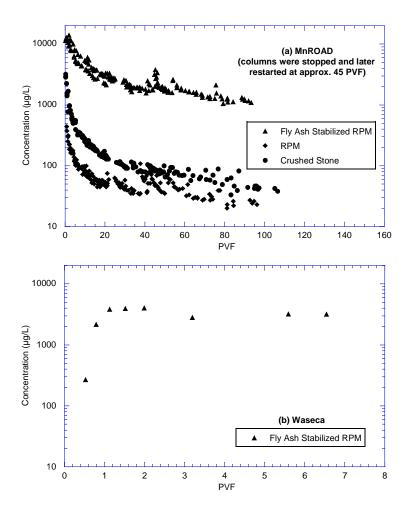


Fig. C-19. Strontium (Sr) concentrations in leachate from column leach tests (CLTs). Concentrations below minimum detection limits are plotted at the limit, and represented with an open symbol.

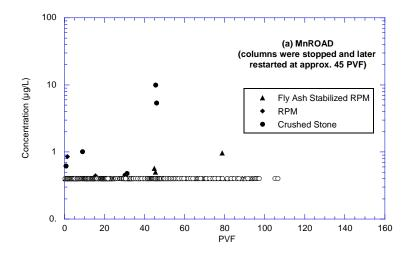


Fig. C-20. Titanium (Ti) concentrations in leachate from column leach tests (CLTs). Concentrations below minimum detection limits are plotted at the limit, and represented with an open symbol.

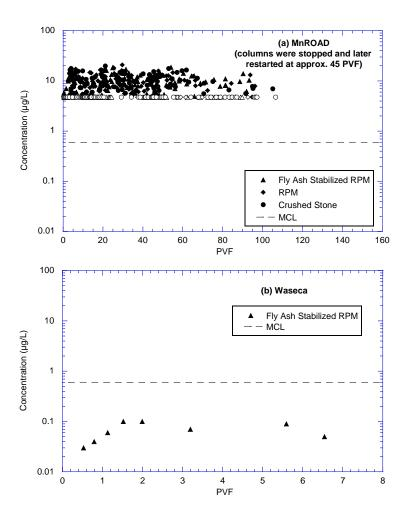


Fig. C-21. Thallium (TI) concentrations in leachate from column leach tests (CLTs). Concentrations below minimum detection limits are plotted at the limit, and represented with an open symbol.

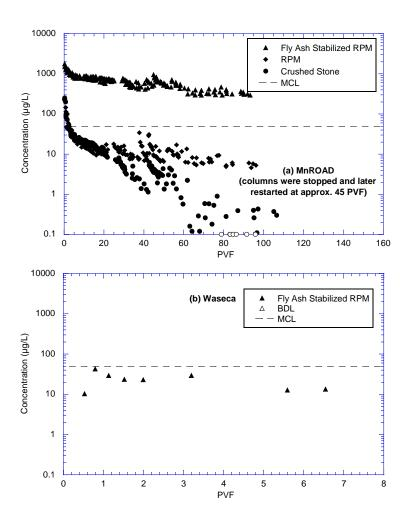


Fig. C-22. Vanadium (V) concentrations in leachate from column leach tests (CLTs). Concentrations below minimum detection limits are plotted at the limit, and represented with an open symbol.

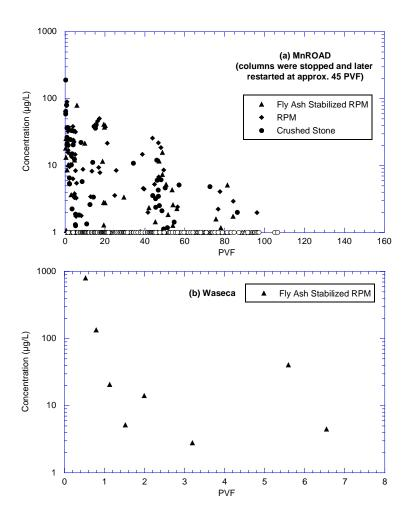


Fig. C-23. Zinc (Zn) concentrations in leachate from column leach tests (CLTs). Concentrations below minimum detection limits are plotted at the limit, and represented with an open symbol.

Table C-1. MnROAD Water Leach Test Results

Sample	Ag	Al	As	В	Be	Cd	Со	Cr	Cu	F
Material and L:S Ratio	ppb	ppb	ppb	ppb	ppb	ppb	ppb	ppb	ppb	pp
Crushed Stone - 3:1	3	56.6	<30	<20	<1	<4	<3	<1	<5	23
Crushed Stone - 5:1	<1	128.4	<30	<20	<1	<4	<3	1.1	<5	20
Crushed Stone - 10:1	3	167.2	<30	<20	<1	<4	<3	<1	<5	5
Crushed Stone - 20:1	<1	61.9	<30	<20	<1	<4	<3	<1	<5	
RPM - 3:1	<1	<50	<30	<20	<1	<4	<3	<1	<5	
RPM - 5:1	<1	<50	50	<20	<1	<4	<3	1.9	<5	
RPM - 10:1	<1	<50	<30	<20	<1	<4	<3	<1	<5	
RPM - 20:1	<1	<50	<30	<20	<1	<4	<3	<1	<5	1
Fly-ash-stabilized RPM - 3:1	<1	554.9	110	755.7	<1	<4	<3	127.0	6.6	
Fly-ash-stabilized RPM - 5:1	<1	1263.6	70	739.8	<1	<4	<3	98.4	6.6	
Fly-ash-stabilized RPM - 10:1	<1	3395.1	40	608.1	<1	<4	<3	42.9	<5	
Fly-ash-stabilized RPM - 20:1	<1	7667.8	40	557.8	<1	<4	<3	20.5	<5	

Sample	Ni	Pb	Sb	Se	Sn	Sr	Ti	TI	V	Z
ID	ppb	ppb	ppb	ppb	ppb	ppb	ppb	ppb	ppb	рр
Crushed Stone - 3:1	<3	<20	<10	<30	<5	24	<1	<10	<3	
Crushed Stone - 5:1	<3	24.4	<10	<30	<5	24	<1	<10	<3	
Crushed Stone - 10:1	<3	<20	<10	<30	26	24	<1	<10	<3	
Crushed Stone - 20:1	<3	<20	<10	<30	<5	21	<1	<10	<3	
RPM - 3:1	<3	<20	<10	<30	<5	41	<1	<10	<3	
RPM - 5:1	<3	<20	<10	<30	14	31	<1	<10	<3	
RPM - 10:1	<3	<20	<10	<30	<5	22	<1	<10	<3	1
RPM - 20:1	<3	<20	<10	<30	<5	15	<1	<10	<3	4
Fly-ash-stabilized RPM - 3:1	5.9	<20	<10	<30	<5	10258	<1	<10	990	
Fly-ash-stabilized RPM - 5:1	<3	37.8	<10	<30	<5	8293	<1	<10	900	
Fly-ash-stabilized RPM - 10:1	<3	<20	<10	<30	<5	4566	<1	<10	590	
Fly-ash-stabilized RPM - 20:1	<3	<20	<10	<30	<5	2978	<1	<10	410	

Table C-2. STH60 Water Leach Test Results

Motorial	WLT pH and Concentration (μg/L)							
Material	Cd	Cr	Se	Ag	рН			
Fly-Ash-Stabilized Soil	0.6	46	16.2	1.8	11			
Fly Ash Alone	0.7	95	26	2.2	11.8			

APPENDIX D – STATE REGULATIONS REGARDING FLY ASH USE

Limitations placed by states on the use of fly ash focus on the potential toxicity of the ash (US DOE NETL 2009). Twenty four states in the US have formal regulatory policy regarding the use of fly ash in the production of concrete which then may be used as a road construction material. Twenty states in the US have formal regulatory policy regarding the use of fly ash as a stabilizing additive in construction of roadway layers under certain conditions. Fly Ash usage requirements among states that allow use vary from no requirements, to a requirement to prove non-toxicity by Toxicity Characteristic Leaching Procedure (TCLP), metals analysis, elemental analysis, Water Leach Tests (WLT), or other leaching test results. Thirteen states do not have any formal policy regarding use of fly ash in road construction, but permit use of fly ash on a case by case basis, and seventeen states do not permit fly ash to be used in road construction (US DOE NETL 2009).

Table D-1. Fly ash regulatory status in US states

State	Haz. Waste Status	Status	Use in PCC Specifically Authorized	Road/Soil STable Use Specifically	If No, Use Possible on case by case
		-	7 tatiloli20a	Authorized	basis?
Alabama	Exempt	Special Waste	No	No	Yes
Alaska	Exempt	Indust. Solid or Inert	No	No	Yes, with TCLP and metals, meet requirements
Arizona	Exempt	None	No	No	No
Arkansas	Exempt	Recovered Materials	No	No	Yes, if not "disposal"
California	NOT Exempt	Haz. Waste unless proven not by TCLP	No	No	No
Colorado	Exempt	None	No	No	No
Connecticut	Exempt	Special or Regulated	No No		Yes
Delaware	Exempt	Nonhaz. Indust.	No	No	Yes, TCLP required

State	Haz. Waste Status	Status	Use in PCC Specifically Authorized	Road/Soil STable Use Specifically Authorized	If No, Use Possible on case by case basis?
Florida	Exempt	Solid or Indust. Byproduct	Yes	No	Yes
Georgia	Exempt	Indust. Solid	No	No	No
Hawaii	Exempt	None	No	No	Yes, with metals
Idaho	Exempt	Indust. Solid	No	No	No
Illinois	Exempt	CCW or CCB	Yes	Yes	-
Indiana	Exempt	Indust. Solid	Yes	Yes	-
lowa	Exempt	None	Yes	Yes	-
Kansas	Exempt	Indust. Solid	No	No	No
Kentucky	Exempt	Special	Yes	Yes	-
Louisiana	Exempt	Indust. Solid	No	No	Yes
Maine	Exempt	Haz. Waste unless proven not	Yes	No	No
Maryland	Exempt	Pozzolan	No	Yes	-
Massachusetts	Exempt	Solid unless beneficial reuse	Yes	Yes	-
Michigan	Exempt	Low Hazard Indust.	Yes	Yes	-
Minnesota	Exempt	None	No	No	Yes
Mississippi	Exempt	Indust. Solid	No	No	Yes
Missouri	Exempt	None	Yes	No	Yes
Montana	Exempt	Indust. Solid	Yes	No	Yes
Nebraska	Exempt	Special	Yes	Yes	-
Nevada	Exempt	None	No	No	No
New Hampshire	Exempt	waste derived product	Yes	Yes	-
New Jersey	Exempt	Solid unless beneficial reuse	Yes	Yes	-
New Mexico	Exempt	Indust. Solid	No	No	Yes
New York	Exempt	None	Yes	Yes	-
North Carolina	Exempt	None	Yes	Yes	-
North Dakota	Exempt	None	No	No	Yes
Ohio	Exempt	None	Yes	Yes	-
Oklahoma	Exempt	None	Yes	Yes	-
Oregon	Exempt	None	No	No	No
Pennsylvania	Exempt	None	Yes	Yes	-

State	Haz. Waste Status	Status	Use in PCC Specifically Authorized	Road/Soil STable Use Specifically Authorized	If No, Use Possible on case by case basis?
Rhode Island	NOT Exempt	Haz. Waste unless proven not by TCLP	No	No	No
South Carolina	Exempt	Indust. Solid	No	No	Yes
South Dakota	Exempt	Solid or Indust. Byproduct	No	No	Yes
Tennessee	NOT Exempt	Haz. Waste unless proven not by TCLP	Yes	No	No
Texas	Exempt	Indust. Solid	Yes	Yes	-
Utah	Exempt	None	Yes	Yes	-
Vermont	Exempt	None	No	No	No
Virginia	Exempt	None	Yes	Yes	-
Washington	NOT Exempt	Haz. Waste unless proven not by TCLP	No	No	No
West Virginia	Exempt	None	Yes	Yes	-
Wisconsin	Exempt	Indust. Byproduct	Yes	Yes	-
Wyoming	Exempt	Indust. Solid	No	No	No

From US DOE (2009)

LEACHING FROM SOIL STABILIZED WITH FLY ASH: BEHAVIOR AND MECHANISMS

by

Kanokwan Komonweeraket

A dissertation submitted in partial fulfillment of the requirements for the degree of

Doctor of Philosophy
(Civil and Environmental Engineering)

at the
UNIVERSITY OF WISCONSIN - MADISON
2010

ABSTRACT

LEACHING FROM SOIL STABILIZED WITH FLY ASH: BEHAVIOR AND MECHANISMS

Kanokwan Komonweeraket

Under the supervision of Professor Craig H. Benson and Professor Tuncer B. Edil at the University of Wisconsin-Madison

In situ stabilizing soil with fly ash has become a practical and economical solution for construction on soft ground. However, leaching of trace elements from stabilized soil can be a concern. Understanding the pH-dependent leaching behavior and mechanisms controlling release of elements from soil-fly ash mixture is important for assessing the environmental impacts associated with using fly ash in soil stabilization. In this study, pH-dependent leaching tests were conducted to investigate the leaching behavior of soil-fly ash mixtures used in roadway construction. The soils included organic clay, silt, clay, and sand. The fly ashes included Class C and off-specification high-carbon fly ashes.

Four leaching patterns as a function of pH were observed: (i) leaching of Ca, Cd, Mg, and Sr follows a cationic pattern; (ii) leaching of Al, Fe, Cr, Cu, and Zn follows an amphoteric pattern; (iii) leaching of As and Se follows an oxyanionic pattern for some mixtures and anomalous leaching patterns for other mixtures; and (iv) leaching of Ba presents amphoteric-like pattern but less pH-dependent.

Consistency in leaching behavior for many elements was observed between fly ash and soil-fly ash mixtures. Some constituents in soil or fly ash can enhance or diminish leaching, e.g. the high concentration of dissolved organic carbon in leachate is likely responsible for the increased leaching of Cu from the mixtures with soil having high

organic matter. Class C and high-carbon fly ashes show different abilities in immobilizing trace elements to some extent.

Modeling results from MINTEQA2 indicated that release of the elements, except As and Se are solubility-controlled. For a given element, the solubility-controlling solids were found to be very consistent. Oxide and hydroxide minerals control leaching of Al, Fe, Cr, and Zn, whereas carbonate minerals control leaching of Mg and Cd. Leaching of Cu is controlled by oxide and/or carbonate minerals. Both carbonate and sulfate minerals are controlling solids for Ca, Ba, and Sr depending on pH of the leachate. The difference and inconsistency between the release behavior for As and Se and the other elements are probably due to different controlling mechanisms, such as sorption, or solid-solution formation.

ACKNOWLEDGEMENTS

This dissertation would not have been possible without help and support from a great number of people whose contribution in assorted ways to its completion. It is a pleasure to convey my gratitude to them all in my humble acknowledgement.

My deepest gratitude is to my advisors, Professor Craig Benson and Professor Tuncer Edil, for their supervision, mentorship, thoughtfulness, and support throughout my doctoral study. I have been fortunate to have advisors who gave me the opportunity to develop my own individuality and self-sufficiency by allowing me to work independently. Their continuous practical guidance, insightful comments, and constructive discussion in every states of my research helped me thoroughly understand and accomplish this research project.

I gratefully and sincerely thank to Professor William Bleam who devoted his precious time for numerous discussions and lectures that helped me broaden my knowledge and sort out the technical and scientific details of my modeling study and soil science. I am grateful to him for his crucial contribution, mentorship, and friendship. I would like to extend my sincere thanks to Professor David Armstrong and Professor Nita Sahai for serving as thesis committee members and for their helpful advice, supervision in chemistry, valuable time to review this thesis, and insight comments about it.

I am indebted to Jackie Cooper, environmental lab manager, who helped tutor me in running many analytical instruments and gave me technical advice for years. I gratefully acknowledge Xiaodong Wang, geo engineering lab manager, for his friendship, assistance in soil testing, and exceptional skills in experimental equipment handling and repair.

I am very grateful to Assistant Professor Kumthorn Thirakhupt, a former secretary of Inter-Department of Environmental Science, Chulalongkorn University, Dr. Supichai Tangjaitrong, my Master's advisor at Chulalongkorn University, Associate Professor

Thavivongse Sriburi, Director of Environmental Research Institute, Chulalongkorn University, Dr Saovapak Suktrakoolvait, Faculty of Science and Technology Rajamangala Institute of Technology. Their assistance and guidance enrich my growth as a student, a researcher, and a scientist want to be. Without their support and encouragement in a number of ways, my ambition to study abroad can hardly be realized.

Special thanks to my colleagues in the Environmental Engineering program, Geo Engineering group, Jennifer Stibitz and friends at Periodical Room, Memorial Library, life-long friends at Ratchawinit Bang Kaeo School, friends at Chulalongkorn University, Thairat-Thammarat Lee, Luksana Chaisawing, and Chatchai Choopanich, who have helped me stay sane through these difficult years. Their support and care helped me overcome setbacks and stay focused on my doctoral study. I greatly value their friendship and I deeply appreciate their belief in me.

Most importantly, my deepest thanks go to my beloved families for their unconditional love, patience, endless support, and encouragement throughout my life. Thank you for giving me strength, having faith in me, allowing me to be as ambitious as I wanted during this endeavor. I would not have come to this far without them. I am heartily thankful to my husband, Nuntapol Khonkhayun. His support, encouragement, quiet patience, and unwavering love have been undeniably wonderful and grateful for over sixteen years. I also cordially appreciate the generosity, encouragement and support of my husband's families. I also would like to dedicate this dissertation to the memory of my dearly loved grandmother who passed away in the last year of my study.

My financial support through a scholarship from the Royal Thai Government and research assistantship from the National Center for Freight and Infrastructure Research and Education (CFIRE) are greatly appreciated and acknowledged.

TABLE OF CONTENTS

ABSTI	RACT			i
ACKN	OWLE	OGEMEN	Т	iii
TABLE	OF C	CONTENT	S	v
LIST	OF FIGI	JRES		viii
LIST (OF TAB	LES		xii
SECT	ION 1 II	NTRODU	CTION	1
			OUD	
2.1	Fly As	h		4
	2.1.1	Physical	Properties	4
	2.1.2	Phase N	linerals	5
	2.1.3	Chemica	al Composition	6
	2.1.4	Fly Ash	Classification	7
2.2	Soil S	abilized v	vith Fly Ash	9
2.3	Leach	ing of Ele	ments from Fly Ash	10
	2.3.1	Controlli	ng Release Mechanisms	11
		2.3.1.1	Solubility Control	12
		2.3.1.2	Sorption control	13
	2.3.2	Factors	Affecting Leaching	14
		2.3.2.1	pH	15
		2.3.2.2	Reduction/Oxidation	18
		2.3.2.3	Ionic Strength	19
		2.3.2.4	Presence of Other Chemical Species	20
SECT	ION 3 L	.EACHAT	E CHARACTERISCTICS AND LEACHI BEHAVIOR OF SOII	∟S
STABI			Y ASH	
3.1	Materi	als		33
	3.1.1	Fly Ashe	98	33

		3.1.2	Soils	34
	3.2	Metho	ds	37
		3.2.1	Sample	Preparation37
		3.2.2	Acid-Ba	se Neutralization Capacity (ANC)37
		3.2.3	Leachin	g as a Function of pH40
	3.3	Result	s and Dis	scussion42
		3.3.1	Leachat	e pH42
		3.3.2	Redox F	Properties44
		3.3.3	Leachin	g Behaviors45
			3.3.3.1	Leaching of Ca, Cd, Mg, and Sr45
			3.3.3.2	Leaching of Al, Fe, Cr, Cu, and Zn47
			3.3.3.3	Leaching of As and Se48
			3.3.3.4	Leaching of Ba53
		3.3.4	Effects of	of Soil and Fly Ash on Leaching Behavior and Leaching Extent .53
			3.3.4.1	Similarities in Leaching Pattern of Fly Ash vs. Soil-Fly Ash
				Mixture53
			3.3.4.2	Sources of Trace Elements in Leachate from Soil-Fly Ash
				Mixture55
			3.3.4.3	Effect of DOC on Leaching from Soil-Fly Ash Mixture56
			3.3.4.4	Effect of CEC on Leaching from Soil-Fly Ash Mixture57
			3.3.4.5	Effect of Fly Ash on Leaching from Soil-Fly Ash Mixture58
	3.4	Conclu	usions	60
S	ECTI	ON 4G	EOCHEN	MICAL MODELING95
	4.1	Introdu	uction	95
	4.2	Materi	als	96
	4.3	Experi	mental M	lethods97

4.4	Geoch	nemical Analysis	99
	4.4.1	Predominant Oxidation States	99
	4.4.2	Aqueous Phase Composition and SI Calculation	102
4.5	Mecha	anisms Controlling Leaching	103
	4.5.1	Oxide and Hydroxide Minerals	104
	4.5.2	Carbonate Minerals	107
	4.5.3	Carbonate and Sulfate Minerals	110
	4.5.4	Non-Solubility Controlling Mechanism	114
4.6	Consis	stency in Leaching Mechanisms for Fly Ashes and Soil-Fly Ash Mixtures	;
			117
4.7	Conclu	usions	118
SECT	ION 5 S	SUMMARY AND CONCLUSION	143
SECT	ION 6 R	REFERENCES	146
VARA	IN VIST	METHOD DETECTION LIMITES FOR ANALYSES CONDUCTED WIT A-MPX NDUCTIVELY COUPLED PLASMA-OPTICAL EMISSION	
APPE	NDIX B	ETER (ICP-OES) NEUTRALIZATION CURVES FROM TITRATION TEST FOR SOILS, F SOIL-FLY ASH MIXTURES	FLY
	•	PH VS. TIME FROM KINETIC BATCH TESTS	
FOR F	LY ASI	EQUILIBRIUM LEACHING CONCENTRATIONS AS A FUNCTION OF HES AND THE MIXTURES OF SOIL-FLY ASH OBTAINED FROM BATESTS FOR MODELING STUDY	СН
		ADDITIONAL SOLUBILITY CONSTANTS OF ARSENIC AND SELENIL CLUDED IN MINTEQA2 DATABASE	_
		CALCULATIONS AND EQUATIONS USED IN MINTEQA2 TO SPECIATION AND SATURATION INDEX	179
		SPECIATION OF ARSENIC, CHROMIUM, COPPER, IRON, AND CALCULATED USING MINTEQA2	182
		SATURATION INDICES FOR ALL MINERALS CALCULATED USING	201
		SATURATION INDICES FOR SELENATE MINERLS CALCULATED EQA2	220
		LOG ACTIVITY VS. PH PLOT OF SELENITE AND SELENATE FOR BAR2+	

LIST OF FIGURES

Figure 2.1.	Typical morphology of fly ash particles (a) cenospheres; (b) plerospheres; and (c) magnetite spheres (Mattigod et al. 1990)27
Figure 2.2.	Free metal-ion concentration as a function of pH (Stumm and Morgan 1996)28
Figure 2.3.	Surface charge of some minerals as a function of pH (Stumm and Morgan 1996)29
Figure 2.4.	Zeta potential of fly ash as a function of pH for ionic strength = 0.01 M (NaCl)30
Figure 2.5.	Uptake ratio (percentage) of metals adsorption onto fly ash as a function of pH (Wang et al. 2004)31
Figure 3.1.	Locations where soils were obtained70
Figure 3.2.	ANC curves from titration and batch tests on (a) Dewey, (b) Presque Isle, and (c) Columbia fly ash71
Figure 3.3.	pH vs. time from kinetic batch tests on (a) Lawson soil, (b) Dewey fly ash, and a mixture of Lawson soil and Dewey fly ash (20%)72
Figure 3.4.	ANC curves obtained from batch test: (a) Dewey, Presque Isle, and Columbia fly ash and (b) Lawson soil, Kamm clay, Red Wing silt, MnRoad clay, and sand
Figure 3.5.	ANC curves obtained from batch test for soil-fly ash mixtures: (a) mixtures of Dewey and soil, (b) mixtures of Presque Isle and soil, and (c) mixtures of Columbia and soil
Figure 3.6.	Redox potential as a function of pH for leachates from fly ashes and soil-fly ash mixtures: (a) Dewey fly ash, (b) Presque Isle fly ash, and (c) Columbia fly ash
Figure 3.7.	Conceptual illustration of leaching patterns as a function of pH. Modified after Kosson et al. (1996)76
Figure 3.8.	Concentrations of Ca as a function of pH in leachates from fly ashes, soil-fly ash mixtures, and soils: (a) Dewey fly ash, (b) Presque Isle fly ash, (c) Columbia fly ash, and (d) soils
Figure 3.9.	Concentrations of Cd as a function of pH in leachates from fly ashes, soil-fly ash mixtures, and soils: (a) Dewey fly ash, (b) Presque Isle fly ash, (c) Columbia fly ash, (d) soils. Note: MDL = method detection limit, MCL = maximum contaminant level
Figure 3.10	O. Concentrations of Mg as a function of pH in leachates from fly ashes, soil-fly ash mixtures, and soils: (a) Dewey fly ash, (b) Presque Isle fly ash, (c) Columbia fly ash, and (d) soils
Figure 3.11	. Concentrations of Sr as a function of pH in leachates from fly ashes, soil-fly ash mixtures, and soils: (a) Dewey fly ash, (b) Presque Isle fly ash, (c) Columbia fly ash, and (d) soils

Figure 3.12.	Concentrations of AI as a function of pH in leachates from fly ashes, soil-fly ash mixtures, and soils: (a) Dewey fly ash, (b) Presque Isle fly ash, (c) Columbia fly ash, and (d) soils
Figure 3.13.	Concentrations of Fe as a function of pH in leachates from fly ashes, soil-fly ash mixtures, and soils: (a) Dewey fly ash, (b) Presque Isle fly ash, (c) Columbia fly ash, and (d) soils. Note: MDL = method detection limit82
Figure 3.14.	Concentrations of Cr as a function of pH in leachates from fly ashes, soil-fly ash mixtures, and soils: (a) Dewey fly ash, (b) Presque Isle fly ash, (c) Columbia fly ash, and (d) soils. Note: MDL = method detection limit, MCL = maximum contaminant level.
Figure 3.15.	Concentrations of Cu as a function of pH in leachates from fly ashes, soil-fly ash mixtures, and soils: (a) Dewey fly ash, (b) Presque Isle fly ash, (c) Columbia fly ash, and (d) soils. Note: MDL = method detection limit, MCL = maximum contaminant level
Figure 3.16.	Concentrations of Zn as a function of pH in leachates from fly ashes, soil-fly ash mixtures, and soils: (a) Dewey fly ash, (b) Presque Isle fly ash, (c) Columbia fly ash, and (d) soils. Note: MDL = method detection limit85
Figure 3.17.	Concentrations of As as a function of pH in leachates from fly ashes, soil-fly ash mixtures, and soils: (a) Dewey fly ash, (b) Presque Isle fly ash, (c) Columbia fly ash, and (d) soils. Note: MDL = method detection limit, MCL = maximum contaminant level
Figure 3.18.	Concentrations of Se as a function of pH in leachates from fly ashes, soil-fly ash mixtures, and soils: (a) Dewey fly ash, (b) Presque Isle fly ash, (c) Columbia fly ash, and (d) soils. Note: MDL = method detection limit, MCL = maximum contaminant level
Figure 3.19.	Concentrations of Ba as a function of pH in leachates from fly ashes, soil-fly ash mixtures, and soils: (a) Dewey fly ash, (b) Presque Isle fly ash, (c) Columbia fly ash, and (d) soils. Note: MCL = maximum contaminant level.
Figure 3.20.	Sulfate concentrations as a function of pH in leachates from fly ashes and soil-fly ash mixtures: (a) Dewey fly ash, (b) Presque Isle fly ash, and (c) Columbia fly ash
Figure 3.21.	Dissolved organic carbon (DOC) concentrations as a function of pH in leachates from fly ashes and soil-fly ash mixtures: (a) Dewey fly ash, (b) Presque Isle fly ash, and (c) Columbia fly ash90
Figure 3.22.	Relationship between Cu and dissolved organic carbon (DOC) in leachates from the mixtures of Lawson clay with Dewey, Presque Isle, and Columbia fly ash at pH > 891
Figure 3.23.	Concentrations of trace elements at pH 5-7 in leachates from fly ashes and soil-fly ash mixtures: (a) Dewey fly ash, (b) Presque Isle fly ash, and (c) Columbia fly ash92
Figure 3.24.	Concentrations of trace elements at pH 7-9 in leachates from fly ashes and soil-fly ash mixtures: (a) Dewey fly ash, (b) Presque Isle fly ash, and (c) Columbia fly ash93

Figure 3.25.	Concentrations of trace elements at pH > 9 in leachates from fly ashes and soil-fly ash mixtures: (a) Dewey fly ash, (b) Presque Isle fly ash, and (c) Columbia fly ash94
Figure 4.1.	Log activity of Al ³⁺ vs. pH in leachates from fly ashes and soil-fly ash mixtures: (a) Dewey fly ash, (b) Presque Isle fly ash, and (c) Columbia fly ash128
Figure 4.2.	Log activity of Fe ³⁺ vs. pH in leachates from fly ashes and soil-fly ash mixtures: (a) Dewey fly ash, (b) Presque Isle fly ash, and (c) Columbia fly ash
Figure 4.3.	Log activity of Cr ³⁺ vs. pH in leachates from fly ashes and soil-fly ash mixtures: (a) Dewey fly ash, (b) Presque Isle fly ash, and (c) Columbia fly ash130
Figure 4.4.	Log activity of Zn ²⁺ vs. pH in leachates from fly ashes and soil-fly ash mixtures based on measured concentration: (a)-1 Dewey fly ash, (b)-1 Presque Isle fly ash, and (c)-1 Columbia fly ash and based on "potential maximum concentration": (a)-2 Dewey fly ash, (b)-2 Presque Isle fly ash, and (c)-2 Columbia fly ash
Figure 4.5.	Log activity of Mg ²⁺ vs. pH in leachates from fly ashes and soil-fly ash mixtures based on measured concentration: (a)-1 Dewey fly ash, (b)-1 Presque Isle fly ash, and (c)-1 Columbia fly ash and based on "potential maximum concentration": (a)-2 Dewey fly ash, (b)-2 Presque Isle fly ash, and (c)-2 Columbia fly ash
Figure 4.6.	Log activity of Cd^{2+} vs. pH in leachates from fly ashes and soil-fly ash mixtures in the presence of $Cd(CO_3)_2^{2-}$ (a) Dewey fly ash, (b) Presque Isle fly ash, and (c) Columbia fly ash and Columbia-soil mixtures133
Figure 4.7.	Log activity of Cu^{2+} vs. pH in leachates from fly ashes and soil-fly ash mixtures in the presence of $Cu(CO_3)_2^{2-}(aq)$: (a) Dewey fly ash, (b) Presque Isle fly ash, and (c) Columbia fly ash and Columbia-soil mixtures134
Figure 4.8.	Log activity of Cd^{2+} vs. pH in leachates from fly ashes and soil-fly ash mixtures the absence of $Cd(CO_3)_2^{2-}_{(aq)}$ based on measured concentration: (a) Dewey fly, (b) Presque Isle fly ash, and (c) Columbia fly ash and based on based on "potential maximum concentration": (a)-2 Dewey fly ash, (b)-2 Presque Isle fly ash, and (c)-2 Columbia fly ash
Figure 4.9.	Log activity of Cu^{2+} vs. pH in leachates from fly ashes and soil-fly ash mixtures the absence of $Cu(CO_3)_2^{2-}_{(aq)}$ based on measured concentration: (a) Dewey fly, (b) Presque Isle fly ash, and (c) Columbia fly ash and based on based on "potential maximum concentration": (a)-2 Dewey fly ash, (b)-2 Presque Isle fly ash, and (c)-2 Columbia fly ash
Figure 4.10.	Log activity of Ca ²⁺ vs. pH in leachates from fly ashes and soil-fly ash mixtures: (a) Dewey fly ash, (b) Presque Isle fly ash, and (c) Columbia fly ash137
Figure 4.11.	Log activity of Ba ²⁺ vs. pH in leachates from fly ashes and soil-fly ash mixtures: (a) Dewey fly ash, (b) Presque Isle fly ash, and (c) Columbia fly ash

Figure 4.12.	Log activity of Sr ²⁺ vs. pH in leachates from fly ashes and soil-fly ash mixtures: (a) Dewey fly ash, (b) Presque Isle fly ash, and (c) Columbia fly ash
Figure 4.13.	Log activity plot of: (a) selenite (SeO_3^{2-}) vs. Ca^{2+} in relation to the solubility of $CaSeO_3.2H_2O$ and (b) selenate (SeO_4^{2-}) vs. Ca^{2+} in relation to the solubility of $CaSeO_4.2H_2O$, (c) selenite (SeO_3^{2-}) vs. Fe^{3+} in relation to the solubility of $Fe_2SeO_3.2H_2O$, and (d) selenate (SeO_4^{2-}) vs. Fe^{3+} in relation to the solubility of $Fe_2(SeO_4)_3$ for Dewey, Presque Isle, and Columbia fly ashes and soil-fly ash mixtures
Figure 4.14.	Activity ratio diagram of pH+pH $_2$ AsO $_4$ vs. pH-(1/2) pCa $^{2+}$ for the leachates from (a) Dewey fly ash and Dewey-soil mixtures, (b) Presque Isle (PI) fly ash and PI-soil mixtures, and (c) Columbia fly ash and Columbia-soil mixtures. (Note ——Stability line for SI = 0 and Stability line for -1 \geq SI \leq 1).
Figure 4.15.	Activity ratio diagram of pH+pH ₂ AsO ₄ vs. pH-(1/2) pBa ²⁺ for the leachates from (a) Dewey fly ash and Dewey-soil mixtures, (b) Presque Isle (PI) fly ash and PI-soil mixtures, and (c) Columbia fly ash and Columbia-soil mixtures. (Note —Stability line for SI = 0 and Stability line for -1 \geq SI \leq 1).

LIST OF TABLES

Table 2.1.	I hermal transformation of major inorganic compounds in fly ash24
Table 2.2.	Chemical Requirements for Class F and Class C Fly Ash in ASTM C618.25
Table 2.3.	Typical Chemical Composition of Fly Ash (ACAA 2003)26
Table 3.1.	Coal source, fly ash collection method, storage type, and boiler type of the power plants producing Dewey, Presque Isle, and Columbia fly ashes 62
Table 3.2.	Properties of Dewey, Presque Isle, and Columbia fly ashes along with chemical and physical criteria for Class C and Class F fly ashes stated in ASTM C 61863
Table 3.3.	Chemical composition of Dewey, Presque Isle, and Columbia fly ashes along with the composition of typical Class C and Class F fly ashes64
Table 3.4.	Sampling locations and properties of soils used in study65
Table 3.5.	Solid-phase concentration (mg/kg) from total elemental analysis of soils and fly ashes66
Table 3.6.	Mineral constituents of soils determined by X-ray diffraction (XRD)67
Table 3.7.	Leachate pH for soils, fly ashes, and mixtures of soil-fly ash68
Table 3.8.	Concentration of elements representing acid- and base-forming components obtained from the leaching test as a function of pH69
Table 4.1.	Coal source, fly ash collection method, storage type, and boiler type of the power plants producing Dewey, Presque Isle, and Columbia fly ashes120
Table 4.2.	Properties of Dewey, Presque Isle, and Columbia fly ashes along with chemical and physical criteria for Class C and Class F fly ashes stated in ASTM C 618121
Table 4.3.	Chemical compositions of Dewey, Presque Isle, and Columbia fly ashes along with the composition of typical Class C and Class F fly ashes 122
Table 4.4.	Sampling locations and properties of soils used in study
Table 4.5.	Solid-phase concentration (mg/kg) from total elemental analysis of soils and fly ashes124
Table 4.6.	Mineral constituents of soils determined by X-ray diffraction (XRD)125
Table 4.7.	Speciation and Controlling Solids for Elements126
Table 4.8.	Reactions and activity ratio functions for calcite, witherite, johnbaumite, and $Ba_3(AsO_4)_{2(s)}$ at $SI=0$ and $-1\geq SI\leq 1$ 127

SECTION 1

INTRODUCTION

Coal fly ash is a coal combustion product that is produced annually in substantial quantities by coal-fired power plants (ACAA 2008b). The pozzolanic properties of fly ash make it an attractive material for civil engineering applications, such as concrete production, road base and subgrade stabilization, embankments, and flowable fill (USEPA 2005, ACAA 2008a). However, only approximately 40-45% of fly ash is currently used. The remainder is disposed in landfills or in ponds (ACAA 2008a). Utilization of fly ash in construction reduced the cost and environmental impact associated with producing conventional construction materials, and also significantly reduces the amount of fly ash to be disposed. Thus, there is considerable interest in increasing the amount of fly ash being used.

In areas where soft soils exist, they generally are removed and replaced with stronger material or stabilized using physical or chemical methods to form a strong platform to support construction (Hampton and Edil 1998, Edil et al. 2000). Research has shown that coal fly ashes can be effective in stabilizing inorganic and organic clays, providing significantly improved strength, durability, and stiffness (Turner 1997, Acosta et al. 2003). Accordingly, *in situ* soil stabilization with fly ash has become a practical and economical solution, especially in highway construction where removal and replacement of local soils requires substantial construction cost and time. However, because fly ash contains trace elements of environmental concern, use of fly ash in construction presents a potential risk to the environment (Theis and Richter 1979, Adriano et al. 1980, Fruchter et al. 1990, Garavaglia and Caramuscio 1994, Georgakopoulos et al. 2002).

The leaching behavior of trace elements from soil-fly ash mixtures has been studied by Edil et al. (1992), Heebink and Hassett (2001), Bin-Shafique et al. (2002), Sauer et al. (2005), and Goswami and Mahanta (2007). However, none of these studies has investigated how the leaching behavior of soil-fly ash mixtures varies with pH, even though pH is a master variable governing the release of constituents from the solid phase into solution. Knowledge of the leaching behavior from soil-fly ash mixtures as a function of pH will help elucidate the mobility of trace elements in different types of soil and fly ash used in roadway construction.

Several leaching studies have identified two key mechanisms controlling the release of constituents from coal combustion residues such as fly ash: solubility control and sorption control (Fruchter et al. 1990, Kosson et al. 1996, Dijkstra et al. 2002, Mudd et al. 2004, van der Sloot and Dijkstra 2004, Wang et al. 2004). However, mechanisms controlling leaching of trace elements from soil-fly ash mixtures have not yet been investigated. Understanding these mechanisms is a key step in predicting the release of trace elements and quantifying the potential risks associated with using fly ash in soil stabilization.

The objectives of this study are to (1) examine leachate characteristics and leaching behavior from soil-fly ash mixtures as a function of pH compared to fly ash alone, (2) identify mechanism controlling the release of major and trace elements from soil-fly ash mixtures; and (3) determine how the type of soil and fly ash used in a stabilization application affects the leaching mechanism and leaching behavior. The experimental program consisted of the following tasks:

(1) Conducting pH-dependent leaching tests on fly ashes and soil-fly ash mixtures using a range of fly ashes and soils encountered in roadway construction;

- (2) Examining leachate chemical properties and determining chemical composition, including major and trace elements, sulfate, and dissolved organic carbon (DOC) in leachate from fly ash and soil-fly ash mixtures;
- (3) Identifying predominant chemical species of elements of interest in leachates from fly ashes and soil-fly ash mixtures, and identifying potential solubilitycontrolling solids using the geochemical modeling code MINTEQA2

This report consists of five sections as follows: Section 2 contains background information on fly ash, soil-fly ash stabilization, leaching from fly ash, mechanisms controlling leaching, and factors controlling leaching. Section 3 describes leachate characteristics and leaching behavior from soil stabilized with fly ash, Section 4 presents information on mechanisms controlling release based on data obtained from pH-dependent leaching test and MINTEQA2 simulations, Section 5 is summary and conclusions, and Section 6 is references.

SECTION 2

BACKGROUND

2.1 Fly Ash

Coal fly ash is a siliceous or alumino-siliceous pozzolanic material that can form cementitious compounds in the presence of water. Fly ash is a byproduct generated from burning pulverized coal in coal combustion facilities, such as power plants or industrial boilers.

Typically, pulverized coal particles are injected with air into the combustion chamber and immediately ignited to generate heat. The molten residue hardens and forms ash as heat is extracted from the boiler and the flue gas cools. Coarse ash particles falling to the bottom of the combustion chamber are known as bottom ash, whereas the lighter fine ash particles that remain suspended in the flue gas are referred to as fly ash. Fly ash is removed from flue gas by particulate emission control devices, such as electrostatic precipitators, fabric filters, or mechanical collection devices, such as cyclones (ACAA 2003).

The physical, chemical and mineralogical properties of fly ash are significantly influenced by coal source, type of feed coal, type of combustion process, type of pollution control facilities, and handling method. Therefore, the composition and properties of fly ash vary greatly from one facility to another (Reardon et al. 1995, Tsiridis et al. 2004).

2.1.1 Physical Properties

Fly ash is a heterogeneous material consisting of fine and glassy particles that are spherical in shape. The particle size of fly ash is normally in the range of 0.01 -100

micron (Theis and Wirth 1977a), and the mean diameter of fly ash particles generally is one or two orders of magnitude smaller than that of bottom ash particles. Fly ash particles are comparable in size to silt and sand, while bottom ash particles are comparable to sand and gravel sizes (ACAA 2003).

Fly ash particles typically have three morphologies (1) cenospheres; (2) plerospheres; and (3) magnetite spheres (Figure 2.1). In the finer fractions of fly ashes, the cenospheres (hollow) and pherospheres (filled with microspheres) are the dominate forms and constitute 67% to 95% of the mass (Fisher and Natusch 1979). The occurrence of fly ash morphologies is believed to be associated with the chemical and physical reactions that occur during coal combustion, and the presence of some constituents in feed coal (Mattigod et al. 1990).

The color of fly ash can vary from gray to black depending on its chemical and mineral composition. Tan and light colors are generally associated with high lime content, whereas a dark gray to black color is typically due to high unburned carbon content (ACAA 2003). Nagataki et al. (1995) studied 27 pulverized fuel ash samples produced from Australian and Japanese coals. They found that the surface area varied from 0.7 to 37 m²/g, specific gravity varied from 2.01 to 2.31, and the maximum bulk density was between 0.7 and 1.4 g/cm³ (Nagataki et al. 1995).

2.1.2 Phase Minerals

During combustion, the mineral in coal can become fluid or volatile, and may oxidize or go through other gas phase reactions. Some minerals, such as silicates, clay and sand, and especially those with high melting points, may remain chemically unchanged in the combustion zone (Kim and Kazonich 2004). The transformation of deposited minerals in coals to those found in fly ash is related to the combustion temperature and the rate of cooling of the molten minerals (Kim 2002). Table 2.1

presents the thermal transformation compounds in fly ash and related parent minerals in source coal. Quartz, glass, and mullite (Al₆Si₂O₁₃) are most frequently reported as key constituents in the majority of fly ashes. Hematite (Fe₂O₃) and magnetite (Fe₃O₄) are the principal Fe-bearing compounds. The main Ca compounds are anhydrite (CaSO₄) and lime (CaO), whereas key Mg compounds are periclase (MgO) (Mattigod et al. 1990).

Vassilev et al. (2003) studied fly ashes derived from the combustion of six feed coals in four Spanish electric power stations. They report that the fly ashes consist of aluminosilicate glass as an ash-forming phase, to a lesser extent of mineral matter, and moderate char content. The major minerals and phases are mullite, quartz, char, kaolinite-metakaolinite, and hematite, whereas the minor minerals include cristobalite, plagioclase, K-feldspar, melilite, anhydrite, wollastonite, magnetite, and corundum. Additional minor and accessory minerals were also identified, inluding oxide-hydroxide, to a lesser extent from silicate and sulfate, and rarely from carbonate, phosphate and chloride mineral classes

2.1.3 Chemical Composition

All natural existing elements found in soil can be found in fly ash but may occur in a greater concentration (Adriano et al. 1980, Kim 2002). Many different metal oxides containing in coal become concentrated on the ash particle and form a surface coating during combustion process. The composition of this coating is greatly variable from one ash to another and influence on the solution condition when the ash come into contact with water (Theis and Wirth 1977a). Fly ash enriched in certain major and trace elements can have potential adverse effects on ground water and surface water quality if releases into the environment in sufficient quantity (Garavaglia and Caramuscio 1994).

The compounds containing major elements in fly ashes are mostly the products of thermal transformation of minerals presenting in feed coals (Mattigod et al. 1990).

Approximately 95% of the ash is composed of inert mineral oxides, such as oxide of Si, Al, Fe, and Ca (ACAA 2003). A lesser amount of other constituents, such as S, Na, Mg, Mn, K, Sr, Ti also present as minor elements (Kim and Kazonich 2004).

Trace elements in fly ash include As, B, Ba, Be, Cd, Cu, Hg, Mo, Ni, Pb, Sb, Se, V and Zn (Kim and Kazonich 2004). The distribution of trace elements varies greatly in coal from different areas and even in a single coal seam (Kim 2002). Rousseau et al. (1997) identified three mechanisms involved in the distribution of trace elements in fly ash particles: (1) trace elements that remain associated with unaltered mineral phases; (2) minerals containing trace elements that were dissolved in larger particles; and (3) volatile trace elements reacted with molten fly ash particles. Trace elements, though found in a relatively small quantity in fly ash, are of important interest for the environmental and health concerns due to their toxicity, potential accumulation, and persistence when released into the environment (Fytianos et al. 1998).

The detection of all trace elements as well as the evaluation of environmental emissions is complicated by the large number of compounds contained in ashes and the various chemical forms of the elements (Tsiridis et al. 2004). The potential impact for health and the environment of heavy metals in ash depends on the concentration as well as the chemical properties (solubility, toxicity and volatility), which are a function of speciation in the ash (Kim 2002).

2.1.4 Fly Ash Classification

According to ASTM C 618, fly ashes are classified into two classes, Class C and Class F, based on the chemical composition and physical properties of the fly ash. Table 2.2 describes the chemical requirements specified for Class C and Class F. Class C is produced from burning lignite and sub-bituminous coals that contain a high quantity of calcium carbonate (CaCO3), resulting in an abundance of calcium ash (Table 2.3). The

calcium in the ash, reported as lime (CaO), reacts with water and yields cementitious products similar to those produced from the hydration of Portland cement. Consequently, Class C ash is considered to be a self-cementing fly ash.

Class F ash is derived from burning bituminous and anthracite coals that contain lower concentration of calcium compounds. The hydration products produced from Class F fly ash possess little or no self-cementing characteristics. When Class F is used in civil engineering applications, activators, such as lime, must be added to produce cementitious products.

Fly ashes that do not meet the criteria for Class C or Class F are referred to as "off-specification" fly ashes. High unburned-carbon fly ash is one kind of off-specification ash produced from power plants that employ low-NOx burners and selective catalytic and noncatalytic reduction systems in the coal combustion furnaces. The unburned carbon in the fly ash renders it unsuitable as a Portland cement admixture and affects construction-related applications. Therefore, the majority of high carbon fly ash is disposal in landfill (ACAA 2003).

Studies of the unburned carbon in fly ash have been conducted to gain more understanding about this byproduct and search for the potential utilization of high-unburned-carbon fly ash. Zhang et al.(2003) report that the composition and loss of ignition (LOI) vary from one sample to another ranging from of 32% to 86% by weight. The fly ash they studied consisted primarily of carbon and trace amounts of hydrogen, nitrogen, sulfur and oxygen. Three types of carbon were found in the fly ash, including inertinite, isotropic coke, and anisotropic coke. The anisotropic coke is a dominant carbon component in unburned fly ash (Baltrus et al. 2001), whereas isotropic coke is typically found in precursors for activated carbon.

2.2 Soil Stabilized with Fly Ash

Soil stabilization is defined as the changing of any physical or chemical properties of soil to improve engineering performance. Stabilization is usually done by mechanical, hydraulic, electrical, thermal, or chemical methods (Arman and Munfakh 1970). Using fly ash in soil stabilization for highway construction is a chemical method that involves mixing fly ash and soil with water to improve the engineering properties of materials. The engineering properties that determine the performance properties of highway materials are strength, durability, stiffness, compressibility, and hydraulic conductivity (Turner 1997).

Several chemical reactions occur when soil is stabilized with fly ash. Calcium oxide (CaO) in the fly ash undergoes pozzolanic reactions with silica and alumina to form calcium silicate gels and calcium aluminate gels, both of which are cementitious compounds (Turner 1997). These compounds bind the mineral solids together (Senol et al. 2002), which provides the long-term strength gain of stabilized mixtures (Turner 1997, Dermatas and Meng 2003). The strength and durability are directly related to the quantity of cementitious compounds formed by this pozzolanic reaction (Terrel et al. 1979).

The pozzolanic reaction of soil stabilized with fly ash occur in the manner similar to the hydration of Portland cement, but can occur more slowly and may require more time for hydration (Arman and Munfakh 1970). The simplified representation of pozzolanic reactions is demonstrated as follows:

$$CaO + H2O \rightarrow Ca(OH)2$$
 (2.1)

$$Ca(OH)_2 \rightarrow Ca^{2+} + 2[OH]^-$$
 (2.2)

$$Ca^{2+} + 2[OH]^{-} + SiO_2(clay silica) \rightarrow CSH$$
 (2.3) (silica) (gel)

$$Ca^{2+} + 2[OH]^{-} + Al_2O_3$$
 (clay alumina) \rightarrow CAH (2.4) (alumina) (gel)

where C = CaO, $S = SiO_2$, $A = Al_2O_3$, and $H = H_2O$. When Class F fly ash is used, addition of lime is required to provide CaO for the reaction to proceed.

In addition to the primary reaction of CaO with alumina and silica compounds from the fly ash, CaO may also react with the fines in the material being stabilized. The reactions include cation exchange, flocculation-agglomeration, and soil-lime pozzolanic reaction (Terrel et al. 1979). In cation exchange reaction, divalent calcium (Ca²+) ions from the fly ash or lime compete and replace univalent ions on clay particle, such as sodium (Na+), potassium (K+), and hydrogen (H+), providing a stronger attraction between clay particles. Soil particles then form clumps and become a larger aggregate through a flocculation-agglomeration reaction. Cation exchange and flocculation-agglomeration reactions occur rapidly when soil and fly ash are initially mixed, which contribute to the initial strength gain and a reduction in the plasticity of the soil. The reduction of plasticity improves workability (Terrel et al. 1979).

Additional cementation occurs through soil-lime pozzolanic reactions when CaO reacts with silica and alumina in soils. Possible sources of silica and alumina in typical fine-grained soils are clay minerals, quartz, feldspars, micas, and other similar silicate or alumino-silicate materials. The extent of soil-lime pozzolanic reactions is greatly influenced by, and sometimes is inhibited by certain soil properties and characteristics, such as soil pH, organic carbon, clay mineralogy, silica-alumina ratio, etc (Terrel et al. 1979).

2.3 Leaching of Elements from Fly Ash

Because fly ash contains toxic trace elements, the reuse or disposal of fly ash can be a potential risk to the environment (Theis and Richter 1979, Adriano et al. 1980,

Fruchter et al. 1990, Garavaglia and Caramuscio 1994, Georgakopoulos et al. 2002). Understanding the leaching behavior and mechanisms for fly ash is important for proper assessment of reuse applications.

2.3.1 Controlling Release Mechanisms

Leaching is the process by which the constituents in the solid phase are released into the water phase (van der Sloot et al. 2003). The controlling release mechanisms can be described as either equilibrium control or kinetic (mass-transfer rate) control (Reardon et al. 1995, van der Sloot et al. 1996, Kosson et al. 2002). Distinguishing these two mechanisms is important when defining potential controlling mechanisms occurring in the conditions under consideration (Kosson et al. 2002) and for the proper impact assessment from leaching (van der Sloot et al. 1996).

Equilibrium-controlled release occurs when percolation through the waste occurs slowly enough so that an equilibrium condition can exist between the solid phase and the water phase. Kinetic-controlled release occurs if the flow is predominantly at the exterior boundary of waste materials or the flow rate is high relative to the rate at which mass is released to the percolating water (Kosson et al. 2002). Equilibrium-controlled release is typically associated with chemical processes, such as dissolution of minerals, and adsorption, whereas kinetic-controlled release is associated with physical transport processes including advection, diffusion, and surface wash-off (van der Sloot and Dijkstra 2004).

Several leaching studies have identified two key mechanisms controlling the release of constituents from combustion residues and leachate composition: solubility control and sorption control (Fruchter et al. 1990, Kosson et al. 1996, Dijkstra et al. 2002, Mudd et al. 2004, van der Sloot and Dijkstra 2004, Wang et al. 2004). However, physical transport processes have to take into account besides the chemical processes when

assess the distribution of contaminants in field situation (Dijkstra et al. 2002). Typically, the liquid-solid partitioning equilibrium is governed by the aqueous solubility as a function of pH for many major elements, whereas sorption processes dominates for minor and trace elements (Kosson et al. 2002).

2.3.1.1 Solubility Control

Solubility control occurs when the solution in contact with the solid is saturated with regard to the constituent species of interest (Kosson et al. 1996) and is generally associated with the dissolution of metal oxides present in the solid, such as aluminum oxide, iron oxide, and zinc oxide (Iyer et al. 1999, van der Sloot and Dijkstra 2004). These mineral and glass phases are unstable when water is added to fly ash. They dissolve and become more stable hydrous alumiosilicate phases (Reardon et al. 1995). The dissolution of mineral phases can occur partially or completely depending on the solubility of each phase and factors, such as pH, redox condition, and ionic strength (Kirby and Rimstidt 1994, Fleming et al. 1996, Mudd et al. 2004).

Compounds have relatively solubility, fly ash that low rapid dissolution/precipitation kinetics, and are present in large quantities control the concentrations of their released constituents in leachates (Murarka et al. 1992). Generally, the major constituents in fly ash leachate are predominantly controlled by the dissolution and/or precipitation of the minerals containing these elements (Langmuir 1997). The dissolution of abundant elements can successively affects the release behavior of trace metals because the leaching of trace element is greatly influenced by the impact of geochemically abundant elements on the leachate chemistry (Kirby and Rimstidt 1994).

Solubility has been reported as a leaching controlling process for many elements.

Roy (1984) indicates that concentrations of major elements (Al, Ca, Fe and Si) in fly ash

leachates are controlled by the solubility of anhydrite, mullite, aluminum and iron hydroxides. Fruchter (1990) studied leaching in the field using a large-scale fly ash lysimeter and reported that the release of Al, Ba, Ca, Cr, Cu, Fe, S, Si and Sr was solubility-controlled. Garavaglia and Caramuscio (1994) also report solubility-controlled leaching for both major and trace elements (Al, Ba, Ca, Cr, Cu, Fe, Mg, Mn, Ni, Pb, S, Si, Sr and Zn) in a lysimeter study. Kirby and Rimstidt (1994) indicate that relatively soluble gypsum (CaSO₄·2H₂O), anhydrite (CaSO₄), and calcite (CaCO₃) are the major sources of Ca²⁺ in solution and contribute to the majority of the observed electrical conductivity. Reardon et al. (1995) report solubility control for Ca, Sr, SO₄²⁻, Al, Si, As(V), and Se in fly ash leachates.

2.3.1.2 Sorption control

Sorption processes control the release of elements that exhibit sorptive affinity to the active sites on the solid surface. Trace metals are likely controlled by sorption processes on sorption site surfaces, such as oxides, oxyhydroxides, organic matter, and clay (McBride 1994). Positively charged ions (such as Cu²⁺) that are not controlled by the dissolution of minerals are often controlled by the adsorption onto the sorption sites available on the solid surface, such as metal oxides and organic matter (van der Sloot and Dijkstra 2004). Oxides are abundant in fly ashes, and about 30-40% of the oxide content in fly ash consists of aluminum and iron oxides (Fan et al. 2005). Many trace metals in fly ash are associated with either iron aluminum or manganese oxide on the fly ash (Theis and Wirth 1977a), which have a high affinity for trace metals (Jenne 1968).

Unburned carbon in fly ash is also an important factor affecting sorption of heavy metals by fly ash. The high specific surface area of carbon provides sorption sites for some trace metals, such as Cu (II) (Lin and Chang 2001) and Hg (Hwang et al. 2002). The trace metals sorbed by carbon have been found in higher amount than those in

mineral phases (Lin and Chang 2001, Hwang et al. 2002). Under certain conditions, unburned carbon has proven to have a sorption capacity for Hg equal or better than commercial activated carbon (Hwang et al. 2002).

The adsorption of ions onto active sites can be either non-specific adsorption, specific adsorption, or both. Non-specific adsorption involves electrostatic attraction where ions are adsorbed to positively or negatively charged-sites by Coulombic forces (attraction or repulsion). Specific adsorption occurs when short-range interactions between ions and the interphase become important. Ions penetrate into the inner layer and may come into contact with the surface. Specific adsorption can occur through the exchange of an electron, such as ligand exchange reaction (Xu et al. 2001).

The arsenate ion (H₂AsO₄) leached from coal fly ash is an example of an ion that can be specifically and/or non-specifically adsorbed onto Al₂O₃ and/or Fe₂O₃. In addition to solid phase adsorption, dissolved arsenate ion can also be adsorbed by the dissolved metal hydroxide in the aqueous phase. Leaching of elements associated with both dissolution/precipitation of metal oxides, such as Fe₂O₃ and Al₂O₃, and adsoption/desorption of dissolved arsenate ions onto the relevant metal oxides and hydroxides in the leaching system (Xu et al. 2001).

2.3.2 Factors Affecting Leaching

The rate and extent at which constituents are released from solids is influenced by chemical and physical properties of the material under consideration, characteristics of environment where leaching takes place, and the chemistry of the constituents of interest (Kida et al. 1996, van der Sloot et al. 2003, van der Sloot and Dijkstra 2004). In addition, the concurrent release or the presence of other constituents, such as other ions and dissolved organic carbon, can affect leaching by modifying the composition and

characteristics of the solution as well as the liquid-solid partitioning equilibrium (Kosson et al. 2002).

2.3.2.1 pH

The pH of the material and the pH of the environment are key factors affecting the release of many constituents for various kinds of materials, especially for those whose release are solubility controlled or sorption controlled. pH has a strong influence because dissolution and sorption processes are pH dependent (van der Sloot and Dijkstra 2004).

The pH at which leaching occurs is affected by the pH of the material, the pH of the environment, and the acid-base neutralization capacity of the material. The acid-base neutralization capacity determines how the pH changes over time under influence of environment factors (van der Sloot and Dijkstra 2004).

Leachate pH generally increases as the fly ash content increases (Bin-Shafique et al. 2002, Sauer et al. 2005) due to dissolution of CaO (Elseewi et al. 1980, de Groot et al. 1989, Fytianos et al. 1998, Ugurlu 2004). Thus CaO content is a key factor determining the acid-base characteristic of fly ash (de Groot et al. 1989). However, Theis and Wirth (1977a) found that the leachant pH may become either basic or acidic when the fly ash content in the soil-fly ash mixture is increased. Factors that are believed to be responsible for this alteration are amorphous iron that is associated with the acid content, and soluble calcium that represents the alkaline component of fly ash.

The change in pH affects the release of heavy metals from fly ash by (1) increasing of dissolution and/or desorption of metal-bearing mineral phases under acidic conditions (Edil et al. 1992, Fleming et al. 1996, Sauer et al. 2005); or (2) diminishing leaching due to precipitation and/or an increasing of partitioning into a solid phase at

higher pH or under alkaline conditions (Theis and Richter 1979, Brunori et al. 1999, Sauve et al. 2000, Bin-Shafique et al. 2002, Wang et al. 2004).

(1) Effect of pH on solubility

Low pH generally favors the leaching of many metals from fly ashes (Fleming et al. 1996, Rao et al. 2002). Leachability of metals (such as Cd, Cr, Zn, Pb, Hg and Ag) were also enhanced at the lower pH when an intensity of acid increased (Kirby and Rimstidt 1994, Fleming et al. 1996). However, the alkaline nature of the ashes can diminish the release of metals from many coal fly ashes (Drakonaki et al. 1998).

The release of metals due to dissolution of metal-bearing mineral phases under acidic conditions is attributed to the attack of hydrogen ion on the bonds of mineral oxides and other phases. The rate and concentration of leached metals are a function of the original abundance of metal-bearing mineral oxides, the oxide mineralogy of the ash, the spatial distribution of the oxides within ash particles, and the physical properties of ash particles (e.g. porosity) (Fleming et al. 1996).

When a solid oxide and hydroxide is in equilibrium with free ions in solution, the solubility is decreased linearly with increasing pH represented by decreasing in free metal-ion concentration [Me^{z+}] in solution (Figure 2.2). However, this log[Me^{z+}]-pH diagram assumes that only uncomplexed species of metal ions and hydroxide ions are present. The occurrence of hydroxo-metal complexes in equilibrium with solid has to take into account for evaluation of complete solubility (Stumm and Morgan 1996).

In addition, the change in solution pH highly affects which solid phases control the release of elements. For instance, Al³⁺ activities in leachate from fly ash and flue gas desulfurization sludge are controlled by the solubility of AlOHSO₄ at low pH, by amorphous Al(OH)₃ at midrange pH (~6-9), and by gibbsite at higher pH (Mattigod et al. 1990).

Under alkaline conditions, the leachability of many metals decrease as a result of increasing precipitation and/or adsorption (Theis and Richter 1979, Mizutani et al. 1996). Divalent cations can react with hydroxide ion (OH') and precipitate as metal hydroxides at high pH (Mizutani et al. 1996). Precipitation at high pH can completely remove Cu(II), Ni(II), Zn(II) and Pb(II) (Ricou et al. 1999). In contrast, amphoteric metals, such as Pb, Cr, Zn and Cu, can readily dissolve in leachate under both acidic and extremely alkaline conditions (Lim et al. 2004) and form complex ions and solutes (Mizutani et al. 1996). For example, the leaching test conducted by Lim et al. (2004) on clay-amended with combustion fly ash showed that amphoteric metals were least mobile at pH between 9 and 10 and their concentration increased significantly when the pH was outside this range.

(2) Effect of pH on sorption

Adsorption-desorption mechanisms play a significant role in the release of heavy metals from fly ashes when the equilibrium concentration of metals is far below the saturation concentration. Key factors affecting metal partitioning in fly ash include pH and surface physical-chemical characteristics of fly ash, including surface site densities, acidity constants, surface electrical characteristics, specific surface area, metal binding capacities, and metal binding strength (Wang et al. 2004).

Solution pH affects sorption on metal oxides by influencing the solid-phase surface and the speciation of the adsorbate in solution (Riemsdijk and Hiemstra 1993). Metal oxide or hydroxide surfaces exhibit an amphoteric behavior of which the surface can be either positively charged or negatively charged depending on pH of the system. A change in the surface charge of the reactive solid phases results in a change in electrostatic repulsion or attraction that affects metal adsorption. The pH at which the

mineral surface is neutral or uncharged is called the *point of zero charge (ZPC)* (Riemsdijk and Hiemstra 1993).

Surface charge of oxides, hydroxides, phosphates, and carbonates is established mainly by ionization of surface groups. Typically, the surface of minerals is positively charged at low pH and negatively charged at high pH (Figure 2.3). In case proton is only cation in the system, the positively charged is attributed to protonation, whereas the negatively charges is due to deprotonation. An example of the pH-dependent surface charge of a silicate with increasing of pH can be described as SiOH₂⁺, SiOH, and SiO-(Langmuir 1997).

For fly ash, Wang et al. (2004) found that the surface of fly ash is positively charged when the solution pH is less than pH_{zpc} and negatively charged when the solution pH is higher than pH_{zpc} (Figure 2.4). Sorption of metals (Cd, Cr, Cu, Ni and Pb) increased with an increase in pH as (Figure 2.5). All metals they studied were almost completely removed from solution for pH greater than 8 (Wang et al. 2004).

2.3.2.2 Reduction/Oxidation

The chemical form is important affecting leaching behavior. Metals may be present in an oxidized or reduced form depending on the redox state of the metal and the environment. For instance, chromium may be present as CrO_4^{2-} or Cr^{3+} (van der Sloot and Dijkstra 2004).

The redox condition of a solution is often reported in term of the redox potential (Eh), which indicates the tendency of a chemical species to accept or transfer electrons (Stumm and Morgan 1996). Reducing conditions, indicated by low or negative Eh, have been reported for leachate from alkaline fly ash (Garavaglia and Caramuscio 1994). However, the redox potential in coal waste field disposal sites have been reported vary widely from very reduced condition for flue gas desulfurization (FGD) disposal site (EPRI

1989), to very oxidized condition in a fly ash field lysimeter containing chrome (Fruchter et al. 1990).

Electrochemical processes influence metal speciation and redox behavior by modifying the nature of the metal itself, or by conversion of other species within the environment (Pohland et al. 1993). Many elements (e.g. As, Cr, Cu, Fe, Hg, Mn, Mo, Se, U, V and the actinide elements) may exist in more than one oxidation state (Davis et al. 1993), and oxidation state can dramatically affect solubility, toxicity, reactivity, and mobility (Fish 1993). For example, leachability and mobility can differ orders of magnitude under oxidizing conditions and reducing conditions (Davis et al. 1993, van der Sloot et al. 1994).

The effect of redox condition on leachability varies depending on the chemical species. Leaching of some metals (e.g. As, V, Fe, and Pb) increases significantly under reducing conditions, whereas leaching of other metals (e.g. Cr) increases under oxidizing conditions (Dusing et al. 1992). Other metals (e.g. Mo) are hardly affected under reducing environment (van der Sloot 1991).

2.3.2.3 Ionic Strength

lonic strength of a solution influences both dissolution (van der Sloot and Dijkstra 2004) and sorption of heavy metals (Impellitteri et al. 2001). The interaction of charged particles in solution deviates particles from ideal behavior and affects the "effective concentration" or "activities" of particles for the reaction (Stumm and Morgan 1996, Langmuir 1997). The intensity of the interactions of the charged particles in solution depends on the charges of the ions and the total concentrations of ions in solution. These effects are embodied and expressed as ionic strength (Langmuir 1997). Since the solubility equilibrium is calculated from the "effective concentration" of each species in solution, the solubility equilibrium is strongly influenced by ionic strength (Stumm and

Morgan 1996). Generally, higher ionic strength promotes leaching of contaminants (van der Sloot and Dijkstra 2004).

In contrast, an increasing in ionic strength decreases sorption of cations in soil systems, which is attributed to a decreasing in thickness of the reactive layer for cation sorption (Impellitteri et al. 2001). As reported by Egozy (1980), Co distribution coefficients in soil decreased as ionic strength increased.

2.3.2.4 Presence of Other Chemical Species

The release of contaminants from materials can be influenced by the presence of other chemical species, such as inorganic compounds, organic compounds, and humic substances (van der Sloot 1996). Most trace metal and many major elements are charged species which may react with inorganic or organic ligands to form various soluble complexes (Riemsdijk and Hiemstra 1993, Stumm and Morgan 1996).

Ligands are anions or molecules with which cations form a complex compound. Some common ligands found in natural water include anions (HCO₃⁻, CO₃²⁻, CI⁻, SO₄²⁻, F⁻, HS-/S²⁻), organic acids, and particle surface groups (Stumm and Morgan 1996). Complexation can increase the solubility of a mineral, which results in a higher total concentration of the species of interest in solution than would occur without complexation (Langmuir 1997). For example, total calcium concentration that is controlled by calcite solubility, an example of complexation effect, can include the complexes CaSO₄^o and CaHCO₃⁺ besides Ca²⁺ if sulfate and bicarbonate are present in a significant amount (Langmuir 1997).

Adsorption of cations or anions can be either enhanced or diminished when ions are present in complex forms rather than as free ions (Langmuir 1997). According to Riemsdijk (1993) the presence of a soluble metal complex frequently reduces metal

adsorption because metal complexes have much lower affinity for reactive surfaces on solids relative to free metal ions.

Organic matter can have a significant impact on total metal concentration and metal mobility (Kinniburgh et al. 1999, Zhou and Wong 2003). Soil organic matter is generally referred to as humus (Stevenson 1994), which consists mainly (70%) of humic substances (humic acids and fulvic acids) (Bohn et al. 2001). Humic substances extracted from soil are frequently more hydrophobic and higher in molecular weight than those of aquatic humic substances. These high molecular weight substances are less soluble and strongly adsorbed to mineral surfaces and therefore are expected to be less mobile in the environment compared to hydrophilic and low molecular weight humic substances (Kretzschmar and Christ 2001).

The major metal binding sites in humic and fulvic acids are carboxylic (COOH) and phenolic groups (OH). Other lesser abundant functional groups, such as N- and S-containing groups, may also be important for metal binding (Kinniburgh et al. 1999). Hydrogen ions dissociate from these reactive groups when humic substances are dissolved in water, which contributes to negatively charged sites for metal-binding (Stevenson 1982, Bohn et al. 2001). The magnitude of dissociation depends on the pH (Kinniburgh et al. 1999, Bohn et al. 2001) and electrolyte concentration (Kinniburgh et al. 1999).

Formation of complexes with organic matter and monovalent cations (e.g. Na⁺, K⁺) is a cation exchange reaction that forms salts (Stevenson 1982) and the bonding is primarily coulombic or electrostatic (Bohn et al. 2001). In contrast, multivalent cations (e.g. Cu²⁺, Zn²⁺, Mn²⁺, Co²⁺) form coordinate linkages with organic molecules with strong covalent bonds (Stevenson 1982).

Two different effects have been identified regarding the solubility and mobility of metals in the presence of organic matter: (1) increased metal solubility through binding

with water-soluble organic matter (Stevenson 1982, McCarthy and Zachara 1989, Kinniburgh et al. 1999, Bohn et al. 2001), (2) immobilization through the formation of insoluble complexes (Stevenson 1982) or through sorption (Stevenson 1982, Kinniburgh et al. 1999, Zhou and Wong 2003).

Humic and fulvic acids form both soluble and insoluble complexes with multivalent cations depending on the degree of saturation and the properties of organic compounds. (Stevenson 1982). Divalent and polyvalent cations (e.g. Fe²⁺, Cu²⁺, Zn²⁺) form soluble complexes with various low molecular weight and water-soluble components of organic matter, such as fulvic acids. The complexation shields the cations from hydrolysis and precipitation reactions, which results greater water solubility (Bohn et al. 2001). In contrast, the insoluble salts of divalent and trivalent cations can form when cations bind with high molecular weight and hydrophobic humic acids (Bohn et al. 2001). Immobilization of metals by sorption process can occur through direct exchange at the clay-organic interface. Soluble complexes can become associated with mineral surfaces through adsorption as well (Stevenson 1982).

Several studies have reported that leaching of metals is facilitated by the presence of dissolved organic matter for many cations [Cu (Jackson et al. 1999, Meima and Comans 1999, Meima et al. 1999, Ashworth and Alloway 2004), Ni (Ashworth and Alloway 2004), Cr (Jackson et al. 1999), Zn (Boyd and Sommers 1990)], and some oxyanions [Mo, Se, As (Jackson et al. 1999)].

The liming effect associated with fly ash, which causes an increasing in pH, has been shown to reduce the availability of trace metals in fly ash-sewage sludge mixtures (Li and Shuman, 1997) and soil-fly ash mixtures (Bin-Shafique et al. 2002). Solubility of metals is diminished at high pH due to adsorption and precipitation reactions. However, complexation with soluble organic matter may maintain cationic species in the solution (Jackson et al. 1999, van der Sloot et al. 2003). Different organic compounds derived

from different waste can affect the metal solubility. The metal solubility can be enhanced when fly ash is mixed with organic waste containing more soluble organic matter, such as poultry litter, in comparison to sewage sludge (Jackson et al. 1999).

Table 2.1. Thermal transformation of major inorganic compounds in fly ash.

Mineral in coal*	Transformation products in fly ashes	
Phyllosilicates	Glass, Mullite (Al ₆ Si ₂ O ₁₃), Quartz (SiO ₂)	
Quartz	Glass, Quartz (SiO ₂)	
Pyrite (FeS ₂), Siderite (FeCO ₃), Iron sulfates	Hematite (Fe ₂ O ₃), Magnetite (Fe ₃ O ₄)	
Calcite (CaCO ₃)	Lime (CaO)	
Dolomite [CaMg(CaO ₃) ₂]	Lime (CaO), Periclase (MgO)	
Gypsum (CaSO ₄ .2H ₂ O)	Anhydrite (CaSO ₄)	
Ankerite [CaMg _x Fe _(1-x) (CO ₃) ₂]	Calcium ferrite (CaFe ₂ O ₄), Periclase (MgO)	

^{*}Iron oxides, feldspars, and anhydrite do not undergo phase changes during combustion (Mattigod et al. 1990).

Table 2.2. Chemical Requirements for Class F and Class C Fly Ash in ASTM C618.

Chamical Paguiraments	ASTM Requirements	
Chemical Requirements	Class F	Class C
$SiO_2 + Al_2O_3 + Fe_2O_3$, min (%)	70	50
SO ₃ , max (%)	5	5
Moisture Content, max (%)	3	3
Loss on Ignition, max (%)	6	6

Table 2.3. Typical Chemical Composition of Fly Ash (ACAA 2003).

Compounds	Fly Ash Class F	Fly Ash Class C
SiO ₂	55	40
Al ₂ O ₃	26	17
Fe ₂ O ₃	7	6
CaO (lime)	9	24
MgO	2	5
SO ₃	1	3

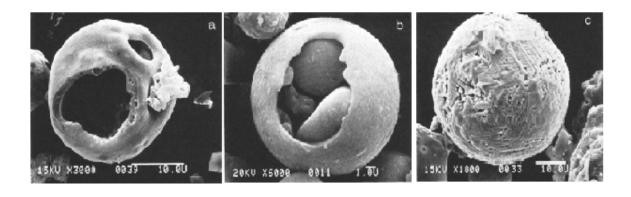


Figure 2.1. Typical morphology of fly ash particles (a) cenospheres; (b) plerospheres; and (c) magnetite spheres (Mattigod et al. 1990).

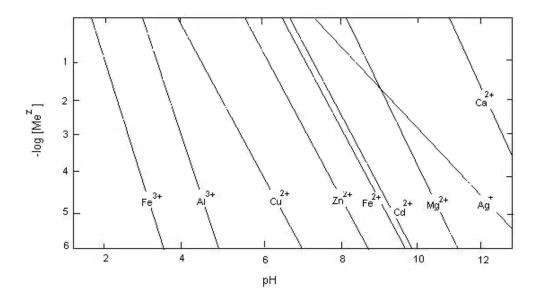


Figure 2.2. Free metal-ion concentration as a function of pH (Stumm and Morgan 1996).

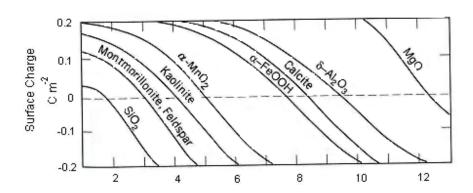


Figure 2.3. Surface charge of some minerals as a function of pH (Stumm and Morgan 1996).

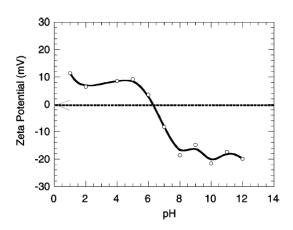


Figure 2.4. Zeta potential of fly ash as a function of pH for ionic strength = 0.01 M (NaCl)

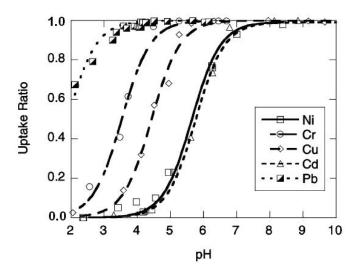


Figure 2.5. Uptake ratio (percentage) of metals adsorption onto fly ash as a function of pH (Wang et al. 2004).

SECTION 3

LEACHATE CHARACTERISCTICS AND LEACHING BEHAVIOR OF SOILS STABILIZED WITH FLY ASH

Soft fine-grained soils, especially silts and clays with high organic content, are generally unsuitable for supporting civil works, such as roads or buildings. In areas where organic soils exist, they generally are removed and replaced with a stronger material or stabilized in situ using physical or chemical methods to form a strong platform to support construction (Hampton and Edil 1998, Edil et al. 2002). Research has shown that coal fly ashes can be effective in stabilizing inorganic and organic clays, providing significantly improved strength, durability, and stiffness (Turner 1997, Acosta et al. 2003). Accordingly, in situ soil stabilization with fly ash has become a practical and economical solution for soil stabilization, especially in highway construction where evacuation and replacement of soft subgrades incurs substantial construction cost and time. However, because fly ash contains toxic trace elements, the use of fly ash in roadway construction presents a potential risk to the environment (Theis and Richter 1979, Adriano et al. 1980, Fruchter et al. 1990, Garavaglia and Caramuscio 1994, Georgakopoulos et al. 2002).

The leaching behavior of trace elements from soil-fly ash mixtures has received more attention in recent years (Creek and Shackelford 1992, Edil et al. 1992, Heebink and Hassett 2001, Bin-Shafique et al. 2002, Sauer et al. 2005, Goswami and Mahanta 2007). However, none of the past studies has investigated how the leaching characteristics and behavior of different soil-fly ash mixtures varies with pH, even though pH is one of the most crucial parameters governing the leaching of constituents from the solid phase into solution. Understanding the pH-dependent leaching behavior and

mechanisms controlling leaching of major and trace elements from soil-fly ash mixture is important for assessing the environment impacts associated with using fly ash in soil stabilization.

pH-dependent leaching tests have been used to investigate leaching of major and trace elements from various solids, including fly ash (Talbot et al. 1978, Garavaglia and Caramuscio 1994, Kosson et al. 1996), stabilized waste, construction materials, and soils (van der Sloot et al. 1996), steel slag (Apul et al. 2005), municipal solid waste incineration (MSWI) ash, and bottom ash (Kosson et al. 1996, Dijkstra et al. 2002, 2006). The test provides information on leaching characteristics and leaching behavior that is needed for geochemical modeling to identify mechanisms controlling leaching of trace elements and to predict aqueous concentrations in leachate (Dijkstra et al. 2002, Dijkstra et al. 2004, Apul et al. 2005, van der Sloot et al. 2005).

In this study, a pH-dependent leaching test was used to investigate the leaching behavior of soil-fly ash mixtures. The study focused on Al, As, Ba, Ca, Cd, Cu, Cr, Fe, Mg, Se, Sr, and Zn. Tests were conducted on a range of soils and fly ashes used for soil stabilization in roadway construction projects in Wisconsin and Minnesota. The soils included organic clay, clay, silt, and sand, whereas the fly ashes included Class C and off-specification high-carbon fly ashes.

3.1 Materials

3.1.1 Fly Ashes

Three fly ashes were used in this study: Dewey, Presque Isle, and Columbia fly ash. These fly ashes were selected to represent differences in composition and properties. Dewey fly ash is produced from the combustion of sub-bituminous coal by Alliant Energy in Cassville, WI, Presque Isle (PI) fly ash is a byproduct from burning a

bituminous coal by WE Energy in Marquette, MI, and Columbia fly ash is derived from burning sub-bituminous coal by Alliant Energy at Columbia Power Station in Portage, WI. Table 3.1 presents information on each fly ash, including type of coal and source, collection method, and type of storage and boiler used at the power plants.

Dewey and Presque Isle fly ashes are referred to as 'off-specification' fly ashes because their composition and properties do not meet the criteria for Class C or Class F ash in ASTM C 618 (Table 3.2 and Table 3.3). Dewey has a granular texture and dark grey color, whereas Presque Isle is finer and has a black color. A dark grey to black color is typically associated with elevated unburned carbon represented by a high loss on ignition (LOI) (ACAA 2003). Both Dewey and Presque Isle fly ash have high LOI (49.1% for Dewey; 32.4% for Presque Isle), whereas the LOI of Columbia fly ash is much lower (0.98%). The high LOIs of Dewey and Presque Isle fly ash exceed maxima for Class C and F, rendering both fly ashes as "off-specification" quality. Dewey and Presque Isle fly ashes are alkali materials possessing a pH of 10.41 and 11.68, respectively.

The chemical composition of Columbia fly ash meets the Class C criteria. The powdery Columbia fly ash has a light yellow color, which is attributed to the high CaO content of the ash (ACAA 2003). The high CaO content also provides Columbia fly ash with strong cementing characteristics. Columbia fly ash contains the lowest loss on ignition of the ashes that were tested (less than 1%), and is highly alkaline (pH 12.55).

3.1.2 Soils

Four fine-grained soils and one sand were used in this study: Lawson, Kamm, Red Wing, MnRoad, and Portage sand. The soil sampling locations are illustrated in Figure 3.1. Lawson is a highly plastic organic clay encountered during highway construction near Hwy 11 in Green County, WI (Sauer 2006). Kamm clay is light brown

moderately plastic clay that was obtained from McFarland, WI. Red Wing silt is from the city of Red Wing in southeastern Minnesota. MnRoad clay is from the MnDOT experimental facilities north of Minneapolis, Minnesota on Interstate 94. Red Wing silt and MnRoad clay have low plasticity. Portage sand is uniformly graded silica sand from Portage, WI. Classifications and general properties of the soils are shown in Table 3.4.

Organic matter contents in soils were determined using ASTM D 2974. As shown in Table 3.4, Lawson soil has the highest organic matter (6.3%), which is consistent with its classification as organic soil. Kamm clay (2.0%), Red Wing silt (1.2%), and MnRoad clay (1.5%) have three to four times lower organic matter content than Lawson soil. The sand (control material) has no measurable organic matter.

Cation exchange capacity (CEC) of the fine-grained soils was determined using the ammonium acetate buffer method (Lavkulich 1981). A 10.0-g sample of soil was tumbled in 40 mL of neutral (pH 7) 1 M of NH₄OAc solution at 30 rpm for 5 min. After mixing, the slurry was allowed to equilibrate for 24 h in NH₄OAc solution and then tumbled again at 30 rpm for 15 min. The slurry was then vacuum filtered through Whatman No. 42 filter paper. Residual ammonium was removed by rinsing the soil with three 40-mL portions of isopropanol. The ammonium (NH₄⁺) was then extracted with four 50-mL portions of 1 M KCl. Concentration of NH₄⁺ in the extract was determined using HACH Method 10031 (salicylate method) with a Spectronic 20 Genysys spectrophotometer. CEC was calculated using the concentration of NH₄⁺ in the extract.

CEC of the four fine-grained soils and the sand are in Table 3.4. The CEC is highest for the highly plastic Lawson soil (45 cmol_/kg), intermediate for the moderate to low plasticity Kamm clay (25 cmol_/kg) and MnRoad clay (19 cmol_/kg), and lowest for the Red Wing silt (8 cmol_/kg). The CEC for some sorbing minerals in soils are strongly pH dependent (McBride 1994, Langmuir 1997). However, the majority constituent in all

soils investigated is montmorillonite, which is less or independent of pH (Langmuir 1997).

Total elemental analysis of each soil and fly ash was determined by digestion using US EPA Method 3050B. The method does not ensure total digestion, but does dissolve almost all elements that are environmentally available except those bound in the silicate structure (USEPA 1996). Dry soil or ash was refluxed with 70% HNO₃ at 95 °C ± 5 until the reaction was complete. After digestion, the digestate was filtered with Whatman No. 41 filter paper and analyzed using a Varian Vista-MPX inductively coupled plasma-optical emission spectrometer (ICP-OES) following US EPA Method 6010B. The Vista-MPX employs a megapixel charge coupled device (CCD) array and provides wavelength coverage between 175-785 nm. Calibration curves for the ICP were generated using multi-element standard solutions.

Quality control (QC) was conducted following measures described in Chapter 1 of US EPA SW-846 and the QC procedures outlined in US EPA Method 6010B. Continuing calibration verifications (CCV) and continuing calibration blanks (CCB) were analyzed immediately following calibration, after every 10 samples, and at the end of each sample run. A matrix-spike and sample duplicate were analyzed every 20 samples. Method blanks were also analyzed for each set of batch tests performed. CCVs were within 15% of expected values, CCBs were below detection limits, matrix-spikes had a recovery of 75-125% of the non-spiked matrix, and concentrations of sample duplicate were within 20% of the concentration in the original sample. The method detection limit (MDL) was determined for each analyte following the procedure in Appendix B of 40 CFR 136. The MDLs are reported in Appendix A.

The elemental composition of each fly ash is summarized in Table 3.5. The soils and fly ashes contain considerable amounts of major elements, including Al, Ca, Fe, K, Mg, Na, and P. The Red Wing and MnRoad soils contain greater amounts of Ca and Mg

than the Lawson and Kamm soils, which is likely associated with dolomite [Mg,Ca(CO₃)] and calcite (CaCO₃) in these soils (Table 3.6). Columbia fly ash, a Class C fly ash, has the highest amount of Ca, which is consistent with the results obtained from X-ray fluorescence spectrometry (XRF) (Table 3.3). Trace elements (As, Cd, Co, Cr, Sb, and Zn) in the soils vary from non-detect to contents comparable to those in the fly ashes. Among the three fly ashes, Presque Isle fly ash contains the least As, Cd, Co, Cr, Cu, Mn, Mo, Sr, and Zn.

3.2 Methods

3.2.1 Sample Preparation

All fine-grained soils were prepared by air-drying followed by crushing until the soil passed the No. 10 sieve (2 mm opening). The air-dried fine-grained soils were then ground again using a mortar and pestle to reduce the particle size into a fine powder. The sand was air dried, but was not sieved or crushed. Soil-fly ash mixtures were prepared by mixing the air-dried and crushed soil with 20% by weight fly ash and deionized (DI) water to achieve a target gravimetric water content of 25%. A study by Taştan (2005) found that the highest level of stabilization (strength and stiffness) of organic soil can be achieved when 20% fly ash is used. Each mixture was thoroughly blended, stored in sealed plastic bags, and allowed to cure in a 100% humidity room for 7 d prior to testing.

3.2.2 Acid-Base Neutralization Capacity (ANC)

An acid-base titration was used to estimate the acid or base needed to obtain the endpoint solution pH for each material. The test was conducted on slurries prepared with 8 g of dry solid and DI water at a liquid to solid (LS) ratio of 100. Aliquots of 2 M nitric

acid (HNO₃) or 1 M potassium hydroxide (KOH) were added to the slurry to adjust the pH in the range of 3 to 12. For each acid or base addition, the solution pH was measured after 15-20 min of stirring using a magnetic stirrer. The cumulative acid or base addition and the corresponding pH were recorded and a titration curve was created.

Kinetic batch experiments were conducted using the acid-base equivalences derived from the titration tests to determine whether the desired endpoint pH was obtained. The slurries were prepared with 40 g of dry material having a particle size < 2 mm at a LS ratio of 100. DI water was added into the bottle in combination with acid or base to obtain each desired endpoint pH from 3 to 12. After acid or base addition, the samples were thoroughly mixed in tumbler at 28 ± 2 rpm, with the solution pH being monitored hourly during the first 6 h and every 12 h afterwards until equilibrium was reached (indicated by pH change less than 0.5 pH units over 24 h).

Acid neutralization capacity (ANC) curves for the fly ashes from the titration tests and the kinetic batch tests are shown in Figure 3.2. ANC curves for other samples are in Appendix B. The acid-base addition derived from the titration test was insufficient to obtain the target endpoint pH in the batch test for any of the materials. Furthermore, the contact time to achieve equilibrium for the kinetic batch test is much longer than in the titration test. This observation is consistent with Hodgson et al. (1981), which reports that acid neutralization occurs slowly for fly ash. In the kinetic batch test, the solution pH changes over time, with more rapid changes occurring within the first 6 h as demonstrated in Figure 3.3. Similar trends were observed for all other materials (see Appendix C). Equilibrium was achieved in approximately 72 h for the soils and fly ashes and 48 h for the soil-fly ash mixtures. The soil-fly ash mixtures attained equilibrium faster than the fly ashes because of their lesser amount of fly ash (20% fly ash in the mixture) to neutralize.

These results indicate that the titration test can be used only as a preliminary guide to estimate the acid/base neutralization properties of soils and fly ashes. The contact time to achieve equilibrium at 72 hr and the quantities of acid-base addition obtained from the kinetic batch test were used for further leaching study as a function of pH.

Neutralization curves obtained from the batch test are illustrated in Figure 3.4 for the fly ashes and soils and Fig 3.5 for the soil-fly ash mixtures. Dewey and Presque Isle fly ash have a similar neutralization behavior, in which the solution pH decreases considerably as acid is added. However, Dewey has a slightly higher neutralization capacity than Presque Isle, which is consistent with its higher CaO and MgO contents (Table 3.3). In the pH range from 10 to 4, approximately 0.5 meq of acid was required to change 1 pH unit for 1 g of Dewey, but only 0.1 meq of acid was needed for Presque Isle. Among the three fly ashes, Columbia fly ash has the highest neutralization capacity due to its high CaO and MgO content.

All soils have narrow neutralization capacities of approximately 0.1 to 0.2 meq of acid/g solid to change up to 4 pH units in the pH range of 4-11 (Figure 3.4 b). However, Red Wing and MnRoad have a large buffer region under slightly acidic conditions (pH 5-6). They contain significant amounts of dolomite and calcite (Table 3.6) that can react with acid. Qualitative gas analysis obtained via gas chromatography (GC) showed that CO₂ was produced when acid was added into the slurry of the Red Wing and MnRoad soils in DI water. Alkalinity contributed by carbonate species is most likely responsible for pH buffering in this pH range.

The neutralization behavior of the soil-fly ash mixtures is influenced by the soil and the fly ash (Figure 3.5). The acid required to neutralize the alkalinity of the soil-fly ash mixtures falls between the acid required for neutralization of soils and fly ashes. A

range of 0.1-0.5 meq acid/g solid was needed to reduced pH from very alkaline (pH 11) to neutral (pH 7) for the soil-fly ash mixtures.

Some soils and fly ashes and soil-fly ash mixtures used in this study show an increase in neutralization capacity at pH < 6 (Figure 3.5), particularly, the mixtures with soil and fly ash having high neutralization capacity, including calcareous soils (Red Wing silt and MnRoad clay) and class C Columbia fly ash. Therefore, resistance to pH change at low pH region would be anticipated for acidic conditions.

3.2.3 Leaching as a Function of pH

Leaching tests were performed to investigate the release of major and trace elements for pH 3 to 13. This pH range represents exposure conditions for soil stabilization, such as acidic rain (slightly acid to neutral), natural soils (neutral to slightly alkaline), and soil stabilized with fly ash (alkaline to highly alkaline).

All tests were conducted in HDPE bottles with 40 g of dry crushed material having a particle size < 2 mm at a LS of 10. Deionized (DI) water was added to the bottle in combination with HNO₃ or KOH to obtain the desired endpoint pH (3 to 13). Another 40 g of sample in 400 mL of deionized water (DI) without HNO₃ or KOH addition was also included in the tests to examine natural leachate pH for each material. All samples were rotated end-over-end at 28 ± 2 rpm for 72 hr.

After rotation, the suspension was allowed to settle and the supernatant was withdrawn and filtered through a 0.45-μm membrane filter. An aliquot of unpreserved filtrate from each extraction was collected for measurement of pH and oxidation-reduction (redox) potential (Eh). Another non-acidified aliquot of filtrate was collected for dissolved organic carbon (DOC) and sulfate analysis. The remaining filtrate was stored in an acid-washed bottle and acidified with concentrated nitric acid to pH < 2 to preserve

the sample for elemental analysis (major and minor elements). All samples were refrigerated at 4 °C.

DOC was analyzed on a Shimadzu TOC-5000 analyzer with ASI-5000 autosampler and Balston 78-30 high purity TOC gas generator. Organic carbon was converted to CO₂ by high-temperature combustion (690 °C) and quantified by a non-dispersive infrared detector. Potassium hydrogen phthalate was used to generate the calibration curves. Millique (MQ) water was run as a check blank before and after each group of 8 samples. The instrument was re-calibrated after every 10 samples.

Sulfate concentration was determined by high-performance liquid chromatography (HPLC) using a Shimadzu Liquid Chromatography Model LC-10ATvp equipped with system controller, degasser, auto-injector, column oven, and conductivity detector. Sulfate was separated from other anions on an Alltech Allsep anion column (51207 – 100 x 4.6 mm) using 4-mM p-hydroxybenzoic acid adjusted to pH 7.5 with lithium hydroxide as a mobile phase for elution. The column temperature was set at 35 °C and the flow rate was 1.0 mL/min.

Elemental analysis was conducted with a Varian Vista-MPX ICP-OES. Prior to ICP analysis, all samples were prepared and digested following Standard Methods 3010 and 3030 (Clesceri et al. 1999). Digestion was conducted beforehand to reduce interference from organic matter and to convert metals associated with particulates to free metal forms. Nitric acid was used for digestion as recommended in Clescerl et al. (1999). The digestion was conducted using 10 mL of well-mixed sample and 0.5 mL of concentrated nitric acid in a polypropylene tube placed in a block heater at 105 °C for 12 h. The digested samples were allowed to cool, adjusted to original 10-mL volume with DI water, and analyzed by ICP-OES using US EPA Method 6010B. Calibration curves for the ICP were generated using multi-element standard solutions. Quality control was

performed following the procedures aforementioned in Section 3.3.1 and satisfactorily maintained throughout the analysis.

3.3 Results and Discussion

3.3.1 Leachate pH

Solution pH of leachates from the soils, fly ashes, and the soil-fly ash mixtures in DI water measured at the end of the leaching test are summarized in Table 3.7. Leachates from the soils are neutral to slightly alkaline with pH varying from 7.05 to 8.80. Leachates from fly ash, on the other hand, are very alkaline with pH >9. Columbia fly ash has the highest pH (pH 12.55) relative to other two fly ashes (Dewey-10.41; Presque Isle-11.68).

Solution pH of fly ash leachates is controlled by two opposing processes associated with dissolution and hydrolysis reactions of chemical constituents in fly ash particles contacted with water. Dissolution and hydrolysis of oxide components, such as CaO and MgO, contribute to an increase in solution pH, whereas dissolution of soluble acids, such as B_2O_3 and salts containing hydrolysable constituents (e.g. $Fe_2(SO_4)_3$ and $Al_2(SO_4)_3$) offset the increase in pH from dissolution oxides (Gitari et al. 2008). Thus, the relative quantities of soluble bases (oxides) and soluble acids and hydrolysable constituents in fly ash control the final solution pH. The alkaline leachate from fly ash generally is associated with dissolution of alkali and alkaline earth oxides upon exposure to water (Adriano et al. 1980).

Dewey fly ash has the highest dissolved Ca (Table 3.8), representing baseforming component in the leachate at natural pH. However, the concentration of dissolved Al as acid-forming component in Dewey is much higher than Columbia and Presque Isle fly ash (~10 fold higher than Columbia and 13 fold higher than Presque Isle). Acid from the high concentration of AI counterbalances the base from the high concentration of Ca, which results in Dewey fly ash having the lowest solution pH. Columbia and Presque Isle fly ashes have comparable concentrations of acid- and base-forming component (Ca, Mg, AI, and Fe), except B. The high alkalinity of leachate from Columbia is probably due to the lower concentration of B as an acid-forming component in leachate compared to Presque Isle and also Dewey fly ash. Neither chemical composition in the solid phase, nor dissolution of single component alone directly dictates final pH of the leachate. The final pH is a combined result of dissolution and hydrolysis reactions of all soluble acid and base components.

Leachate pH from soil-fly ash mixtures varies from slightly alkaline to extremely alkaline (pH 8.85-12.28). Leachates from mixtures prepared with Columbia fly ash have the highest pH, whereas leachates from mixtures with Presque Isle fly ash have the lowest pH. The alkaline leachates obtained from the soil-fly ash mixtures indicates that leachate pH is greatly influenced by the high alkalinity of the fly ashes, even though the mixtures contain only 20% of fly ash, as previously reported by Bin-Shafique et al. (2002) and Sauer (2006).

In the field, neutralization of alkaline leachate can occur by acid rain infiltration, uptake of atmospheric $CO_{2(g)}$, or by microbiological processes (van der Sloot 1996), all of which can occur in roadways constructed with soil-fly ash mixtures. Neutralization via atmospheric carbonation may occur rapidly in alkaline leachates or alkaline materials exposed to the atmosphere (van der Sloot et al. 2007), and may be responsible for the neutral pH of leachates collected in lysimeters beneath roadways in Wisconsin and Minnesota where base and subgrades were stabilized with alkaline fly ashes (O'Donnell 2009). Therefore, leachate pH in the field is established by the pH of the material and the pH of the environment. Environmental conditions may result in considerable changes in pH and should be accounted for when assessing impacts from leaching.

In addition, the neutralization capacity of the material plays a significant role in resistance to changes in pH in the short term and long term. The decrease in pH of alkaline leachate, especially leachates from the mixtures with Columbia fly ash (high neutralization capacity, Figure 3.4), are anticipated to take more time than leachates from the mixtures with Dewey and Presque Isle fly ash (lower neutralization capacity, Figure 3.4).

3.3.2 Redox Properties

Besides leachate pH, the reduction-oxidation condition is one of the most important factors affecting leaching of major and trace elements. The relationship between redox potential (E_h) and pH for the fly ashes and soil-fly ash mixtures is shown in Figure 3.6. Under acidic conditions, E_h is high, indicating oxidizing conditions. The E_h decreases linearly with increasing pH and is negative under very alkaline pH.

Based solely on the measured redox potential, elements in the leachates should exist in an oxidized form. However, the redox potential measured by a platinum (Pt) electrode can differ significantly from values computed from thermodynamic data. In natural water, the redox potential measured by a Pt electrode in the presence of atmospheric oxygen lies nearly 0.4-0.5 volts lower than the upper limit of water stability on E_h-pH diagram (Langmuir 1997). This means that the measured E_h may not be thermodynamically accurate and may be underestimated that could lead to an inaccurate interpretation (reducing conditions).

Due to a headspace of the bottle used in the leaching test and an exposure of the leachates to the atmosphere, oxidizing conditions are more likely than reducing conditions. The conditions in the leaching system also discourage reducing conditions because of the absence of biological activity or material-specific constituents (e.g.,

degrading organic matter, or sulfide). Therefore, the predominant species were assumed to be in oxidized form for all elements studied throughout the pH range investigated.

3.3.3 Leaching Behaviors

Four broad leaching behaviors as a function of pH were observed from the soils, the fly ashes and the soil-fly ash mixtures: (i) leaching of Ca, Cd, Mg, and Sr follows a cationic pattern where the concentration decreases monotonically as pH increases; (ii) leaching of Al, Fe, Cr, Cu, and Zn follows an amphoteric pattern where the concentration increases at acidic and alkaline pH; (iii) leaching of As and Se shows both the behaviors following oxyanionic pattern where concentration increases at acidic and alkaline pH and those not following a cationic, an amphoteric, or oxyanionic behavior; and (iv) leaching of Ba presents amphoteric-like pattern but less pH-dependent. A conceptual illustration of leaching behavior of element as a function of pH is shown in Figure 3.7.

3.3.3.1 Leaching of Ca, Cd, Mg, and Sr

Leaching behavior as a function of pH for Ca (Figure 3.8), Cd (Figure 3.9), Mg (Figure 3.10), and Sr (Figure 3.11) follows a cationic pattern where the concentration decreases monotonically as pH increases. For elements controlled by solubility or sorption, cationic pattern involves increasing dissolution and/or desorption of metal-bearing mineral phases as the pH decreases and diminishing leaching due to precipitation and/or increasing sorption as the pH increases (Theis and Wirth 1977a, Theis and Richter 1979, Mattigod et al. 1990, Edil et al. 1992, Fleming et al. 1996, Brunori et al. 1999, Sauve et al. 2000, Bin-Shafique et al. 2002, Wang et al. 2004, Sauer et al. 2005).

Increasing dissolutions of mineral phases and decreasing sorption of dissolved cationic ions most likely contribute to high concentrations of Ca, Cd, Mg, and Cd in the

leachates at acidic pH. Increasing leaching extent as pH decreases is due to increasing attacking on the metal-bearing mineral phases as acid strength increases (Kirby and Rimstidt 1994, Fleming et al. 1996, Rao et al. 2002, Tiruta-Barna et al. 2004). Modeling study using MINTEQA2 (Section 4) found that Ca, Cd, Mg and Sr are solubility-controlled. Sulfate and carbonate minerals were identified as controlling solids for these elements depending on the leachate pH.

Sorption process is less likely to be the mechanism controlling for Ca, Cd, Mg, and Sr, but might affect the dissolved species of these elements in the leachate in some extent. Sorption of dissolved Ca^{2+} , Cd^{2+} , Mg^{2+} , and Sr^{2+} , as dominant species in slightly acidic pH range (pH 5-6) determined by MINTEQA2 (Section 4), are less favorable on fly ash and soil particles at acidic pH. Class C and Class F fly ashes (including Columbia fly ash) typically have pH at the point of zero charge (pH_{pzc}) varying in the range of 6.2-7.6 (Talbot et al. 1978, Bayat 2002, Wang et al. 2004, Wang et al. 2007), whereas the pH_(pzc) of SiO_2 (quartz) and montmorillonite as a major component of soils used in this study (Table 3.6) varies in the pH less than 3 (Langmuir 1997). Under acidic conditions (i.e., pH 3-6) fly ashes are positively charged (pH < pH_{pzc}), but soils are negatively charged (pH > pH_{pzc}). However, the increasing H⁺ ion concentrations as pH decreased compete more effectively with fixed metal cation concentrations for adsorption sites on the clay resulting in decreasing metal adsorption on the clay with decreasing pH (Langmuir 1997). Therefore, sorption of cationic ions on soil and fly ash particles, if involve, tend to decrease with decreasing pH due to competition with H⁺ ion and repulsive effect.

Precipitation with carbonate as pH increased diminishes the leaching of these elements. At alkaline pH and in contact with atmospheric $CO_{2(g)}$, carbonate (CO_3^{2-}) is predominant (Stumm and Morgan 1996) and many divalent cations form insoluble carbonate precipitates (Langmuir 1997). Geochemical modeling study (Section 4) identified that only carbonate minerals are important controlling solid for Ca, Cd, Mg, and

Sr at alkaline pH. pH (i.e., calcite [CaCO₃] and/or aragonite [CaCO₃] for Ca, strontianite [SrCO₃] for Sr, dolomite [Mg,Ca(CO₃)₂] and magnesite [MgCO₃] for Mg, and otavite [CdCO_{3(s)}] for Cd).

3.3.3.2 Leaching of Al, Fe, Cr, Cu, and Zn

Leaching of AI (Figure 3.12), Fe (Figure 3.13), Cr (Figure 3.14), Cu (Figure 3.15), and Zn (Figure 3.16) as a function of pH demonstrates a U-shaped curve. The leaching behavior is consistent with an amphoteric pattern reflecting increased leaching at acidic and alkaline pH with a minimum leaching at neutral pH (Eighmy et al. 1995, Langmuir 1997, Kenkel 2003). Amphoteric elements can behave both as an acid and a base that readily dissolve under acidic and alkaline conditions (Eighmy et al. 1995, Lim et al. 2004), but are relatively insoluble at neutral pH (Garrabrants et al. 2004). Amphoteric behavior of these elements in waste leachates, including leachates from fly ash, has been reported by Eighmy et al. (1995), Garrabrants et al. (2004), Lim et al. (2004), Camacho and Munson-McGee (2006), Malviya and Chaudhary (2006), and Fernandez-Olmo et al. (2007).

Solubility of amphoteric elements is associated with the solubility of oxide/hydroxide minerals. The geochemical modeling results in Section 4 show that AI, Fe, Cr, Cu, and Zn are controlled by dissolution-precipitation oxide and hydroxide minerals. Garrabrants et al. (2004) also report that leaching behavior amphoteric elements is consistent with the solubility of oxides and hydroxides of that element. Hydroxo complexes have been reported as the dominant species for amphoteric elements for the pH ranging from acid to alkaline (Rai et al. 1987b, Malviya and Chaudhary 2006). However, the geochemical modeling study (Section 4) shows that AI, Fe, Cr, Cu, and Zn in the leachates in this study are primarily present in hydroxo-, sulfato, and carbonato-complexes and as dissolved single ions depending on pH and

element. The presence of sulfato- and carbonato-complexes is because of the abundant of SO_4^{2-} in the leachates and the influence of atmospheric $CO_{2(q)}$.

The amphoteric oxides/hydroxides are relatively insoluble at neutral pH, which is likely attributed to significant drop in concentrations of these elements. At the isoelectric point, pH_{IEP}, (also known as pH_{pzc}) of 7.5-7.6, Talbot et al. (1978) report that essentially 100% of Al and Fe is associated with various solid phases on fly ash particles and their hydrous-oxide phases are most thermodynamically stable. The observation is in good agreement with other leaching studies where amphoteric elements have their theoretical lowest solubility at approximately neutral pH (Talbot et al. 1978, Rai and Szelmeczka 1990, Eighmy et al. 1995, Lim et al. 2004, Camacho and Munson-McGee 2006, Malviya and Chaudhary 2006).

3.3.3.3 Leaching of As and Se

Oxyanionic pattern was evident for As in the leachates from soils, Dewey fly ash, Dewey-soil mixtures (Figure 3.17a), and some Presque Isle-soil mixtures (Figure 3.17b). For Se, only leachates from Dewey and Dewey-Lawson mixture show weakly oxyanionic patterns. Oxyanionic pattern reflects sorption of anions on mineral surfaces exhibiting an increase of concentration in leachate as pH increases. As and Se are the only two among elements investigated that exist as oxyanions throughout the pH range of 5-13 (Section 4).

The change in concentration as a function of pH can be explained by the species in the leachate and pH-dependent surface charge of soil and fly ash. Negatively charged oxyanionic As and Se (e.g., AsO₄³⁻, SeO₃²⁻ or SeO₄²⁻) precludes adsorption onto the negatively charged surface of the fly ash and soil contributing to high As and Se concentrations at alkaline pH. Geochemical modeling (Section 4) indicates that As and Se predominantly exist as CaAsO₄⁻, AsO₄³⁻, SeO₃²⁻ [or SeO₄²⁻ in case of Se(VI)] when pH

> 7.5. At this pH and higher, fly ash and soils are negatively charged (i.e. pH > pH_{pzc} of 6.2-7.6 for fly ashes, and pH_{pzc} of 3.0 for soils) (Talbot et al. 1978, Langmuir 1997, Bayat 2002, Wang et al. 2004, Wang et al. 2007). Therefore, sorption of negatively charged As and Se onto negatively fly ash and soil surfaces are unfavorable because of repulsive effect. The increased concentrations of As and Se at alkaline pH has been observed in other leaching studies from coal fly ash and various stabilized wastes (Tiruta-Barna et al. 2006, van der Sloot et al. 2007, Wang et al. 2007).

The leaching of As and Se also exhibits a similar U-shaped pattern to amphoteric AI (Figure 3.12) and Fe (Figure 3.13), which is believed to be influenced by sorption of As and Se onto amphoteric Fe and AI solids (Anderson et al. 1976, Anderson and Malotky 1979). Amorphous Fe (hydr)oxides and amorphous AI (hydr)oxides are known to have strong affinity for surface complexation with As and Se (Pierce and Moore 1982, Crecelius et al. 1986, Frankenberger 2002, Gimenez et al. 2006, Peak 2006, Cornelis et al. 2008a). Sorption of As and Se on to AI and Fe oxides/hydroxides is likely to occur (Turner 1981, Crecelius et al. 1986, van der Hoek et al. 1994, Frankenberger 2002, Wang et al. 2007) because AI and Fe oxides are abundant in fly ash used in this study (Table 3.3) and many other alkaline wastes (Warren and Dudas 1985, van der Hoek et al. 1994, Meima and Comans 1997). Amphoteric behavior of AI and Fe possibly dominate the leaching pattern of As and Se, especially at acidic pH.

Negatively charged As and Se are likely protonated with decreasing pH. The increased As and Se concentrations at acidic pH is probably due to low affinity of As and Se species for sorption at pH < 5. Dijkstra et al. (2002) concluded that increasing concentrations of oxyanions at low pH is due to increased protonation of oxyanionic species, resulting in a lower affinity for the surface.

Significant drops in As and Se concentration observed at pH 6 to 7.5 (Figure 3.17a and 3.18a) are probably as a result of maximum adsorption on soil and fly ash.

Gupta and Chen (1978) report that negatively charged As are removed effectively onto the slightly positive or neutral charge surfaces of activated alumina and bauxite. Electrostatic interaction and specific adsorption (e.g., ligand exchange) seem to be mechanisms controlling As at pK_a for As(V) (an acid dissociation constant) values (pK₁~pH 7). This corresponds well to a number of studies reporting that significant sorption of arsenate on minerals, such as goethite, alumina oxides, and iron oxides, occur at near neutral pH (Gupta and Chen 1978, Lumsdon et al. 1984, Merrill et al. 1986). Other studies also report that As is least mobile in soil (Goldberg et al. 2005) and fly ash (Theis and Wirth 1977a, Warren and Dudas 1986) around neutral pH. The maximum adsorption of selenite onto hydrous iron oxide was also observed in pH between 4 and 6, which is shifted from pK₁ (~pH 2.75) (Hingston et al. 1972). However, the maximum adsorption should occur at pH near the pKa since the energy required to dissociate a proton from molecule is at a minimum, and the energy for adsorption may be sufficiently enough to induce the reaction. Shifting of optimum adsorption from pK₁ (~pH 2.75) is probably because the soil and fly ash not reaching their capacity for maximum adsorption (Hingston et al. 1972). Other studies have also reported the maximum adsorption of selenite on soils occurring in a range from slightly acidic to slightly alkaline pH (Goldberg and Glaubig 1988, Hyun et al. 2006).

Although As and Se are present as oxyanions in all leachates, an oxyanionic pattern is unable to explain the leaching behavior of As and Se in many leachates (Figure 3.17b, 3.17c, and 3.18a-c). The variation in leaching behavior for As and Se is probably due to several factors, including different controlling mechanism, a variation of dominant species of As and Se existing in the leachates for a given pH range, and effects from the presence of other dissolved ions in the leachates.

Geochemical modeling (Section 4) shows that the dissolved concentrations of As and Se are far below As-, and Se-mineral phase solubility. In addition, no solubility-

controlling solids were found for As and Se. Thus, mechanisms controlling the As and Se concentration in the leachates is other than solubility control. Solid-solution formation with other common minerals (Cornelis et al. 2008a) or sorption may be occurring; both mechanisms can reduce concentrations of As and Se below saturation levels with respect to As-, and Se-mineral solubility.

Different As and Se species have different affinity for surface interaction (for adsorption) or ion incorporation (for solid solution formation), and consequently favoring the occurring of one reaction over the other. Adsorption can be either specific (e.g., ligand exchange) or non-specific (e.g., electrostatic attraction or repulsion), but solid solution formation is always specific depending on such parameters as ion size, charge, and geometry. Significant immobilization of oxyanions occurs through specific interactions only (Cornelis et al. 2008a). The great variation in leaching pattern is anticipated because the dominant species of As and Se in the leachates highly vary between fly ashes and soil-fly ash mixtures (Section 4). In the pH 5-12, As was present from uncharged (i.e., AlAsO₄ and CaHAsO₄) to negatively charged (i.e., CaAsO₄ and AsO₄³⁻), whereas the selenite [Se(IV)] species ranged from HSeO₃-, CaSeO₃, and SeO₃²⁻ [in case of selenate Se(VI): SeO₄²⁻, CaSeO₄, and MgSeO₄] (Section 4). Additionally, adsorption and solid-solution formation of trace oxyanions can also be diminished by the presence of other ubiquitous anions in leachate, such as SO₄²⁻, CO₃²⁻, NO₃-, Ci-, and silicate, which can compete with oxyanions for sorption sites (Cornelis et al. 2008a).

Immobilization of As and Se in cementitious compounds produced from self-cementing Class C Columbia fly ash is likely to be responsible for reducing As concentration to below detection limit in the leachates from the mixtures of Columbia fly ash with soil throughout the pH range from 4 to 12 (Figure 3.17c) and Se at pH > 11 (Figure 3.18c). Columbia fly ash is enriched with CaO, a key precursor for pozzolanic reactions with silica and alumina to form cementitious compounds, such as calcium

silicate gels and calcium aluminate gels (Turner 1997), therefore, Columbia fly ash is more likely to induce the pozzolanic reactions than Dewey and Presque Isle fly ash having much lower CaO (Table 3.3). In this study, chemical inclusion of As in binder hydration products (e.g. calcium silicate hydrates) is likely to be mechanism for As immobilization in stabilized soils rather than the formation of insoluble Ca-As precipitates or physical encapsulation. Formation of insoluble Ca-As precipitates is unlikely because all the leachates were undersaturated with respect to Ca-As solids/minerals (Section 4). Physical encapsulation is also unlikely because the aggregates were crushed into fine particles (~2 mm) for the leaching test.

Significant drop of Se in leachates from Columbia fly ash and their soil-fly ash mixtures at extremely alkaline pH (pH > 11.5) (Figure 3.18c) is probably due to a solid solution formation with ettringite (3CaO.Al₂O₃.3CaSO₄.32H₂0), a hydrated phase crystallizing from the hydration reaction of alkaline fly ash at highly alkaline pH (Hesbach et al. 2005). Oxyanions, including $AsO_4^{3^3}$, $SeO_3^{2^2}$, and $SeO_4^{2^2}$, can be immobilized by incorporating in ettringite by partial or full replacement of $SO_4^{2^2}$ (Kumarathasan et al. 1990, Myneni et al. 1997, Baur and Johnson 2003, Zhang and Reardon 2003). The formation of ettringite occur only when sufficient lime (CaO) is available (Hassett et al. 2003) and when pH > 10.7 (Gabrisova et al. 1991). Sulfate is another important precursor for a formation of ettringite (White et al. 2005). The decreased leaching of $SO_4^{2^2}$ at pH > 11 seen in Columbia fly ash and its soil-fly ash mixtures (Figure 3.20) implies a formation of insoluble ettringite at highly alkaline pH (van der Sloot 2002). Accordingly, Columbia fly ash and its soil-fly ash mixtures have more potential to favor the formation of ettringite compared to Dewey and Presque Isle fly ash due to the high alkalinity and abundant in CaO (Table 3.3).

3.3.3.4 Leaching of Ba

Barium shows a leaching pattern that is similar to amphoteric pattern (Figure 3.19), although its oxides and hydroxides are not amphoteric like those of Al, Fe, Cr, Cu, and Zn. The leaching of Ba from Dewey and Columbia fly ash is relatively independent of pH at mildly acid to alkaline pH and then slightly elevated at highly alkaline pH.

The geochemical modeling (Section 4) shows that Ba in leachates from fly ash and soil-fly ash mixtures is controlled by dissolution-precipitation of barite [BaSO₄] at pH 5-10 and witherite [BaCO₃] at pH > 10. Ba-Sr sulfate co-precipitates [barite-celestite or (Ba,Sr)SO₄] may also affect Ba concentrations (Early et al. 1990, Fruchter et al. 1990, Mudd et al. 2004). The distinctive pattern of Ba identified in the modeling study showing an order of magnitude oversaturated with respect to barite and an order of magnitude undersaturated with respect to celestite is an evidence suggesting the formation of a solid-solution of Ba-Sr sulfate (Ainsworth and Rai 1987, Eary et al. 1990, Fruchter et al. 1990, Mudd et al. 2004). The Ba leaching pattern similar to those found in this study was also observed in the leachate from MSWI air-pollution-control residues (Astrup et al. 2006) and in steel slag (Fallman 2000), which is believed to be associated with solubility of barite [BaSO₄] and Ba(S,Cr)O₄ solid solutions (Fallman 2000, Astrup et al. 2006). Therefore, the concentration of Ba maybe controlled by dissolution-precipitation of barite and celestite, and/or (Ba,Sr)SO₄ solid solutions and/or Ba(S,Cr)O₄ solid solutions. Different controlling mechanisms might be responsible for different leaching behavior, especially the leachates from Presque Isle fly ash and its soil-fly ash mixtures.

3.3.4 Effects of Soil and Fly Ash on Leaching Behavior and Leaching Extent

3.3.4.1 Similarities in Leaching Pattern of Fly Ash vs. Soil-Fly Ash Mixture

The leaching behavior for a given element, except As and Se, from soil-fly ash mixtures are similar to those observed in corresponding fly ashes alone. Similar

controlling mechanisms and similar controlling factors (i.e., pH and redox conditions) are believed to be responsible for the similarities in leaching behavior in both fly ashes and soil-fly ash mixtures.

The geochemical modeling (Section 4) indicates that dissolution-precipitation reactions control the leaching of most of the major and trace elements studied (i.e. Al, Ca, Cd, Cu, Cr, Fe, Mg, Sr, Zn, and maybe Ba) from fly ash and soil-fly ash leachates. Sorption may also affect the dissolved elements in the leachate. Dissolution-precipitation reactions and sorption are strongly dependent on solution pH and redox conditions (Theis and Wirth 1977b, Davis et al. 1993, Fish 1993, van der Sloot et al. 1994, van der Sloot and Dijkstra 2004).

van der Sloot (1996, 2007) and van der Sloot et al. (van der Sloot 1990, van der Sloot 1991, van der Sloot et al. 2001) concluded that similar controlling mechanisms (e.g. solubility control) and controlling factors (e.g. pH, redox conditions) result in the consistency in leaching behaviors observed in various types of waste (such as coal fly ash, MSWI fly ash, MSWI bottom ash, sewage sludge), stabilized wastes (such as cement-stabilized MSWI fly ash, stabilized waste construction materials), and soils.

In addition, the leaching pattern of fly ash appears to dominate that of soil in soil-fly ash mixtures, which can be seen in the leaching of Ba (Figure 3.19) and Cd (Figure 3.9). The controlling mechanism in fly ash prevailing over that in soil in soil-fly ash mixture might be associated with higher concentrations of Ba and Cd present in fly ash compared to those in soils (Table 3.5). For example, Cd in fly ashes is approximately 2-3 times higher than in soil. Cd leached from fly ashes and soil-fly ash mixtures exhibits cationic pattern, whereas Cd leached from soils shows amphoteric pattern. Similar finding has been reported by Goswami and Mahanta (2007) where higher concentrations of Al and Zn in soils relative to fly ash seem to dominate the leaching pattern of Al and Zn in the leachate from soil stabilized with fly ash and lime.

3.3.4.2 Sources of Trace Elements in Leachate from Soil-Fly Ash Mixture

The concentrations of most of elements in the leachate from soil-fly ash mixtures are comparable to those from fly ash alone. Both soil and fly ash in the mixtures appear to be significant sources contributing to the concentrations in leachate. High concentrations in leachate from soil-fly ash mixture were noticed for Ba, Cr, and Cu in most of the mixtures (Figure 3.23, 3.24, and 3.25).

Fly ashes used in this study contain significant quantity of trace elements, including Ba, Cr (Columbia fly ash), Cu (Dewey and Columbia fly ash), Se, and Sr (Table 3.5). Even though only 20% of fly ash is used in the soil-fly ash mixture, fly ash can be a significant source releasing these trace elements into leachate. Although soils are uncontaminated, soils (except sand) also contain relatively high concentrations of As, Cd, Cr, Cu, and Zn (Table 3.5), which are comparable to those found in the three fly ashes. Soil is the major component (80% by weight) of the soil-fly ash mixture. Soil enriched with trace elements can also be a potential source that significantly contributes to the concentration in leachate from soil-fly ash mixture besides fly ash.

The amount of element released from soil and fly ash establishing the concentration in leachates from soil-fly ash mixtures was not investigated in this study. However, the tendency on element to be released from soil and fly ash can be speculated by the change in pH of the soil-fly ash mixture relative to those of soil and fly ash alone. Mixing soil with fly ash may have two different effects on leaching of trace elements as a result of the change of intrinsic material pH: increasing leaching of element in fly ash and decreasing leaching of element in soil. Soil-fly ash mixtures generated leachate pH falling between those of corresponding soils and fly ashes alone, i.e. leachates from the mixtures are more alkaline than those from soil alone, whereas they are less alkaline than those from fly ash alone (Table 3.7). Release of elements from soils in the soil-fly ash mixtures is likely decreased relative to soil alone due to an

increase in sorption or precipitation when alkalinity increases. Conversely, blending fly ash with soil should increase release because of the rising in solubility due to a decrease in alkalinity.

The effect of pH change on release of element in soil-fly ash mixture has been reported in the previous leaching study in soil stabilized fly ash by Bin-Shafique et al. (2002). The study concluded that adding fly ash to the fine-grained soils results in the decreased leaching of Cd and Ag from soil in the soil-fly ash mixture due to increasing leachate pH, and therefore a greater adsorption of metals on the solid surface.

Goswami and Mahanta (2007) also report similar pH effects on leaching lateritic soils stabilized with fly ash and lime. Adding 20% fly ash to the soil reduces the concentrations of Cd, Hg, Mn, Ni, Zn, and Mg compared to those from soil alone. The reduction in concentrations is due to the decrease in mobility with increasing pH. Conversely, the concentrations of Zn and Mn from fly ash in the soil-fly ash mixture tend to increase compared to fly ash alone with increasing in fly ash content. The increased concentration is due to a rise in solubility as pH of fly ash in the mixture decrease relative to fly ash alone.

3.3.4.3 Effect of DOC on Leaching from Soil-Fly Ash Mixture

Dissolved organic carbon (DOC) appears to enhance the leaching Cu, especially at alkaline pH. Cu is known to have a very high affinity for organic ligands, especially DOC, which can lead to a significant enhanced leaching (Dijkstra et al. 2002). Approximately 95-100% of dissolved Cu is complexed with DOC (Lim et al. 2004).

Elevated DOC concentrations from the mixtures of fly ash with Lawson organic clay at alkaline pH (Figure 3.21) is likely due to the dissolution of high molecular weight humic acids, which are insoluble at acidic pH but dissolve at alkaline pH (Langmuir

1997). Sorption of organic matter to mineral surfaces also decreases with increasing pH (Dijkstra et al. 2002), which contributes to the increase of DOC with increasing pH.

The increased Cu concentration in leachates from the mixtures of three fly ashes with Lawson clay (Figure 3.15) coincides with the increased DOC concentrations from these mixtures under alkaline pH (Figure 3.21). The relationship between Cu and DOC concentrations in these leachates at pH > 8 (Figure 3.22) shows that leaching of Cu is highly dependent with leaching of DOC. Cu concentrations increased significantly with increasing DOC concentration.

3.3.4.4 Effect of CEC on Leaching from Soil-Fly Ash Mixture

Soils contain many constituent that provide sorption sites for elements, such as clay, oxide minerals, and organic matter (Table 3.4 and 3.6) reflecting by the CEC values (Lim et al. 2004). Lawson clay has the highest CEC (45 cmol/kg), which is most likely due to high organic matter and clay. Kamm clay (25 cmol/kg) and MnRoad clay (19 cmol/kg) have comparable CEC, whereas Red Wing silt has the lowest CEC (8 cmol/kg) (Table 3.4). Silica sand as a control material has no CEC. Theoretically, the capacity of soil to adsorb or exchange cations should be: Lawson > Kamm > MnRoad > Red Wing > sand. The higher the CEC, the greater sorption capacity the soil is to hold cations against leaching, and the lower the concentration is in the leachate.

However, only few mixtures of Columbia fly ash with soils follow this inverse relationship between the CEC and the concentrations in leachate, which can be seen in Cu at pH 5-7 (Figure 3.23 c), Cr at pH 7-9 (Figure 3.24c), and Ba at pH > 9 (Figure 3.25c). Furthermore, the concentration for a given element in most of the leachates highly varies from one leachate to another. No conclusive relationship was found between the CEC of soil and the concentration of element in leachate.

The concentration of element in leachate is greatly affected by several factors, such as mechanism controlling the release, the presence of other chemical species in the leachates (e.g. competed ions for the reaction, sorption sites on the solid phase), and leaching conditions (e.g. pH and redox conditions). Therefore, only the CEC of soil is insufficient to predict the tendency of leaching concentration from soil-fly ash mixture.

Bin-Shafique et al. (2002) report that the concentration of Cr from soil stabilized with Columbia fly ash follows this inverse relationship but this is not the case for the leaching of Se from soil stabilized with different fly ash (i.e., King fly ash). Leachate pH is believed to be a factor affecting the leaching of the element and the role of CEC of soil to retain ions.

3.3.4.5 Effect of Fly Ash on Leaching from Soil-Fly Ash Mixture

In spite of enrichment with trace elements, fly ash seems to play an important role in element immobilization in soil-fly ash mixture indicated by significant reduction in concentrations of several elements in leachates from soil-fly ash mixtures relative to those from fly ash alone. These elements include Cd (3.9a, b, and c), Sr (Figure 3.11b), Cr (Figure 3.14a), Cu (Figure 3.15a, and b), Zn (Figure 3.16c), As (Figure 3.17c), and Se (Figure 3.18b, and c). The reduction in concentrations of these elements might be associated with material-specific constituent in fly ash, such as unburned carbon, mineral oxides, and CaO.

Unburned carbon in off-specification Dewey and Presque Isle fly ashes are believed to be responsible for the reduction in the concentrations of Cd, Cr, Sr, and Se in leachates from the mixtures of soil with Dewey and Presque Isle fly ashes. Studies have reported the sorption ability of carbon in fly ash for Cu(II) (Hwang et al. 2002) and Hg (Lin and Chang 2001). Unburned carbon showed sorption ability comparable to the commercial activated carbon, which is probably because unburned carbon has a porous

structure similar to the activated carbon (Hwang et al. 2002). In addition, the surface area of fly ash is found to be increased with increasing carbon content in fly ash (Lin and Chang 2001).

Dewey and Presque Isle fly ashes show somewhat different sorption abilities for trace metals in leachates. Although Presque Isle fly ash has lower LOI (32.4%) than Dewey fly ash (49.1%), Presque Isle fly ash can remove more number of elements than Dewey fly ash. The better sorption ability of Presque Isle fly ash in soil-fly ash mixture might be associated with higher amount of mineral oxides, such as Al₂O₃ and Fe₂O₃, and higher percent fineness (reflecting the surface area) (Table 3.3) that provides more sorption capacity for element (Gorman et al. 2000) relative to Dewey fly ash. Leachates from the mixtures of soil with Presque Isle fly ash have significantly lower concentrations of Cd (Figure 3.9b), Sr (Figure 3.11b), and Se (Figure 3.18b) than those in fly ash alone, whereas leachates from the mixtures of soil with Dewey fly ash have remarkably lower concentrations of Cr (Figure 3.14a) compared to those in fly ash alone.

Incorporation of As and Se in cement hydration products produced from self-cementing Columbia fly ash is likely to be responsible for a significant reduction of As (Figure 3.17c), Se (Figure 3.18c) in leachates from the mixtures of soil with Columbia fly ash compared to leachates from Columbia fly ash alone and the mixtures of soil with Dewey and Presque Isle fly ash. Columbia fly ash is abundant in CaO, which is a key precursor for pozzolanic reactions with silica and alumina to form cementitious compounds. Chemical inclusion is most likely a mechanism for As immobilization in the mixtures of soil with Columbia fly ash resulting in a substantial decrease in As concentrations to below detection limit when pH > 5.5. Significant drop of Se in leachates from Columbia fly ash and their soil-fly ash mixtures at extremely alkaline pH (pH > 11.5) (Figure 3.18c) is probably due to solid-solution formation with ettringite, a

hydrated phase crystallizing from the hydration reaction of alkaline fly ash at highly alkaline pH (Hesbach et al. 2005).

3.4 Conclusions

Leaching test as a function of pH was performed on soils, fly ashes, and soil-fly ash mixtures. Four broad leaching behaviors as a function of pH were observed: (i) leaching of Ca, Cd, Mg, and Sr follows a cationic pattern where the concentration decreases monotonically as pH increases; (ii) leaching of Al, Fe, Cr, Cu, and Zn follows an amphoteric pattern where the concentration increases at acidic and alkaline pH; (iii) leaching of As and Se shows both the behaviors following oxyanionic pattern where concentration increases at acidic and alkaline pH and those not following a cationic, an amphoteric, or oxyanionic behavior; and (iv) leaching of Ba presents amphoteric-like pattern but less pH-dependent.

In spite of different types and composition of soil and fly ash investigated, the study reveals the similarity in leaching behavior as a function of pH for a given element from soil, fly ash, and soil-fly ash mixtures. The similarity is most likely due to similar controlling mechanisms (e.g., solubility, sorption, and solid-solution formation) and similar controlling factors (e.g., leachate pH and redox conditions). This offers the opportunity to transfer knowledge of fly ash that has been extensively characterized and studied to soil stabilized with fly ash.

Both soil and fly ash enriched with trace elements can be a potential source releasing trace element into leachate from soil-fly ash mixture. In addition, some material-specific constituent in soil and fly ash can also have significant enhancing or diminishing effect on leaching of trace element. The leaching of Cu is significantly increased with the leaching of DOC. Conversely, unburned carbon in off-specification fly ashes may provide sorption sites for Cd, Cr, and Cu resulting in a reduction in

concentration of these elements in leachate from soil-fly ash mixture. Class C fly ash provides sufficient CaO to initiate the pozzolanic reaction yielding hydrated cement products that oxyanions, including As and Se, can be incorporated into.

These factors should be taken into consideration when selecting soil and fly ash used in stabilization, especially organic soil and soil or fly ash abundant in trace elements of concern. However, different fly ash types show different abilities in immobilizing trace elements to some extent. The abilities of fly ash to retain trace element should promote the beneficial use of fly ash in soil stabilization, especially off-specification fly ash.

Table 3.1. Coal source, fly ash collection method, storage type, and boiler type of the power plants producing Dewey, Presque Isle, and Columbia fly ashes.

Information	Dewey ⁽¹⁾	Presque Isle ⁽¹⁾	Columbia ⁽²⁾	
Company	Alliant Energy	WE Energy	Columbia Power Station (Unit 2)	
Location	Cassville, WI	Marquette, MI	Portage, WI	
Type of Coal and Source	Sub-Bituminous	Sub-Bituminous Bituminous		
	80% Montana Coal with Colorado or Petroleum Coke	100% Colorado Bituminous	Wyoming Power River Basin coal with Colorado or Petroleum Coke	
Collection Method	Electrostatic	Fabric Filter	Electrostatic	
Storage Type	Dry Silo	Dry Silo	Dry Silo	
Type of Boiler	Cyclone	Front Wall/Tangential	Pulverized	
Combustion Temperature (°F)	2000 ⁽³⁾	3000-3200 ⁽⁴⁾	2450 ⁽³⁾	

Source: (1)Sauer (2006); and (2)Acosta (2003), (3)Alliant Energy, and (4)WE Energy.

Table 3.2. Properties of Dewey, Presque Isle, and Columbia fly ashes along with chemical and physical criteria for Class C and Class F fly ashes stated in ASTM C 618.

Chemical	ASTM Requirements		Dewey	Presque Isle	Columbia			
Requirements	Class F	Class C	Dewey	Fresque isie	Columbia			
SiO ₂ + Al ₂ O ₃ + Fe ₂ O ₃ (%)	≥ 70	≥ 50	19.04 ⁽¹⁾	59.65 ⁽¹⁾	58.88 ⁽¹⁾			
SO ₃ (%)	≤ 5	≤ 5	-	-	3.7 ⁽³⁾			
Moisture Content (%)	≤ 3	≤ 3	0.44	0.18	0.06			
Loss on Ignition (%)	≤ 6	≤ 6	49.1 ⁽¹⁾	32.4 ⁽¹⁾	0.98 ⁽¹⁾			
Di	ASTM Requirements		D (2)	Presque	0 - 1 (4)			
Physical Requirements	Class F	Class C	Dewey ⁽²⁾	Isle ⁽²⁾	Columbia ⁽⁴⁾			
Fineness (%)	≤ 34	≤ 34	12.7	39.2	14.4			
Strength Activity @ 7 d (%)	≥ 75	≥ 75	82.7	48.5	95.8			

Source: (1)X-ray fluorescence (XRF) spectrometry; (2)Sauer (2006); (3)Bin-Shafique et al. (2002); and (4)Acosta et al. (2003).

Table 3.3. Chemical composition of Dewey, Presque Isle, and Columbia fly ashes along with the composition of typical Class C and Class F fly ashes.

Chemical Species	Percent of Composition						
	Typical Class F ⁽¹⁾	Typical Class C ⁽¹⁾	Dewey ⁽²⁾	Presque Isle ⁽²⁾	Columbia ⁽²⁾		
CaO	9	24	9.43	2.99	26.86		
SiO ₂	55	40	9.43	36.07	33.77		
Al ₂ O ₃	26	17	7.43	19.94	19.34		
Fe ₂ O ₃	7	6	2.18	3.64	5.77		
MgO	2	5	2.16	1.06	5.64		
Na ₂ O	-	-	5.44	1.02	2.05		
K ₂ O	-	-	0.36	0.73	0.35		
Cr ₂ O ₃	-	-	0.02	0.01	0.01		
TiO ₂	-	-	0.56	0.59	1.55		
MnO	-	-	0.02	0.01	0.04		
P ₂ O ₅	-	-	0.156	0.56	0.814		
SrO	-	-	0.38	0.19	0.38		
BaO	-	-	0.7	0.23	0.68		

Source: (1)ACAA(2003); and (2)X-ray fluorescence (XRF) spectrometry.

Table 3.4. Sampling locations and properties of soils used in study.

Sample	Sampling Location	USCS ⁽¹⁾ Soil Classification		Properties					
		Group Symbol	Group Name	Liquid Limit	Plastic Limit	Percent Fines (%)	Percent Clay (%)	Organic Matter Content (%)	CEC (cmol _c /kg)
Lawson	Hwy 11 Green County, WI	OL-OH ⁽²⁾	Organic clay ⁽²⁾	50 ⁽²⁾	19 ⁽²⁾	97 (2)	54 ⁽²⁾	6.3	45
Kamm	McFarland, Dane County, WI	CL-CH ⁽³⁾	Lean clay/fat clay	48 ⁽⁴⁾	30 ⁽⁴⁾	91 ⁽⁴⁾	38 ⁽⁴⁾	2.0	25
Red Wing	Red Wing, Goodhue County, Mn	ML ⁽⁵⁾	Silt ⁽⁵⁾	28 ⁽⁵⁾	11 ⁽⁵⁾	88 ⁽⁵⁾	6 ⁽⁵⁾	1.2	8
MnRoad	I-94 Wright County, WI	CL ⁽⁵⁾	Lean clay ⁽⁵⁾	26 ⁽⁵⁾	9 ⁽⁵⁾	60 ⁽⁵⁾	15 ⁽⁵⁾	1.5	19
Sand	Portage County, WI	SP ⁽⁶⁾	Poorly graded sand ⁽⁶⁾	Non- plastic	Non- plastic	Non- plastic	0	0.0	0

Note: (1) Unified Soil Classification System; (2) Tastan (2005); (3) Department of Natural Resources, WI; (4) Park (2007); (5) Gupta et. al. (2006); (6) Lee and Benson (2004).

Table 3.5. Solid-phase concentration (mg/kg) from total elemental analysis of soils and fly ashes.

	Solid phase concentration (mg/kg)								
Element	Soil					Fly Ash			
	Lawson	Kamm	Red Wing	MnRoad	Sand	Dewey	Presque Isle	Columbia	
Ag	0.06	0.05	<0.00048*	0.03	<0.00048*	0.50	0.19	0.55	
Al	24,770	17,510	8577	11,770	25.74	28,280	19,610	75,230	
As	13.51	13.06	8.49	8.55	4.16	79.63	11.91	28.11	
В	55.04	44.51	31.53	35.82	9.22	509	600	610	
Ва	244	168	93.38	151	<0.00003*	575	1279	3621	
Be	0.88	0.69	0.31	0.46	<0.00001*	1.70	1.91	2.64	
Ca	6641	5180	43,760	28,790	135	49,740	17,770	246,300	
Cd	0.89	0.36	0.37	0.41	0.01	1.26	0.61	1.51	
Со	<0.00016*	<0.00016*	<0.00016*	1.01	<0.00016*	4.99	<0.00016*	5.60	
Cr	33.35	26.90	16.56	21.89	0.25	34.05	12.45	60.44	
Cu	20.89	21.52	11.44	12.97	0.99	145	26.20	179	
Fe	19,920	18,820	11,750	13,010	144	12,790	13,240	20,270	
K	3,022	1869	1788	2259	9.12	4572	1074	3111	
Li	16.73	11.18	7.75	11.43	<0.00029*	28.30	27.16	29.80	
Mg	5394	5375	16,840	9992	80.52	10,010	3290	24,650	
Mn	929	760	401	551	1.32	150	39.27	176	
Мо	0.60	<0.00052*	<0.00052*	<0.00052*	<0.00052*	177	28.65	7.22	
Na	99.17	78.62	696	424	143	25,561	1,162	8,692	
Ni	24.39	23.03	13.51	18.49	0.20	1001	157	44.96	
Р	1087	531	589	395	<0.00313*	649	2325	3357	
Pb	51.35	14.08	8.03	7.39	<0.00085*	20.46	20.79	27.91	
Sb	5.27	3.44	1.64	2.24	<0.00344*	<0.00344*	1.93	7.65	
Se	<0.00118*	<0.00118*	<0.00118*	<0.00118*	<0.00118*	2.11	4.31	9.43	
Sn	3.17	1.45	2.85	1.60	7.87	34.17	13.20	8.45	
Sr	20.75	23.40	41.34	36.30	0.85	1385	968	1622	
TI	<0.00404*	<0.00404*	<0.00404*	<0.00404*	<0.00404*	<0.00404*	<0.00404*	<0.00404*	
V	55.62	51.89	32.46	50.41	<0.00024*	1514	406	198	
Zn	252.20	74.70	46.64	61.34	29.84	97.27	34.54	94.11	

Note: *concentration below method detection limit.

Table 3.6. Mineral constituents of soils determined by X-ray diffraction (XRD).

Mineral	Chemical Formula	Weight Percent (%)				
Constituents		Lawson	Kamm	Red Wing	MnRoad	
Quartz	SiO ₂	52	48	46	44	
Plagioclase	(Na,Ca)AlSi₃O ₈	16	15	8	9	
K-Feldspar	KAISi₃O ₈	7	8	5	4	
Calcite	CaCO₃	NA	NA	2	2	
Dolomite	(Ca,Mg)CO₃	3	2	9	6	
Kaolinite	Kaolinite Al ₂ Si ₂ O ₅ (OH) ₄		2	2	2	
Chlorite	e $(Mg,AI)_6(Si,AI)_4O_{10}(OH)_8$		0.2	1	1	
Illite/Mica	$KAI_2(Si_3AIO_{10})(OH)_2$	6	6	2	3	
Montmorillonite	Montmorillonite Na _{0.3} (Al,Mg) ₂ Si ₄ O ₁₀ (OH) ₂ .xH ₂ O		19*	25	29	

Note: *randomly ordered mixed-layer illite/smectite with 90% smectite layer, NA = not applicable.

Table 3.7. Leachate pH for soils, fly ashes, and mixtures of soil-fly ash.

Sa	рН	
	Lawson	7.05
	Kamm	6.94
Soil	Red Wing	8.00
	Mn Road	8.27
	Sand	8.80
	Dewey	10.41
Fly ash	Presque Isle	11.68
	Columbia	12.55
	Dewey-Lawson	9.14
	Dewey-Kamm	9.55
	Dewey-Red Wing	10.37
	Dewey-Mn Road	10.30
	Dewey-Sand	10.32
	PI-Lawson	8.85
Soil-Fly ash Mixtures	PI-Kamm	9.40
	PI-Red Wing	9.90
	PI-Mn Road	9.22
	PI-Sand	9.98
	Columbia-Lawson	10.54
	Columbia-Kamm	10.77
	Columbia-Red Wing	12.28
	Columbia-Mn Road	11.00
	Columbia-Sand	11.11

Table 3.8. Concentration of elements representing acid- and base-forming components obtained from the leaching test as a function of pH.

Thy ook	Solution	Dissolved concentration (mg/L)						
Fly ash	рН	Ca	Mg	Al	В	Fe		
Dewey	10.41	271	0.16	80.8	11.0	0.01		
Presque Isle	11.68	128	0.01	5.60	16.3	0.01		
Columbia	12.55	134	0.01	7.95	1.96	0.04		



Figure 3.1. Locations where soils were obtained.

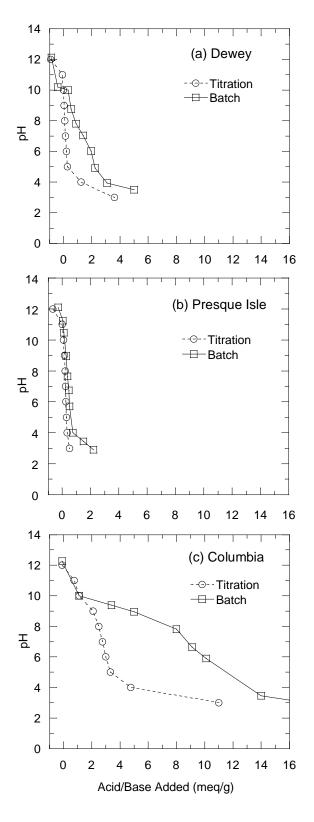


Figure 3.2. ANC curves from titration and batch tests on (a) Dewey, (b) Presque Isle, and (c) Columbia fly ash.

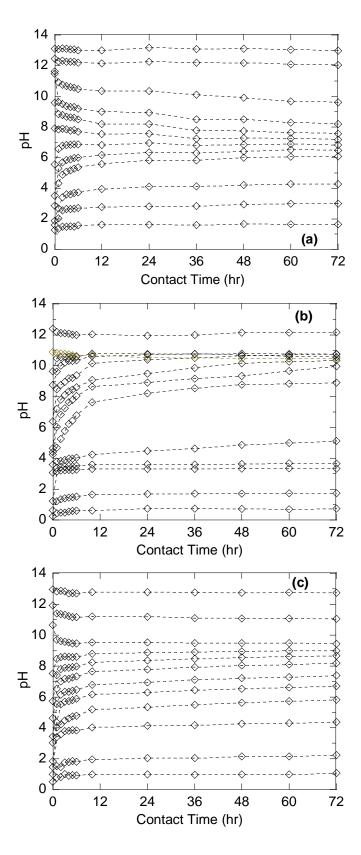


Figure 3.3. pH vs. time from kinetic batch tests on (a) Lawson soil, (b) Dewey fly ash, and a mixture of Lawson soil and Dewey fly ash (20%).

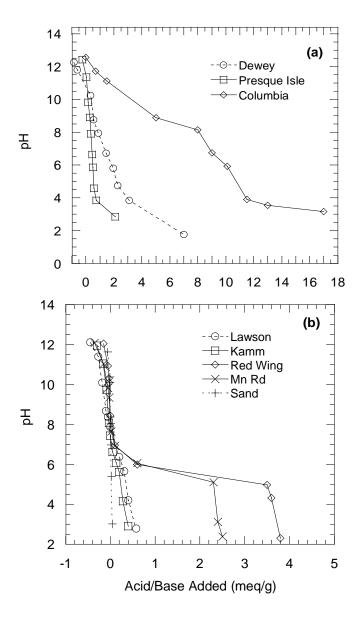


Figure 3.4. ANC curves obtained from batch test: (a) Dewey, Presque Isle, and Columbia fly ash and (b) Lawson soil, Kamm clay, Red Wing silt, MnRoad clay, and sand.

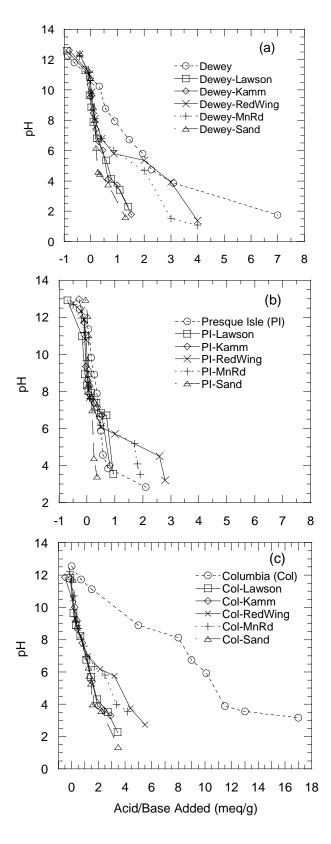


Figure 3.5. ANC curves obtained from batch test for soil-fly ash mixtures: (a) mixtures of Dewey and soil, (b) mixtures of Presque Isle and soil, and (c) mixtures of Columbia and soil.

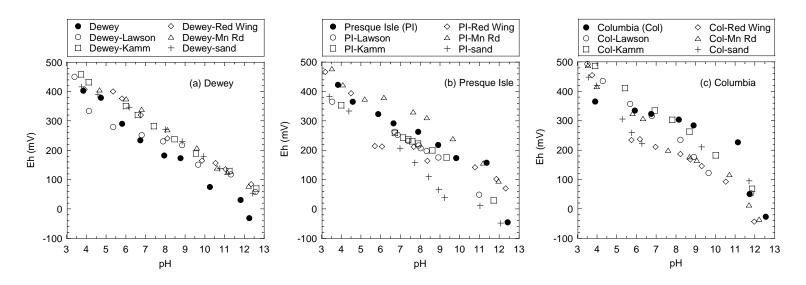


Figure 3.6. Redox potential as a function of pH for leachates from fly ashes and soil-fly ash mixtures: (a) Dewey fly ash, (b) Presque Isle fly ash, and (c) Columbia fly ash.

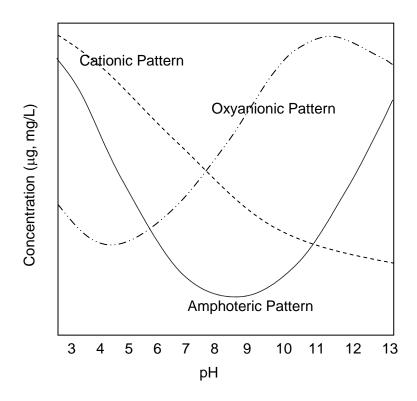


Figure 3.7. Conceptual illustration of leaching patterns as a function of pH. Modified after Kosson et al. (1996).

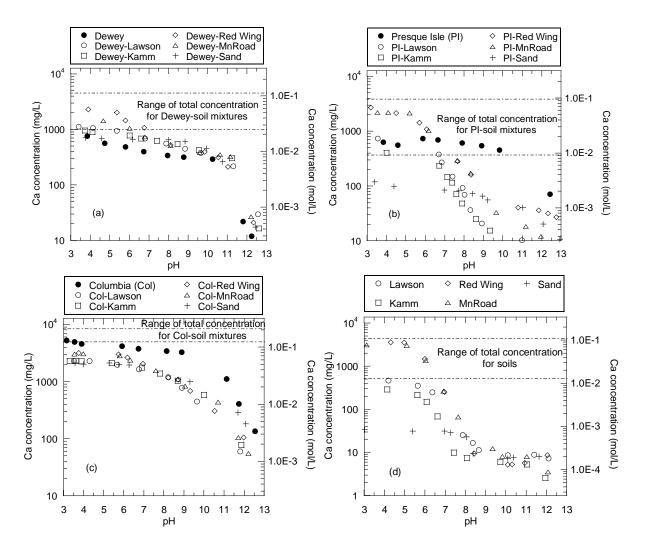


Figure 3.8. Concentrations of Ca as a function of pH in leachates from fly ashes, soil-fly ash mixtures, and soils: (a) Dewey fly ash, (b) Presque Isle fly ash, (c) Columbia fly ash, and (d) soils.

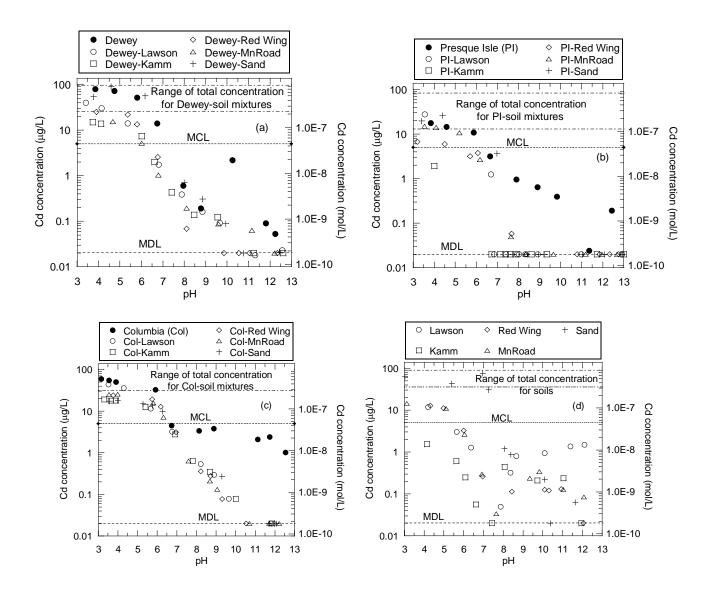


Figure 3.9. Concentrations of Cd as a function of pH in leachates from fly ashes, soil-fly ash mixtures, and soils: (a)

Dewey fly ash, (b) Presque Isle fly ash, (c) Columbia fly ash, (d) soils. Note: MDL = method detection limit,

MCL = maximum contaminant level.

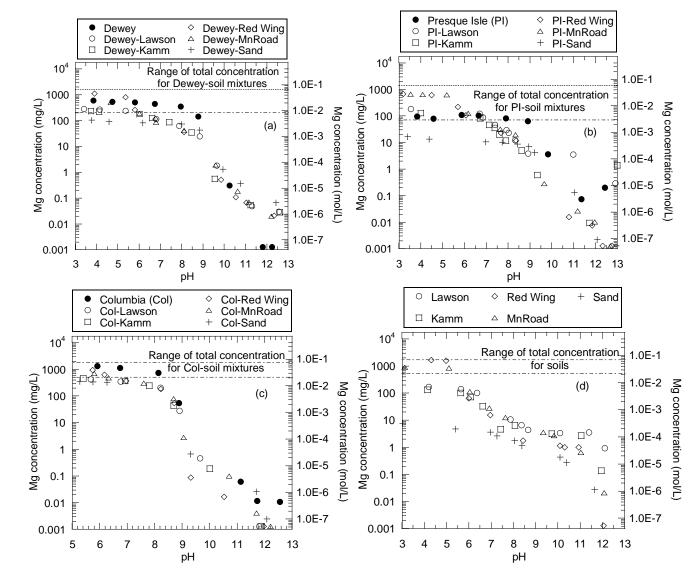


Figure 3.10. Concentrations of Mg as a function of pH in leachates from fly ashes, soil-fly ash mixtures, and soils: (a) Dewey fly ash, (b) Presque Isle fly ash, (c) Columbia fly ash, and (d) soils.

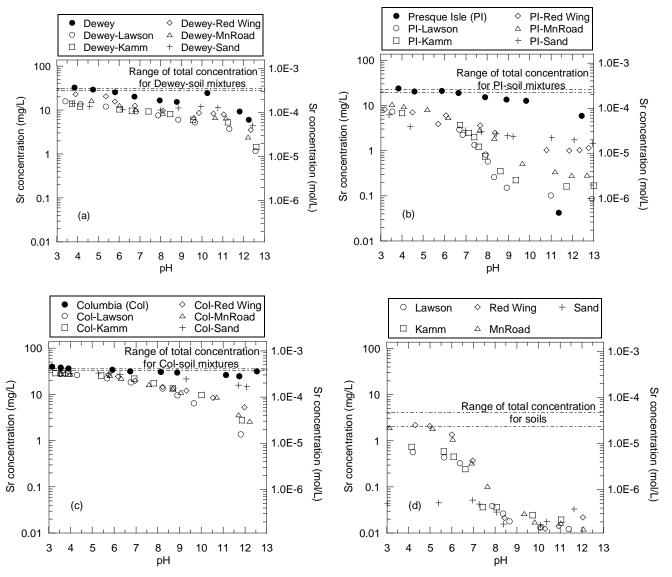


Figure 3.11. Concentrations of Sr as a function of pH in leachates from fly ashes, soil-fly ash mixtures, and soils: (a) Dewey fly ash, (b) Presque Isle fly ash, (c) Columbia fly ash, and (d) soils.

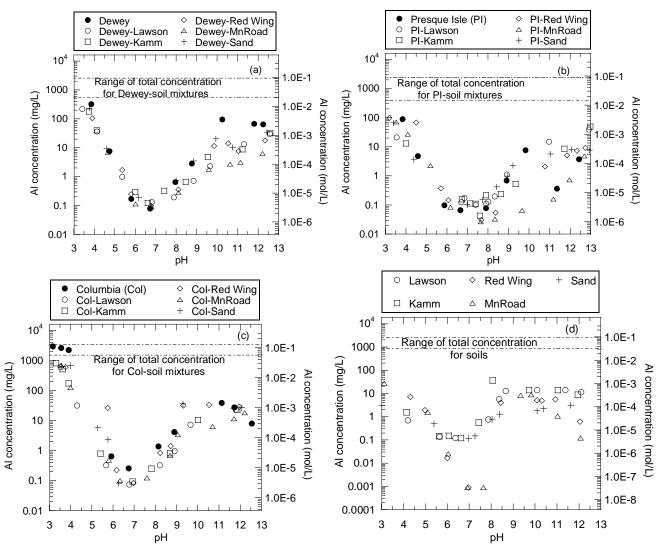


Figure 3.12. Concentrations of AI as a function of pH in leachates from fly ashes, soil-fly ash mixtures, and soils: (a) Dewey fly ash, (b) Presque Isle fly ash, (c) Columbia fly ash, and (d) soils.

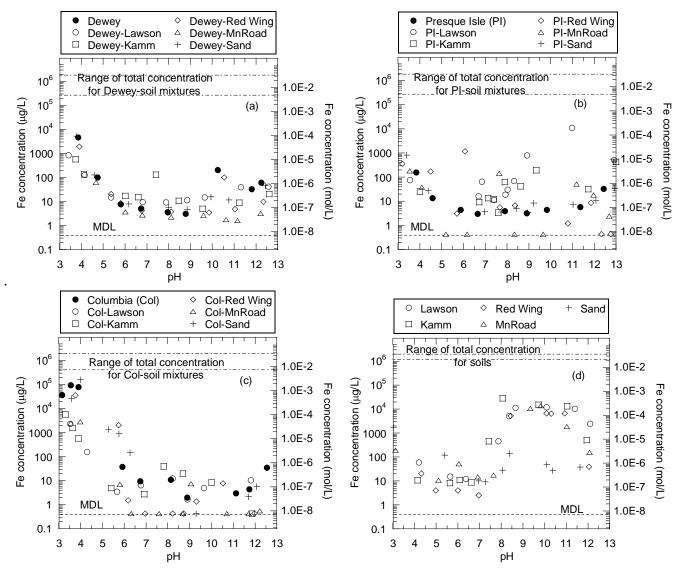


Figure 3.13. Concentrations of Fe as a function of pH in leachates from fly ashes, soil-fly ash mixtures, and soils: (a) Dewey fly ash, (b) Presque Isle fly ash, (c) Columbia fly ash, and (d) soils. Note: MDL = method detection limit.

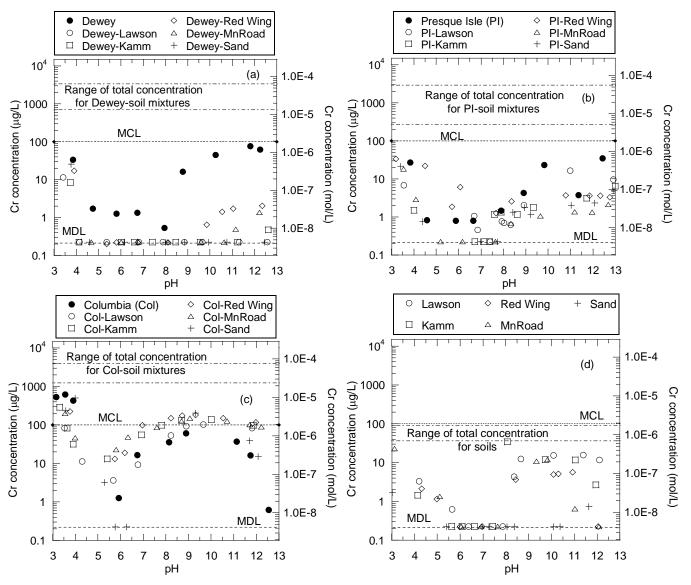


Figure 3.14. Concentrations of Cr as a function of pH in leachates from fly ashes, soil-fly ash mixtures, and soils: (a) Dewey fly ash, (b) Presque Isle fly ash, (c) Columbia fly ash, and (d) soils. Note: MDL = method detection limit, MCL = maximum contaminant level.

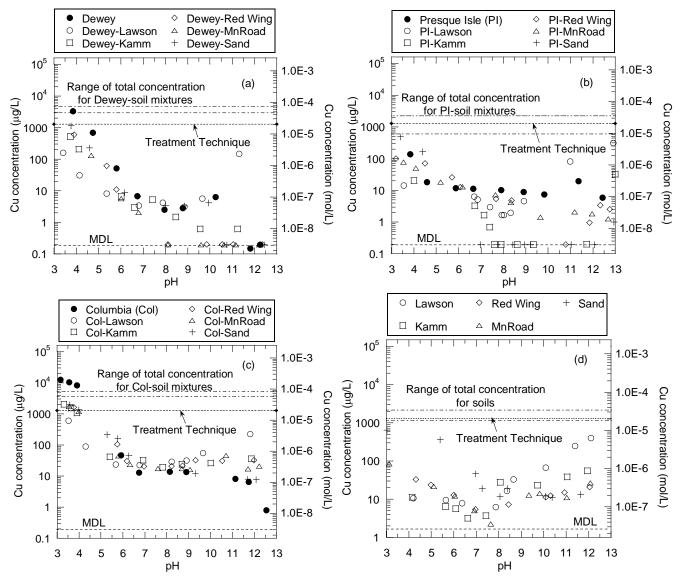


Figure 3.15. Concentrations of Cu as a function of pH in leachates from fly ashes, soil-fly ash mixtures, and soils: (a)

Dewey fly ash, (b) Presque Isle fly ash, (c) Columbia fly ash, and (d) soils. Note: MDL = method detection limit, MCL = maximum contaminant level.

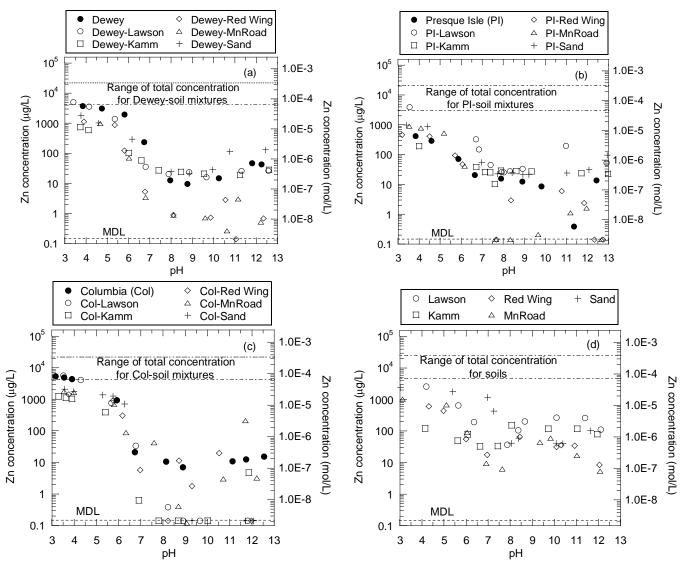


Figure 3.16. Concentrations of Zn as a function of pH in leachates from fly ashes, soil-fly ash mixtures, and soils: (a) Dewey fly ash, (b) Presque Isle fly ash, (c) Columbia fly ash, and (d) soils. Note: MDL = method detection limit.

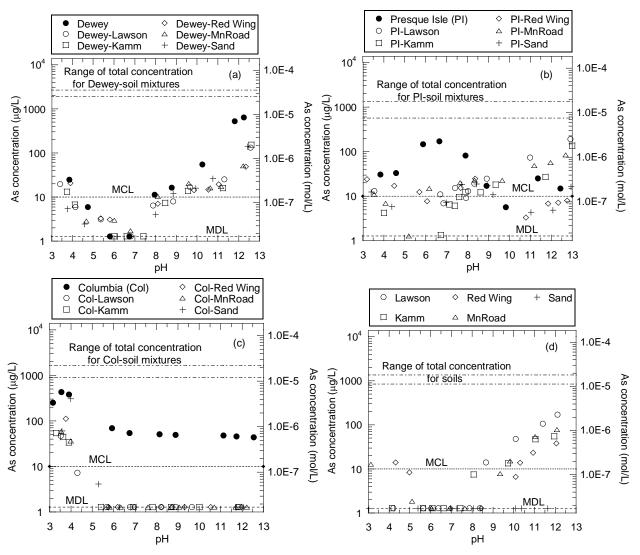


Figure 3.17. Concentrations of As as a function of pH in leachates from fly ashes, soil-fly ash mixtures, and soils: (a)

Dewey fly ash, (b) Presque Isle fly ash, (c) Columbia fly ash, and (d) soils. Note: MDL = method detection limit, MCL = maximum contaminant level

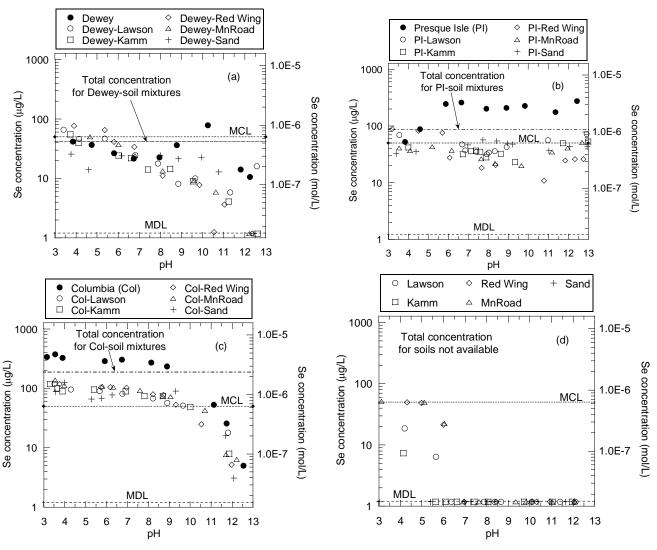


Figure 3.18. Concentrations of Se as a function of pH in leachates from fly ashes, soil-fly ash mixtures, and soils: (a) Dewey fly ash, (b) Presque Isle fly ash, (c) Columbia fly ash, and (d) soils. Note: MDL = method detection limit, MCL = maximum contaminant level.

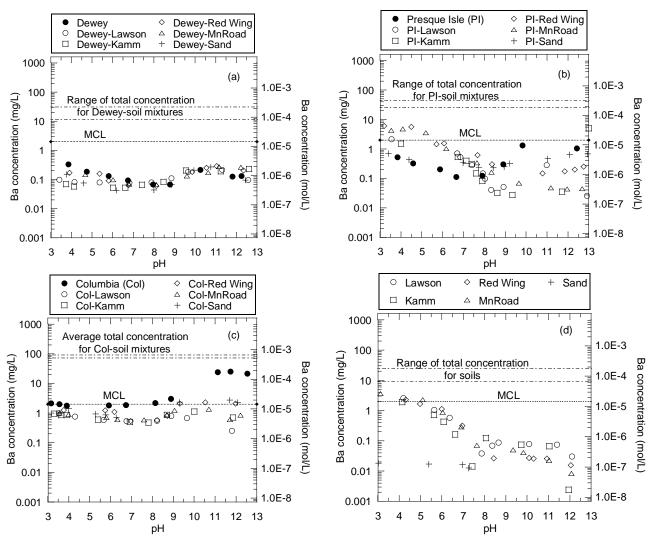


Figure 3.19. Concentrations of Ba as a function of pH in leachates from fly ashes, soil-fly ash mixtures, and soils: (a) Dewey fly ash, (b) Presque Isle fly ash, (c) Columbia fly ash, and (d) soils. Note: MCL = maximum contaminant level.

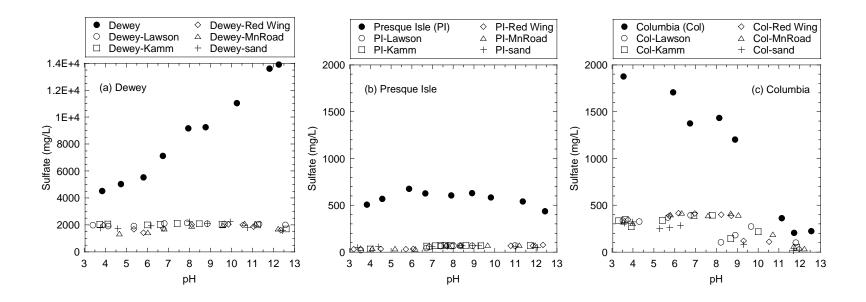


Figure 3.20. Sulfate concentrations as a function of pH in leachates from fly ashes and soil-fly ash mixtures: (a) Dewey fly ash, (b) Presque Isle fly ash, and (c) Columbia fly ash.

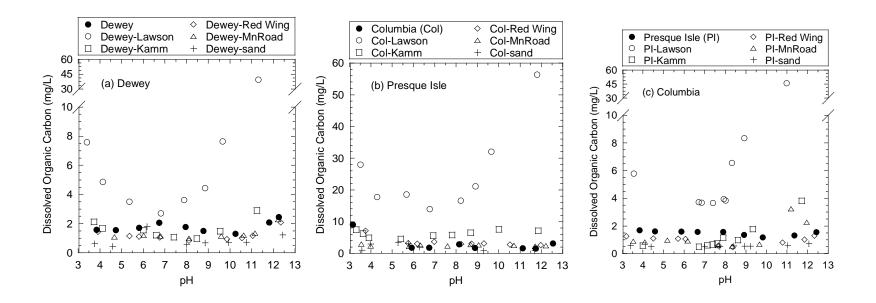


Figure 3.21. Dissolved organic carbon (DOC) concentrations as a function of pH in leachates from fly ashes and soil-fly ash mixtures: (a) Dewey fly ash, (b) Presque Isle fly ash, and (c) Columbia fly ash.

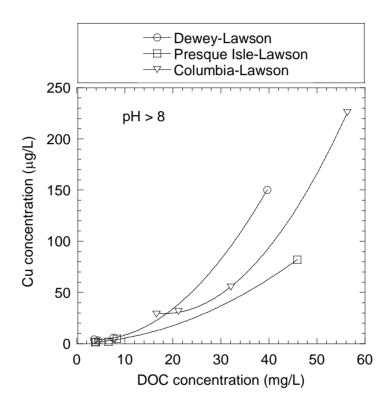


Figure 3.22. Relationship between Cu and dissolved organic carbon (DOC) in leachates from the mixtures of Lawson clay with Dewey, Presque Isle, and Columbia fly ash at pH > 8.

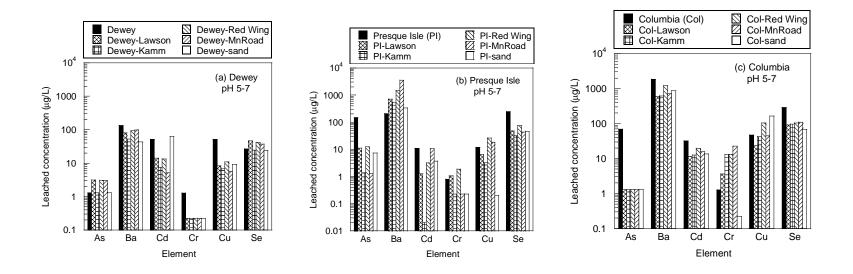


Figure 3.23. Concentrations of trace elements at pH 5-7 in leachates from fly ashes and soil-fly ash mixtures: (a) Dewey fly ash, (b) Presque Isle fly ash, and (c) Columbia fly ash.

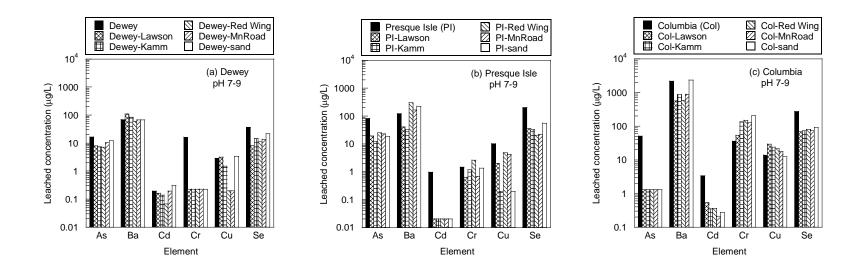


Figure 3.24. Concentrations of trace elements at pH 7-9 in leachates from fly ashes and soil-fly ash mixtures: (a) Dewey fly ash, (b) Presque Isle fly ash, and (c) Columbia fly ash.

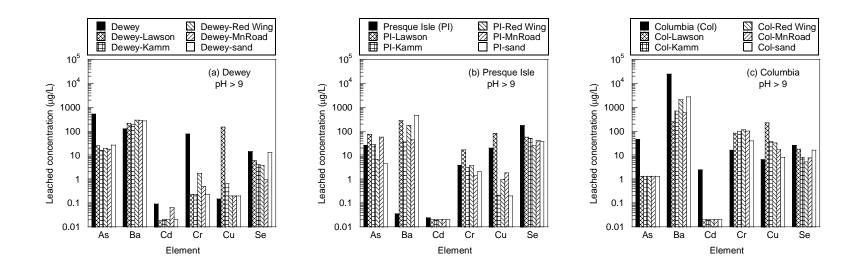


Figure 3.25. Concentrations of trace elements at pH > 9 in leachates from fly ashes and soil-fly ash mixtures: (a) Dewey fly ash, (b) Presque Isle fly ash, and (c) Columbia fly ash.

SECTION 4

GEOCHEMICAL MODELING

4.1 Introduction

Several leaching studies have identified two key equilibrium mechanisms controlling the release of constituents from combustion residues and leachate composition: solubility (dissolution-precipitation reactions) control and sorption control (Fruchter et al. 1990, Kosson et al. 1996, Dijkstra et al. 2002, Mudd et al. 2004, van der Sloot and Dijkstra 2004, Wang et al. 2004). Insight into mechanisms controlling the release of major and trace elements is needed for predicting solute concentrations in drainage from pavements employing soil stabilized with fly ash. If release is controlled by dissolution-precipitation reactions, geochemical equilibria models defined thermodynamic data can be used to predict aqueous concentrations assuming equilibrium between the leachate and potential solubility-controlling solids (Garavaglia and Caramuscio 1994, Apul et al. 2005). However, if release of an element is limited by sorption reactions or dissolution kinetics, predicting solute concentrations requires more complex models incorporating sorption or kinetic algorithms (Early et al. 1990, Fruchter et al. 1990, Mattigod et al. 1990, Reardon et al. 1995).

Release of elements controlled by dissolution-precipitation reactions begins as unstable mineral phases, mostly oxide anhydrous phases, dissolve when fly ash comes into contact with water (Reardon et al. 1995). Precipitation of more stable and less soluble hydrous secondary phases may also occur if the secondary phase has rapid dissolution-precipitation kinetics (Mattigod et al. 1990) and the dissolved concentration reaches saturation (Eary et al. 1990). Geochemical equilibria models are capable of

predicting the speciation of soluble species and saturation indices (SI) of minerals or solid phases for elements controlled by the precipitation-dissolution reactions defined by thermodynamic data (Allison et al. 1991). They have been used successfully to determine speciation of soluble species and to calculate saturation indices of solids and minerals phases in leachates from wastes and industrial byproducts (Fruchter et al. 1990, Garavaglia and Caramuscio 1994, van der Sloot 1996, Dijkstra et al. 2002, Mudd et al. 2004, Apul et al. 2005, Malviya and Chaudhary 2006, Cornelis et al. 2008b). However, none of the studies have investigated mechanisms controlling release of elements, especially trace elements from soil-fly ash mixtures.

The objective of this study was to examine whether leaching of elements from soil-fly ash mixtures is controlled by dissolution-precipitation reactions and to investigate how the type of soil and fly ash affect mechanisms controlling leaching. MINTEQA2 for Windows was used in this study to determine the predominant chemical species (oxidation state) of redox-sensitive elements in leachates and the state of saturation of the leachate with respect to mineral phases. Experimental data from pH-dependent leaching tests, including concentrations of cations and anions, leachate pH, and leachate Eh, were used as input. Tests were conducted on a range of soils and fly ashes used for soil stabilization in roadway construction projects in Wisconsin and Minnesota. The soils included organic clay, silt, clay, and sand. The fly ashes were cementitous Class C and off-specification high-carbon fly ashes.

4.2 Materials

Three fly ashes were used in this study: Dewey, Presque Isle, and Columbia fly ash. Table 4.1 presents information on each fly ash including type of coal and source, collection method, and type of storage and boiler used at the power plants. Dewey and Presque Isle fly ashes are referred to as 'off-specification' fly ashes because their

composition and properties do not meet the criteria for Class C or Class F ash in ASTM C 618. Columbia fly ash is classified as Class C fly ash (Table 4.2 and Table 4.3).

Four fine-grained soils (Lawson, Kamm, Red Wing, and MnRoad) and a sand (Portage) were used to represent the range of composition and properties of soils usually encountered in roadway construction in Wisconsin and Minnesota. Classifications and general properties of the soils are shown in Table 4.4. Lawson soil is highly plastic organic clay having the highest cation exchange capacity (CEC), which is consistent with the high organic matter and clay content of the soil. Kamm clay is moderately plastic clay having moderate CEC, organic matter, and clay content. Red Wing silt and MnRoad clay have low plasticity and relatively low percent clay and CEC. Portage sand is uniformly graded silica sand and has no measurable plasticity, clay fraction, or organic content.

Total elemental analysis of soils and fly ashes was conducted using US EPA Method 3050B (Table 4.5). Major elements for the soils and fly ashes include Al, Ca, Fe, K, Mg, Na, and P. The Red Wing and MnRoad soils contain greater amounts of Ca and Mg than the Lawson and Kamm soils, which is likely associated with dolomite [Mg,Ca(CO₃)] and calcite (CaCO₃) in these soils (Table 4.6). Columbia fly ash, a Class C fly ash, has the highest amount of Ca, which is consistent with results obtained from X-ray fluorescence spectrometry (XRF) (Table 4.3). Trace elements in the soils, including As, Cd, Co, Cr, and Zn, vary from non-detect to contents comparable to those in the fly ashes. Among the three fly ashes, Presque Isle fly ash contains the least As, Cd, Co, Cr, Cu, Mn, Mo, Sr, and Zn.

4.3 Experimental Methods

All of the fine-grained soils were prepared by air-drying followed by crushing until the soil passed the No. 10 sieve (2 mm opening). The air-dried fine-grained soils were then ground again using a mortar and pestle until the consistency was a fine powder. The sand was air dried, but was not sieved or crushed. Soil-fly ash mixtures were prepared by mixing the air-dried and crushed soil with 20% by weight fly ash and deionized (DI) water to achieve a target gravimetric water content of 25%. A study by Taştan (2005) found that the highest level of stabilization (strength and stiffness) of organic soil can be achieved when 20% fly ash is used. Each mixture was thoroughly blended, stored in sealed plastic bags, and allowed to cure in a 100% humidity room for 7 d prior to testing.

Leaching tests were performed for pH from 3 to 13 on the soils, fly ashes, and soil-fly ash mixtures. The tests were conducted in HDPE bottles with 40 g of dry crushed material (soils, fly ashes, and soil-fly ash mixtures) having a particle size < 2 mm at a LS of 10. Deionized (DI) water was added to the bottle in combination with HNO₃ or KOH to obtain each desired endpoint pH. All samples were rotated end-over-end at 28 ± 2 rpm for 72 hr. Kinetic pH equilibrium tests showed that a 72-hr contact time was sufficient to achieve equilibrium. After rotation, the suspension was allowed to settle and the supernatant was withdrawn and filtered through a 0.45- μ m membrane filter. An aliquot of unpreserved filtrate from each extraction was collected for measurement of pH and oxidation-reduction (redox) potential (E_b).

Leachates were analyzed to determine the concentration of dissolved organic carbon (DOC), sulfate, and dissolved major and minor elements, including Al, As, Ba, Ca, Cd, Cu, Cr, Fe, Mg, Na, Se, Sr, and Zn. DOC was analyzed on a Shimadzu TOC-5000 analyzer with ASI-5000 autosampler and Balston 78-30 high purity TOC gas generator. Organic carbon was converted to CO₂ by high-temperature combustion (690 °C) and quantified by a non-dispersive infrared detector. Sulfate concentration was determined by high-performance liquid chromatography (HPLC) using a Shimadzu

Liquid Chromatography Model LC-10ATvp equipped with system controller, degasser, auto-injector, column oven, and conductivity detector. Sulfate was separated from other anions on an Alltech Allsep anion column (51207 – 100 x 4.6 mm) using 4-mM p-hydroxybenzoic acid adjusted to pH 7.5 with lithium hydroxide as a mobile phase for elution. The column temperature was set at 35 °C and the flow rate was 1.0 mL/min. Elemental analysis was conducted with a Varian Vista-MPX ICP-OES using US EPA Method 6010B. Prior to ICP analysis, all samples were prepared and digested following Standard Methods 3010 and 3030 to reduce interference from organic matter and to convert metals associated with particulates to free metal forms (Clesceri et al. 1999).

Data corresponding to four pH values (Appendix D) were selected for modeling, representing slight acid conditions (pH 5-6), neutral conditions (pH 7-8), slightly alkaline conditions (pH 9-10), and highly alkaline conditions (pH >11).

4.4 Geochemical Analysis

MINTEQA2 was run in two different steps. The first step consisted of determining speciation (oxidation state) in the leachates, which was used to identify the predominant oxidation state of the redox-sensitive elements. The second step consisted of calculating aqueous concentrations of species in the leachates and the state of saturation of the leachates with respect to solids or minerals. Prior to the simulations, the MINTEQA2 database was amended with additional solubility constants of hydrolysis species, soluble complexes, and minerals of As- and Se-species (Appendix E) using the MINTEQA2 Database Editor.

4.4.1 Predominant Oxidation States

Speciation was determined by allowing redox and aqueous complexation reactions and using aqueous concentrations, pH and E_h data from the leaching tests as

input. When the equilibrium E_h and redox couple (oxidized and reduced form) are specified as equilibrium constraints, MINTEQA2 will calculate the amount of the element in each of the two oxidation states corresponding to the specified equilibrium E_h (Appendix F) (Allison et al. 1991). Once speciation of an element is known, the predominant oxidation state was determined for the following redox sensitive elements: As, Cr, Cu, Fe, and Se. Other elements observed in the leachate, including Al, Ba, Ca, Cd, Mg, Na, Sr, and Zn have low or no redox sensitivity elements and were not included in the speciation determination.

Predominant oxidation states identified from speciation results (Appendix G) are summarized in Table 4.7. The results showed that Cr and Se were mainly dominated by a reduced state [Cr(III) and Se(IV)], whereas As, Fe, and Cu existed in an oxidized state as As(V), Fe(III), and Cu(II). As, Cr, and Se are of particular of interest because they form oxyanions that can be present in a range of different species depending on the pH and redox potential. (Cornelis et al. 2008a).

Pentavalent arsenic [As(V)] was found to be a dominant oxidation state in all leachates, which is consistent with previous leaching studies on fly ash (Turner 1981, Fruchter et al. 1990, van der Hoek et al. 1996, Xu et al. 2001). Small amounts of As(III) can also co-exist with As(V) in fly ash (Shah et al. 2007). As a result, both As(V) and As(III) can be found in leachate. However, As(III) would be eventually oxidized to As(V) in the presence of oxygen (Cherry et al. 1979). Therefore, As(V) is the most likely predominant oxidation state under the leaching test conditions used in this study and was used in all subsequent analyses.

Trivalent chromium [Cr(III)] was found to be predominant for most of the leachates (82%). Rai and Szelmeczka (1990), Garavaglia and Caramuscio (1994), Reardon et al. (1995), and Cornelis et al. (2008a) also report Cr(III) as a dominant species in fly ash leachates. Solubility is an important factor determining speciation of Cr

in leachates because Cr(III) is less soluble than Cr(VI) (Rai and Szelmeczka 1990, Reardon et al. 1995). Concentrations of Cr in leachates from fly ashes at neutral pH were very low (1.53x10⁻⁸ – 3.19x10⁻⁷ mol/L, or 0.03%-4.68% of the available Cr for fly ash) relative to the total concentration of Cr in the solid (Table 4.5), indicating low solubility of Cr. Based on the solubility, Cr(III) is more likely a dominant state and was selected for modeling study for the entire pH range of 5-13.

Selenium (IV) was identified as the dominant Se species in all leachates (Appendix G). The presence of Se(IV) in both fly ash and fly ash leachates has been reported by Niss et al. (1993), Reardon et al. (1995), van der Hoek et al. (1996), Jackson and Miller (1999), Ariese et al. (2002), and Narukawa et al (2005). Calcium selenite [CaSeO₃] is believed to be a major source of the Se(IV) in fly ash (Seames and Wendt 2000). However, the aerobic conditions during leaching tests should favor the oxidized state [Se(VI]) as selenate [SeO₄²⁻]. Mattigod et al. (1990) indicate that native Se should be oxidized to Se(IV) and Se(VI) in oxygenated environments. van der Hoek et. al (1996) also indicates that a minor amount of Se(VI) is present on the fly ash surface. Therefore, Se(VI) may also be present in fly ash leachate.

A confounding factor is the potential underestimate of E_h from the platinum (Pt) electrode used in this study. In natural waters, the redox potential measured by a Pt electrode in the presence of atmospheric oxygen can be approximately 0.4-0.5 V lower than the upper limit of water stability on E_h -pH diagram (Langmuir 1997). This means that the measured E_h is not thermodynamically accurate, and could possibly lead to an interpretation of reducing conditions by MINTEQA2 rather than oxidizing conditions [i.e., Se(IV) rather than Se(VI)].

Because speciation was not directly determined, the oxidation states can only be inferred from the measured redox potential and speciation results from MINTEQA2. No

conclusive evidence exists to define the state of Se in the system. Accordingly, Se was modeled in the reduced state [Se(IV)] and oxidized state [Se(VI)].

4.4.2 Aqueous Phase Composition and SI Calculation

Aqueous phase equilibrium composition and SI of all leachates with respect to solids or minerals were computed by allowing aqueous complexation reactions at fixed pH, as suggested by Apul et al. (2005). Input data included the leachate pH and aqueous concentration of the components. Components corresponding to the predominant oxidation states identified previously were selected for the simulations, which include Al³⁺, As(V) as H₃AsO₄, Ba²⁺, Ca²⁺, Cd²⁺, Cu²⁺, Cr(III) as Cr(OH)₂+, Fe³⁺, Mg²⁺, Na⁺, Se(IV) as HSeO₃ or Se(VI) as SeO₄²⁻, Sr²⁺, Zn²⁺, Cl⁻, CO₃²⁻, PO₄³⁻, and SO₄²⁻. Data for Cl⁻ and PO₄³⁻ concentrations were not available. Thus, the Cl⁻ concentration was approximated as the concentration of Na⁺ (i.e., all Cl⁻ was from dissolution of NaCl), and all P was assumed to exist as PO₄³⁻. The aqueous phase concentration analysis and the SI calculation were performed assuming equilibrium between the leachate and potential solubility-controlling minerals in the solid in an open system at 25 °C under the influence of atmospheric CO₂.

The conditions in the leaching test are assumed to be under influence of atmospheric $CO_{2(g)}$ because slurries and leachates were exposed to the atmosphere during preparation procedures before the leaching test and during sample collection and filtration after the leaching test. Atmospheric $CO_{2(g)}$ was also not precluded from a headspace of 20% of the leaching test bottle volume during the extraction. Accordingly, the system in this study is assumed to be in equilibrium with the partial pressure of atmospheric CO_2 at $10^{-3.5}$ atm (3.16 x10⁻⁴ atm, or 32.02 N/m²) (Langmuir 1997, Mudd et al. 2004). Mudd et al. (2004) showed that including the effect of CO_2 is important for the

modeling study when the system is exposed to atmospheric CO₂ because CO₂ greatly affects the carbonate geochemistry in the leachate and the solubility-controlling solids.

MINTEQA2 accounts for deviations from ideality by expressing the *activity* of each species in solution rather than actual concentration. Single ion activity coefficients were computed via the Davies equation using the ionic strength of the solutions calculated from leachate concentrations (Appendix F). MINTEQA2 computes the state to which the solution is undersaturated or oversaturated with respect to various minerals and solids in the MINTEQA2 database (Appendix F) using the computed activities. Potential controlling-solids or minerals were identified based on the saturation index (i.e., $-1 \ge SI \le +1$) and chemical composition consistent with the elements and minerals in fly ash and soil (Polettini and Pomi 2004, Dijkstra et al. 2006).

Log activity diagrams were created by graphing calculated log activities of elements of interest obtained from MINTEQA2 vs. leachate pH to discern whether the concentration of the elements of interest was controlled by mineral solubility. If release of an element is controlled by mineral solubility, calculated activities of elements of interest should consistently fall in close proximity to the stability/solubility line of the mineral or solid (Garavaglia and Caramuscio 1994). Elements that are not solubility-controlled are indicated by either significant oversaturation or undersaturation with respect to the solid/mineral stability line.

4.5 Mechanisms Controlling Leaching

Concentrations of Al, Ca, Fe, Mg, Ba, Cd, Cu, Cr, Sr, and Zn in the leachates from fly ash and soil-fly ash mixture were found to be consistent with the dissolution/precipitation of solid/minerals. Table 4.7 summarizes the dominant oxidation state and controlling-solids for each element of interest. Oxide and hydroxide minerals apparently control leaching of Al, Fe, Cr and Zn, and carbonate minerals appear to

control leaching of Mg and Cd. Leaching of Cu is likely controlled by oxides and/or carbonate minerals. Both carbonate and sulfate minerals are found to be controlling solids for Ca, Ba, and Sr depending on the leachate pH. Leaching of As and Se is not solubility-controlled and no geochemical reactions were elucidated based on the results from this study.

4.5.1 Oxide and Hydroxide Minerals

Leaching of Al, Fe, Cr, Cu, and Zn from the fly ashes and the soil-fly ash mixtures are most likely controlled by oxides and hydroxides minerals/solids (also see Section 4.4.2 for discussion on Cu). This is in good agreement with the XRF data (Table 4.3), especially Al and Fe, which show that a complex aluminosilicate comprised of Al₂O₃, Fe₂O₃, and SiO₂ was a major mineral, as has been reported in past studies (Theis and Wirth 1977a, Adriano et al. 1980). When fly ash is contacted with water, dissolution and hydrolysis of these oxides occur, and ultimately metal hydroxide precipitates are formed (Talbot et al. 1978, Khanra et al. 1998).

In the pH range of 5-13, concentrations of Al in all leachates are consistent with dissolution-precipitation of aluminum hydroxides, including amorphous Al(OH)₃, gibbsite [crystalline Al(OH)₃], and boehmite [γ -AlO(OH)] (Figure 4.1). Aluminosilicates, such as mullite (Al₆Si₂O₁₃), are believed to be a source of Al³⁺ that forms the aluminum hydroxide precipitates (Roy and Griffin 1984). Mullite could have been one of the controlling solids for Al in the fly ash and soil-fly ash leachates, but no conclusion can be made due to a lack of mineralogical data and the unavailability of mullite in the MINTEQA2 database. Fruchter et al. (1990), Mattigod et al. (1990), Murarka et al. (1992), Garavaglia and Caramuscio (1994), and Mudd et al. (2004) suggest that amorphous Al(OH)₃ and gibbsite control Al in fly ash leachates. Roy and Griffin (1984) found that amorphous

Al(OH)₃ and gibbsite control Al in acidic fly ash extracts, whereas boehmite, metastable phase of gibbsite, control Al in alkaline fly ash extracts

Iron is another major element for which the leachate concentration is controlled by a hydroxide mineral, ferrihydrite [Fe(OH)₃], over the pH range of 5-13 (Figure 4.2). Mattigod et al. (1990) and Garavaglia and Caramuscio (1994) also indicate that ferrihydrite is a controlling solid for Fe in fly ash leachates. Iron oxide, hematite [Fe₂O₃], can also be a controlling solid for Fe. Even though hematite is not predicted by MINTEQA2, it is found to be a primary mineral phase of Fe in the fly ashes (Table 4.3). Rai et al. (1987a) report that leaching of Fe from coal ash in short-term and long-term batch leaching experiments is controlled by solubility of both Fe oxide and hydroxide.

Amorphous $Cr(OH)_3$, crystalline $Cr(OH)_3$, and Cr_2O_3 have comparable solubilities and are identified as potential controlling oxide and hydroxide solids for Cr^{3+} (Figure 4.3). Reardon (1995) and Rai and Szelmeczka (1990) have reported that leaching of Cr^{3+} from fly ash is controlled by $Cr(OH)_3$. Chromium hydroxides are likely to be formed in the leachates, whereas Cr_2O_3 is originally present in the fly ashes (Table 4.3). The presence of Cr_2O_3 as a primary phase in fly ash was also reported by Theis et al. (1982). In materials enriched with Fe, Cr(III) can form solid solutions with amorphous iron hydroxide [(Fe,Cr)(OH) $_{3(am)}$] that are more likely to control aqueous Cr(III) concentrations rather than $Cr(OH)_3$ (Rai et al. 1987a, Rai and Szelmeczka 1990). However, data from this study could not be assessed with the formation of $(Fe,Cr)(OH)_{3(am)}$.

Zincite [ZnO] and zinc hydroxide [Zn(OH)₂] were identified as potential controlling solids for Zn²⁺ (Figure 4.4), although slight undersaturation with respect to these solids was observed. Zincite is a primary phase in fly ash (Theis et al. 1982) and has been reported to control leaching of Zn in fly ash leachate (Murarka et al. 1992, Garavaglia and Caramuscio 1994). Formation of Zn(OH)₂ could have occurred later in the leachates

after Zn leached from the solid phase. Shuman (1977) proposed that Zn may form Zn(OH)₂ upon sorption to hydrous Al oxide under alkaline conditions.

Undersaturation can be caused by insufficient availability of the element in the solid phase that can dissolve, incomplete dissolution due to slow kinetics, or sorption (Allison et al. 1991). To evaluate whether these factors may have contributed to the undersaturation that was observed, additional simulations were conducted over the pH range of 5-13 using "potential maximum concentrations" corresponding to complete dissolution of Zn in the solid phase.

When "potential maximum concentrations" were employed, the Zn activity increased 2-5 orders of magnitude and approached the solubility lines for zincite and zinc hydroxide throughout the pH range of 8-13 (Figure 4.4). An increase in leached concentrations implies that Zn²+ in the solid phases was incompletely dissolved. Undersaturation of Zn in the pH 8-13 in the leachates from fly ashes and soil-fly ash mixtures in this study may have been due to sorption processes. Sorption processes, such as surface complexation or surface precipitation, have been reported to control leaching of Zn from waste materials produced at high temperatures, such as bottom ash from municipal solid waste incinerator (MSWI) (Meima and Comans 1998, Dijkstra et al. 2006) and weathered steel slag (Apul et al. 2005). Sorption processes are reported to be responsible for undersaturation with respect to Zn-minerals in leachates from MSWI bottom ash (Polettini and Pomi 2004). In contrast, the undersaturation of Zn at pH 5-7 even with "potential maximum concentrations" is probably due to insufficient availability of Zn in the solid phase.

4.5.2 Carbonate Minerals

Carbonate minerals were found to control leaching of Mg and Cd in the pH range of 8-13. Dolomite [Mg,Ca(CO₃)₂] and magnesite [MgCO₃] have comparable solubilities and appear to be controlling solids for Mg (Figure 4.5). Garavaglia and Caramuscio (1994) identified dolomite as a controlling solid in fly ash leachates collected in lysimeter test cells. Apul et al. (2005) reports dolomite as a controlling solid in steel slag leachates obtained from pH stat leaching tests.

Simulations based on "potential maximum concentrations" were conducted to determine if sufficient Mg²⁺ was available to attain equilibrium with dolomite and magnesite at pH 5-7. Predictions from these simulations are shown in the lower row of Figure 4.5. Although the activities are closer to the stability lines, undersaturation is evident. This implies that undersaturation of Mg²⁺ at pH 5-7 is likely due to insufficient availability of Mg in the solid phase, which is similar to undersaturation in Zn in the same pH range.

Garavaglia and Caramuscio (1994), Apul et al. (2005), and Dijkstra et al. (2006) report brucite [Mg(OH)₂] as a solid controlling Mg²⁺ in leachate at high pH. However, brucite is unlikely the controlling solid for Mg in these leachates despite the presence of periclase [MgO] in the three fly ashes. Based on the SI, all leachates are significantly undersaturated with respect to brucite (i.e. -8.84 > SI < -2.01) (Appendix H). However, formation of Mg(OH)₂ may have been responsible for the low or non-detectable level of Mg in some of the leachates under highly alkaline conditions (pH >11) (Warren and Dudas 1984).

Otavite $[CdCO_{3(s)}]$ was identified as potential solubility-controlling solids for Cd at pH > 8 (-2.3 > SI < -0.02) (Figure 4.6 and Appendix H). The finding is consistent with van der Sloot et al. (1996), whom reports otavite as a controlling solid for Cd in leachates

from MSWI bottom ash and from sewage amended soil at pH 6 and pH 9-10. Early et al. (1990) also suggest that the Cd concentrations are controlled by otavite for fly ash leachate in slightly acid to alkaline pH.

Malachite [Cu₂(OH)₂CO₃] and tenorite [CuO] have comparable solubilities and appear to be potential controlling solids for Cu when pH > 7 (-2.0 > SI < -2.0) (Figure 4.7 and Appendix H). Fruchter et al. (1990) indicates that tenorite is the most likely solubility-controlling solid phase for Cu among other solids that may be present in near-surface geologic environments, including malachite, Cu₄SO₄(OH)₆, and Cu(OH)₂. Tenorite has also been found as a common ore mineral under oxidizing conditions (Rai et al. 1987a) similar to the extraction conditions in this study. Tenorite as a controlling solid for Cu in fly ash leachates is also identified by Eary et al. (1990), Fruchter et al. (1990), Murarka et al. (1992), and Garavaglia and Caramuscio (1994). However, malachite has been identified as a controlling solid for Cu in fly ash pond leachate by Theis and Richter (1979) and in MSWI bottom ash leachates by Dijkstra et al. (2006).

Undersaturation is evident for both Cd (Figure 4.6) and Cu (Figure 4.7), especially at pH 5-7 and for pH > 10. Even when "potential maximum concentrations" were used in the simulations, undersaturation was still pronounced (not shown). Substantial undersaturation, particularly under strongly alkaline conditions, is unanticipated when all Cd and Cu in the solid phases are assumed to dissolve.

Inspection of the species distribution of dissolved Cd and Cu complexes and their activities revealed that a majority of the dissolved Cd and Cu was present as Cd(CO₃)₂²-(aq) and Cu(CO₃)₂²-(aq) at concentrations several orders of magnitude higher than other dissolved Cd and Cu species. When Cd(CO₃)₂²-(aq) was excluded and actual leachates concentrations were used in the simulations, the Cd²⁺ activity was close to saturation with respect to otavite for pH 8-13. With an exception in the pH range of 5-7, only slightly undersaturation was observed (Figure 4.8). Similarly, the Cu²⁺ activity became saturated

with respect to tenorite when actual leachates concentrations were used and $Cu(CO_3)_2^{2-}$ (aq) was excluded, except for pH 5-7 (Figure 4.9). Because simulations including the species $Cd(CO_3)_2^{2-}$ (aq) and $Cu(CO_3)_2^{2-}$ (aq) underestimate the activity of Cd^{2+} (aq) and Cu^{2+} (aq), undersaturation is predicted when soluble Cd and Cu concentrations are actually more than sufficient to saturation with respect to the minerals.

The significance of $Cd(CO_3)_2^{2^-}_{(aq)}$ and $Cu(CO_3)_2^{2^-}_{(aq)}$ is ambiguous as $Cd(CO_3)_2^{2^-}_{(aq)}$ has not been studied or reported as frequently as $CdCO_{3(aq)}$. Archer (1998) cites studies that report the formation constant for the double carbonate $[Cd(CO_3)_2^{2^-}_{(aq)}]$, but only summarizes and discusses the formation constant for single carbonate $[CdCO_3^{0}_{(aq)}]$. This suggested that the significant carbonate species is $CdCO_{3(aq)}$ and that the double carbonate $Cd(CO_3)_2^{2^-}_{(aq)}$ is less important species. Similarly, Bilinski et al. (1976) concludes that carbonate species are less significant for Cd than for other metals at concentrations representative of groundwater (i.e., ~10⁻⁶ M). The $Cu(CO_3)_2^{2^-}_{(aq)}$ species is presumed insignificant like $Cd(CO_3)_2^{2^-}_{(aq)}$. Based on the findings reported in Figure 4.8 and 4.9, simulations with $Cd(CO_3)_2^{2^-}_{(aq)}$ and $Cu(CO_3)_2^{2^-}_{(aq)}$ excluded are likely to provide more reasonable and reliable results than those with $Cd(CO_3)_2^{2^-}_{(aq)}$ and $Cu(CO_3)_2^{2^-}_{(aq)}$ and $Cu(CO_3)_2^{2^-}_{(aq)}$ and $Cu(CO_3)_2^{2^-}_{(aq)}$ and $Cu(CO_3)_2^{2^-}_{(aq)}$ included.

Simulations based on "potential maximum concentrations" with $Cd(CO_3)_2^{2-}_{(aq)}$ excluded predict undersaturation with otavite at pH 5-7 and oversaturation at pH > 9 (Figure 4.8). Undersaturation with respect to otavite observed at pH 5-7 is similar to those occurring for Mg^{2+} and Zn^{2+} in the same pH range, where availability in the solid phase limits dissolved concentrations. An increase of the Cd^{2+} activity relative to those obtained from leachate concentrations indicates that some of the Cd^{2+} in the samples has not dissolved, which is similar to Cu at pH 5-7 when "potential maximum concentrations" were used and $Cu(CO_3)_2^{2-}_{(aq)}$ was excluded in the simulations (Figure 4.9).

Undersaturation based on leachate concentrations and exclusion of double carbonate species for Cd at pH 5-13 (Figure 4.8) and for Cu at pH 5-7 (Figure 4.9) represents a system where adsorption and slow dissolution are logical explanations. If kinetic data is available and the activities plotted in the diagram based on the leachate concentrations do not change over time, perhaps slow dissolution kinetics is not the factor inducing the undersaturation observed. Then adsorption is more likely to be responsible for undersaturation of Cd and Cu in fly ash leachates, especially in neutral to alkaline pH range (Theis and Wirth 1977a). However, the conclusion of whether reaction kinetic or sorption is attributed to the undersaturation can not be made based on data from this study.

4.5.3 Carbonate and Sulfate Minerals

Carbonate and sulfate minerals were found to have a prominent role in controlling the leaching of Ca, Ba, and Sr depending on the leachate pH. Ca, Ba, and Sr follow a similar pattern as shown in Figure 4.10, 4.11, and 4.12. Sulfate minerals appear to control Ca, Ba, and Sr in the leachate at slightly acid to alkaline pH (pH 5 to 9-10), whereas carbonate minerals became more important for highly alkaline pH (pH >10).

Calcium and sulfur are among major soluble elements leached from fly ashes and soil-fly ash mixtures. Warren and Dudas (1984) found that most of the Ca leached from fly ash is associated with CaO on the surface of ash particles, and is relatively unstable compared with other major oxides present in fly ash (Elseewi et al. 1980). Sulfur leached from fly ash exists as sulfate (SO₄²⁻) under oxidizing conditions (Fruchter et al. 1990). Sulfate concentrations in leachates from the fly ashes were found to be very high (1,411 to 13,912 mg/L), especially for the Dewey fly ash.

Gypsum [CaSO₄] and anhydrite [CaSO₄.2H₂O], which are commonly found in fly ash (Warren and Dudas 1985, Rai et al. 1987a), were identified as potential solubility-

controlling solids for Ca at slightly acid to alkaline pH (pH 5-9) (Figure 4.10). Slight undersaturation with respect to gypsum and anhydrite occurs in this pH range, which is probably due to incomplete dissolution of mineral phases or insufficient minerals in the solid phase. Under alkaline conditions, when carbonate species (CO₃²⁻) become more important (Stumm and Morgan 1996), calcite [CaCO₃] and/or aragonite [CaCO₃] controls the Ca²⁺ activity. However, the leachates were oversaturated with respect to calcite at alkaline pH (pH>9). Kirby and Rimstidt (1994) also report oversaturation with respect to calcite in MSWI leachates.

Oversaturation with respect to calcite in the presence of gypsum is due to the common ion effect when Ca comes from sources other than dissolution of calcite (Langmuir 1997, Al-Barrak and Rowell 2006). Dissolution of gypsum that is much more soluble than calcite contributes Ca into the leachate, providing Ca as a common ion in the leachates and causing precipitation of calcite (Equation 1) (Langmuir 1997):

$$CaSO_4.2H_2O_{(s)} + 2HCO_3^{-} \rightarrow CaCO_3 + SO_4^{2-} + 2H_2O + CO_2$$
 (1)

Other studies have reported that the Ca concentration in fly ash leachate is controlled by gypsum or anhydrite and calcite or aragonite. Roy and Griffin (1984) concluded that anhydrite controls leaching of Ca from fly ashes, but Ca concentrations in highly alkaline solutions in contact with atmospheric $CO_{2(g)}$ are controlled by calcite solubility. Mattigod et al. (1990) report that Ca concentrations in fly ash leachate are controlled by gypsum at acidic to neutral pH, and by calcite at alkaline pH. Both calcite and aragonite control the leaching of Ca from coal fly ash when the system is in equilibrium with atmospheric $CO_{2(g)}$ (Mudd et al. 2004). Calcite and aragonite have been identified by other studies (Warren and Dudas 1985, Kirby and Rimstidt 1994) as one of important carbonate minerals controlling Ca in combustion fly ash and MSWI leachates.

Dissolution and precipitation of gypsum and anhydrite also control sulfate concentration in fly ash leachate (Mudd et al. 2004), which reacts with Ba and Sr to form

Ba-sulfate and Sr-sulfate. Barium and Sr can also form sparingly soluble carbonate compounds (Fruchter et al. 1990). The behavior and geochemical controls of Ba and Sr are complex and related, as they can exist in pure sulfate or carbonate minerals and may also exist as Ba-Sr co-precipitates (McBride 1994).

The Ba concentration is independent of pH from pH 5 to 10 and is likely controlled by barite [BaSO₄], even though slight oversaturation is evident (Figure 4.11). In strongly alkaline pH (pH > 10), witherite [BaCO₃] is less soluble than barite (Eary et al. 1990). As a result, witherite controls Ba concentration over barite for pH > 10. Witherite controls Ba under alkaline conditions in ash leachates was also observed by Eary et al (1990) and Mudd et al.(2004).

The leaching behavior of Sr is analogous to Ca and Ba when sulfate and carbonate minerals are potential solubility controlling solid for Sr (Figure 4.12). Celestite [SrSO₄] was found to control leaching of Sr²⁺ at approximately pH 5-8, whereas strontianite [SrCO₃] was a dominant controlling mineral under alkaline conditions. Previous studies have also identified celestite as potential controlling solid for Sr in fly ash leachates at acid to slightly alkaline pH (Garavaglia and Caramuscio 1994, Reardon et al. 1995, Mudd et al. 2004). Eary et al. (1990) and Garavaglia and Caramuscio (1994) report that strontianite controls Sr at highly alkaline pH.

Some studies have reported the formation of Ba-Sr sulfate co-precipitate in fly ash leachates, yielding barite-celestite or (Ba,Sr)SO₄ (Eary et al. 1990, Fruchter et al. 1990, Mudd et al. 2004). In acidic to mildly alkaline pH, the leachates are approximately an order of magnitude oversaturated with respect to barite (Figure 4.11) and undersaturated with respect to celestite up to an order of magnitude (Figure 4.12). These characteristics are associated with the formation of a solid-solution of Ba-Sr sulfate (Ainsworth and Rai 1987), which has been noted by Eary et al. (1990), Fruchter et al. (1990), and Mudd et al. (2004).

Because Sr easily substitutes for Ba, substantial quantities of Sr could be removed from leachates in the form of a (Ba,Sr)SO₄ solid solution, the solubility of which is considerably lower than that of celestite (Reardon et al. 1995). In addition, celestite ($K_{sp} = 10^{-6.62}$) is less likely to precipitate due to its high solubility compared to barite ($K_{sp} = 10^{-9.88}$) and the lower solid phase concentration of Sr in the ashes and soils relative to Ba. As a result, undersaturation with respect to celestite and oversaturation with respect to barite were observed.

However, other studies have reported that Ba could be potentially controlled by both barite and Ba(S,Cr)O₄ solid solutions (Fallman 2000, Astrup et al. 2006). Therefore, the concentrations of Ba and Sr are potentially controlled by dissolution-precipitation of barite and celestite, (Ba,Sr)SO₄ solid solution or Ba(S,Cr)O₄ solid solution.

Oversaturation of the leachates with respect to carbonate minerals is again observed for witherite (Figure 4.11) and strontianite (Figure 4.12). For the case of witherite and strontianite, oversaturation of carbonate minerals observed may be due to (1) incomplete thermodynamic data for carbonate minerals and aqueous complexes in the MINTEQA2 database used in the study, (2) formation of more soluble nonstoichiometry (i.e., solid solution) and/or small (submicron) particle sizes of the carbonates in leachate rather than well-crystallized pure phases assumed in MINTEQA2, (3) different solution models used to define the mineral $K_{\rm sp}$ (some of the $K_{\rm sp}$ obtained from the literature reviews) and in the calculation of saturation index, (4) inhibition of carbonate nucleation by adsorbed substances, and (5) slow nucleation and precipitation rates that require times exceeding residence times of the water in the system of interest (Langmuir 1997). However, results acquired from this study can not evaluate the effect(s) of these factors on oversaturation conditions.

4.5.4 Non-Solubility Controlling Mechanism

No controlling solids were identified for selenium [both Se(IV) and Se(VI)] and arsenic [As(V)] for all fly ashes and soil-fly ash mixtures. The leachates were considerably undersaturated with respect to all selenite (-80.0 > SI < -1.1) and selenate solids (-72.0 > SI < -3.0) and most of the arsenate solids (-40.0 > SI < -5.5), except $Ba_3(AsO_4)_2$ (Appendix H and Appendix I). Even when "maximum potential concentrations" of As and Se were applied, equilibrium was not obtained for the solids or minerals available in MINTEQA2 database.

Cornelis et al. (2008a) report that Se can precipitate as calcium metalate compounds (e.g. $CaSeO_3.2H_2O$ for SeO_3^{2-} and $CaSeO_4.2H_2O$ for SeO_4^{2-}). However, the Se activities (both SeO_3^{2-} and SeO_4^{2-}) in all leachates were 4-20 orders of magnitude undersaturated to Ca-selenite and Ca-selenate compounds (Figure 4.13). The undersaturation is probably because Ca-selenite and Ca-selenate are highly soluble (Cornelis et al. 2008a). Smith and Martell (1976) also indicate that selenite and selenate minerals are too soluble to control leaching of Se. Significant undersaturation of SeO_3^{2-} and SeO_4^{2-} was also found with respect to the solubility of trivalent metal-selenite/selenate, such as $Fe_2(SeO_3)_3.2H_2O$ and $Fe_2(SeO_4)_3$ (Figure 4.13), and other divalent metals-selenite/selenate, such as Ba-, Mg-, and Sr-selenite/selenate (Appendix J).

These findings suggest that leaching of Se [both Se(IV) and Se(VI)] from fly ashes and soil-fly ash mixtures is not solubility-controlled. Previous studies have also reported the absence of solubility-controlling solids for Se in alkaline waste leachates (Fruchter et al. 1990, Murarka et al. 1992, Garavaglia and Caramuscio 1994). Cornelis et al. (2008a) indicate that adsorption and solid-solution formation with common minerals in alkaline waste reduces concentrations of oxyanions below saturation levels with

respect to metalate solubility. Johnston and Eagleson (1989) suggest that coprecipitation of selenate with sulfate minerals, such as gypsum and barite, can be a
controlling mechanism for Se solubility. However, based on data in this study, no
conclusion can be established regarding adsorption, solid-solution formation, or coprecipitation as a mechanism controlling Se leaching.

Arsenate [AsO₄³⁻] can react with metals in solution (e.g. Al, Ca, Fe, and Mn) to form relatively insoluble metal arsenates (Yan-Chu 1994) in the same manner as Se. Arsenate is also a phosphate analogue and isomorphous replacement of phosphorus by arsenic in minerals, such as apatite [Ca₅(PO)₄)₃(OH,F)], is well known (Wagemann 1978). However, all leachates in this study were significantly undersaturated with respect to all arsenate minerals/solids included in the MINTEQA2 database (-40.0 > SI < -5.5), except Ba₃(AsO₄)₂ (Appendix H and Appendix I), indicating an absence of solubility controlling solids for As.

Bothe and Brown (1999) report that arsenate apatites, such as $Ca_5(AsO_4)_3(OH)$ and $Ca_4(OH)_2(AsO_4)_2.4H_2O$ [or $Ca_4(AsO_4)(OH).2H_2O$], are less soluble and only form when Ca activities are high. Hydrated Ca arsenates, such as $Ca_3(AsO_4)_2.xH_2O$ and $CaNaAsO_4.7.5H_2O$, have been reported by Cornelis et al. (2008a) as the most probable controlling solids for leaching of arsenate when Ca is abundant. However, all leachates were very undersaturated with respect to arsenate apatites (-40.0 > SI < -6.1) (Appendix H), suggesting that leaching of As from the fly ashes and soil-fly ash mixtures is not controlled by arsenate apatites.

Undersaturation of the leachates with respect to johnbaumite [Ca₅(AsO₄)₃OH], one of the arsenate apatites included in MINTEQA2 database, is illustrated in Figure 4.14. Under alkaline conditions, the calcium potential (pH-½pCa²⁺) appears to be controlled by calcite rather than by johnbaumite. This is most likely because johnbaumite

is unstable relative to calcite in the presence of $CO_{2(g)}$, especially at pH > 8 (Nishimura et al. 1985).

Leachates were also undersaturated with respect to other arsenate minerals and solids. This is probably because arsenate salts of Al, Ca, Fe, and Mn generally are too soluble to control As(V) in leachates and in natural waters (Sadiq 1997, Hering and Kneebone 2002). Furthermore, the majority of arsenic containing minerals are slow to nucleate, and formation of some minerals requires very specific circumstances (Holm et al. 1979). For instance, johnbaumite [Ca₅(AsO₄)₃OH] forms only when the calcium source is very pure, the pH is 9.5-10, and magnesium is absent (Bothe and Brown 1999), which are not the conditions encountered in this study. One or a combination of these factors could preclude formation of arsenate minerals containing major elements in this study.

Arsenate can also form sparingly soluble precipitates with trace metals, such as Ba, Cd, Cu, Mn, and Zn. Among these, barium arsenate $[Ba_3(AsO_4)_{2(s)}]$ is the least soluble As(V) solid $[Ks = 7.7x10^{-51}]$, Frankenthal (1963) and forms in natural environments (Wagemann 1978). Consequently, $Ba_3(AsO_4)_2(s)$ can be a potential controlling solid for As. In this study, $Ba_3(AsO_4)_{2(s)}$ was found as the only As-bearing solid where oversaturation was observed (Figure 4.15). Carbonate mineral (witherite $[BaCO_3]$) control the leaching of Ba under alkaline conditions, which is similarly to the case of johnbaumite. The reactions and activity ratio functions used to draw the solubility lines for SI = 0 and for $-1 \ge SI \le 1$ in Figure 4.14 and 4.15 are summarized in Table 4.8.

As shown in Figure 4.15, arsenate is likely to precipitate as less soluble Baarsenate solid than more soluble AI-, Mg-, and Ca-arsenate solid/mineral. Within the experimental time frame, the leachates may not have been in equilibrium (oversaturated) with $Ba_3(AsO_4)_{2(s)}$. The system probably would have proceeded towards equilibrium through dissolution of $Ba_3(AsO_4)_{2(s)}$ had longer term tests been conducted. In this case, trace element (i.e. Ba²⁺) appears to be more significant than with major elements (i.e. Al, Mg, and Ca) in controlling the leaching of As fly ashes and soil-fly ash mixtures.

Other studies have reported mechanisms controlling As differently. Crecelius et al. (1986) and Frankenberger (2002) report that dissolved As concentrations in natural waters can be controlled either by the solubility of minerals containing As or by sorption or arsenic onto mineral phases. However, the absence of solubility controlling solids for leachate from fly ash has been acknowledged by Fruchter et al. (1990), Murarka et al. (1992), and Garavaglia and Caramuscio (1994). Others report that leaching of As(V) from fly ashes is associated with dissolution-precipitation of As₂O₅ from fly ash and sorption-desorption of dissolved arsenate onto Fe₂O₃ and Al₂O₃ on fly ash particles, and onto dissolved Fe- and Al-hydroxides in aqueous solutions (Xu et al. 2001). Therefore, leaching of As in this study may involve in dissolution-precipitation of arsenate solids/minerals, kinetics of dissolution-precipitation, or sorption on mineral phases.

4.6 Consistency in Leaching Mechanisms for Fly Ashes and Soil-Fly Ash Mixtures

The consistency in leaching mechanism is observed in most of the major and trace element studied regardless of whether leaching was from a fly ash alone or a soil-fly ash mixture. Similar controlling mechanisms (dissolution-precipitation or sorption), similar controlling factors (such as pH, redox conditions, ionic strength, and ionic composition of solute), and chemistry of a particular element are believed to be important factors leading to the consistency.

van der Sloot (1996) and van der Sloot et al. (1996, 2007) report the consistency in leaching behavior of elements from various types of waste (such as coal fly ash, MSWI fly ash, MSWI bottom ash, sewage sludge), stabilized wastes (such as cement-stabilized MSWI fly ash, stabilized waste construction materials), and soils. The studies

concluded that similar controlling mechanisms (e.g. solubility control or sorption control) and controlling factors (e.g. pH, redox conditions) are responsible for the consistency in leaching behaviors observed.

Even though dissolution-precipitation reactions were unable to explain the undersaturation observed at pH 5-7 in many elements, the calculated activities in all leachates are consistent and should be associated with similar controlling mechanisms, such as sorption process or kinetic or limited availability in the solid phases. As and Se were not solubility-controlled. However, the calculated activities as a function of pH in all leachates were very comparable and consistent. Similar controlling mechanisms, such as sorption, solid-solution or co-precipitation is also anticipated for As and Se.

4.7 Conclusions

Mechanisms controlling the leaching of major and trace elements from soil stabilized with fly ash were investigated using the equilibrium geochemical code MINTEQA2 and data from pH-dependent leaching tests conducted on three fly ashes (Dewey, Presque Isle, and Columbia) and mixtures of the fly ashes with five soils (Lawson, Kamm, Red Wing, MnRoad, and sand).

Speciation analysis conducted with MINTEQA2 indicated that As, Fe, and Cu exist in an oxidized state [As(V), Fe(III), and Cu(II)], whereas Cr and Se are in a reduced state [Cr(III) and Se(IV)]. However, redox potential (E_h) measured from platinum (Pt) electrode may underestimate the true redox conditions in the system. Oxidation states calculated by geochemical modeling using only measured E_h from Pt electrode should be cautiously interpreted.

Dissolution-precipitation reactions identified as the mechanisms controlling aqueous concentrations of many of the major and trace elements (Al, Ba, Ca, Cd, Cr, Cu, Fe, Mg, Sr, and Zn) leached from the fly ash and the soil-fly ash mixtures with oxide,

hydroxide, sulfate, and carbonate solids. These minerals/solids are either originally present in fly ash or form in the leachate. Oxide and hydroxide minerals apparently control leaching of AI, Fe, Cr and Zn whereas carbonate minerals predominantly control leaching of Mg and Cd. Leaching of Cu is controlled by oxide and/or carbonate minerals. Both carbonate and sulfate minerals are controlling solids for Ca, Ba, and Sr depending on pH of the leachate. Leaching of As and Se are not solubility-controlled and geochemical reactions controlling the concentration of the elements could not be identified.

The aqueous concentration as a function of pH for each element show a similar tendency and consistency in controlling mechanism regardless of whether leaching was from a fly ash alone or a soil-fly ash mixture, which is believed to be determined by similar factors, such as controlling mechanism, chemistry of a particular element, and environmental conditions (e.g. pH, redox conditions, ionic strength, and ionic composition of solute).

The presence of some species can underestimate the predicted activity of free ion in the solution. In this study, the presence of $Cd(CO_3)_2^{2^-}_{(aq)}$ and $Cu(CO_3)_2^{2^-}_{(aq)}$ significantly underestimate the activity of $Cd^{2+}_{(aq)}$ and $Cu^{2+}_{(aq)}$. The presence or absence of these species should be validated. Undersaturation observed in many elements (i.e., Cu, Cd, Zn, and Mg) at pH 5-7 is likely to be associated with sorption process, slow dissolution kinetic, or availability in the solid phases. Incorporation the geochemical model with sorption process or reaction kinetic or solid-solution formation should improve the prediction of elements showing undersaturation, and probably would be able to identify the mechanisms controlling As and Se.

Table 4.1. Coal source, fly ash collection method, storage type, and boiler type of the power plants producing Dewey, Presque Isle, and Columbia fly ashes.

Information	Dewey ⁽¹⁾	Presque Isle ⁽¹⁾	Columbia ⁽²⁾
Company	ny Alliant Energy WE Energ		Columbia Power Station (Unit 2)
Location	Cassville, WI Marquette, MI		Portage, WI
	Sub-Bituminous	Bituminous	Sub-Bituminous
Type of Coal and Source	80% Montana Coal with Colorado or Petroleum Coke	100% Colorado Bituminous	Wyoming Power River Basin coal with Colorado or Petroleum Coke
Collection Method	Electrostatic	Fabric Filter	Electrostatic
Storage Type	Dry Silo	Dry Silo	Dry Silo
Type of Boiler	Cyclone	Front Wall/Tangential	Pulverized
Combustion Temperature (°F)	2000 ⁽³⁾	3000-3200 ⁽⁴⁾	2450 ⁽³⁾

Source: (1)Sauer (2006); and (2)Acosta (2003), (3)Alliant Energy, and (4)WE Energy.

Table 4.2. Properties of Dewey, Presque Isle, and Columbia fly ashes along with chemical and physical criteria for Class C and Class F fly ashes stated in ASTM C 618.

Chemical	ASTM Requirements		Dowov	Draggue Iole	Columbia	
Requirements	Class F	Class C	Dewey	Presque Isle	Columbia	
SiO ₂ + Al ₂ O ₃ + Fe ₂ O ₃ (%)	≥ 70	≥ 50	19.04 ⁽¹⁾	59.65 ⁽¹⁾	58.88 ⁽¹⁾	
SO ₃ (%)	≤ 5	≤ 5	-	-	3.7 ⁽³⁾	
Moisture Content (%)	≤ 3	≤ 3	0.44	0.18	0.06	
Loss on Ignition (%)	≤ 6	≤ 6	49.1 ⁽¹⁾	32.4 ⁽¹⁾	0.98 ⁽¹⁾	
Dhysical Beguirements	ASTM Requirements		Dewey ⁽²⁾	Presque	Columbia ⁽⁴⁾	
Physical Requirements	Class F	Class C	Dewey	Isle ⁽²⁾	Columbia	
Fineness (%)	≤ 34	≤ 34	12.7	39.2	14.4	
Strength Activity @ 7 d (%)	≥ 75	≥ 75	82.7	48.5	95.8	

Source: (1)X-Ray Fluorescence Spectrometry; (2)Sauer (2006); (3)Bin-Shafique et al. (2002); and (4)Acosta et al. (2003).

Table 4.3. Chemical compositions of Dewey, Presque Isle, and Columbia fly ashes along with the composition of typical Class C and Class F fly ashes.

Chemical	Percent of Composition								
Species	Typical Class F ⁽¹⁾	Typical Class C ⁽¹⁾	Dewey ⁽²⁾	Presque Isle ⁽²⁾	Columbia ⁽²⁾				
CaO	9	24	9.43	2.99	26.86				
SiO ₂	55	40	9.43	36.07	33.77				
Al ₂ O ₃	26	17	7.43	19.94	19.34				
Fe ₂ O ₃	7	6	2.18	3.64	5.77				
MgO	2	5	2.16	1.06	5.64				
Na ₂ O	-	-	5.44	1.02	2.05				
K ₂ O	-	-	0.36	0.73	0.35				
Cr ₂ O ₃	-	-	0.02	0.01	0.01				
TiO ₂	-	-	0.56	0.59	1.55				
MnO	-	-	0.02	0.01	0.04				
P ₂ O ₅	-	-	0.156	0.56	0.814				
SrO	-	-	0.38	0.19	0.38				
BaO	-	-	0.7	0.23	0.68				

Source: (1)ACAA(2003); and (2)X-Ray Fluorescence Spectrometry (XRF).

Table 4.4. Sampling locations and properties of soils used in study.

	Sampling	USCS ⁽¹⁾ Soil Classification		Properties					
Sample	Location	Group Symbol	Group Name	Liquid Limit	Plastic Limit	Percent Fines (%)	Percent Clay (%)	Organic Matter Content (%)	CEC (cmol₀/kg)
Lawson	Hwy 11 Green County, WI	OL-OH ⁽²⁾	Organic clay ⁽²⁾	50 ⁽²⁾	19 ⁽²⁾	97 (2)	54 ⁽²⁾	6.3	45
Kamm	McFarland, Dane County, WI	CL-CH ⁽³⁾	Lean clay/fat clay	48 ⁽⁴⁾	30 ⁽⁴⁾	91 ⁽⁴⁾	38 ⁽⁴⁾	2.0	25
Red Wing	Red Wing, Goodhue County, Mn	ML ⁽⁵⁾	Silt ⁽⁵⁾	28 ⁽⁵⁾	11 ⁽⁵⁾	88 ⁽⁵⁾	6 ⁽⁵⁾	1.2	8
MnRoad	I-94 Wright County, WI	CL ⁽⁵⁾	Lean clay ⁽⁵⁾	26 ⁽⁵⁾	9 ⁽⁵⁾	60 ⁽⁵⁾	15 ⁽⁵⁾	1.5	19
Sand	Portage County, WI	SP ⁽⁶⁾	Poorly graded sand ⁽⁶⁾	Non- plastic	Non- plastic	Non- plastic	0	0.0	0

Note: ⁽¹⁾ Unified Soil Classification System; ⁽²⁾ Tastan (2005); ⁽³⁾ Department of Natural Resources, WI; ⁽⁴⁾ Park (2007); ⁽⁵⁾ Gupta et. Al. (2006); ⁽⁶⁾ Lee and Benson (2004).

Table 4.5. Solid-phase concentration (mg/kg) from total elemental analysis of soils and fly ashes.

	Solid phase concentration (mg/kg)							
Element			Soil	•	, -		Fly Ash	
	Lawson	Kamm	Red Wing	MnRoad	Sand	Dewey	Presque Isle	Columbia
Ag	0.06	0.05	<0.00048*	0.03	<0.00048*	0.50	0.19	0.55
Al	24,770	17,510	8577	11,770	25.74	28,280	19,610	75,230
As	13.51	13.06	8.49	8.55	4.16	79.63	11.91	28.11
В	55.04	44.51	31.53	35.82	9.22	509	600	610
Ва	244	168	93.38	151	<0.00003*	575	1279	3621
Be	0.88	0.69	0.31	0.46	<0.00001*	1.70	1.91	2.64
Ca	6641	5180	43,760	28,790	135	49,740	17,770	246,300
Cd	0.89	0.36	0.37	0.41	0.01	1.26	0.61	1.51
Co	<0.00016*	<0.00016*	<0.00016*	1.01	<0.00016*	4.99	<0.00016*	5.60
Cr	33.35	26.90	16.56	21.89	0.25	34.05	12.45	60.44
Cu	20.89	21.52	11.44	12.97	0.99	145	26.20	179
Fe	19,920	18,820	11,750	13,010	144	12,790	13,240	20,270
K	3,022	1869	1788	2259	9.12	4572	1074	3111
Li	16.73	11.18	7.75	11.43	<0.00029*	28.30	27.16	29.80
Mg	5394	5375	16,840	9992	80.52	10,010	3290	24,650
Mn	929	760	401	551	1.32	150	39.27	176
Мо	0.60	<0.00052*	<0.00052*	<0.00052*	<0.00052*	177	28.65	7.22
Na	99.17	78.62	696	424	143	25,561	1,162	8,692
Ni	24.39	23.03	13.51	18.49	0.20	1001	157	44.96
Р	1087	531	589	395	<0.00313*	649	2325	3357
Pb	51.35	14.08	8.03	7.39	<0.00085*	20.46	20.79	27.91
Sb	5.27	3.44	1.64	2.24	<0.00344*	<0.00344*	1.93	7.65
Se	<0.00118*	<0.00118*	<0.00118*	<0.00118*	<0.00118*	2.11	4.31	9.43
Sn	3.17	1.45	2.85	1.60	7.87	34.17	13.20	8.45
Sr	20.75	23.40	41.34	36.30	0.85	1385	968	1622
TI	<0.00404*	<0.00404*	<0.00404*	<0.00404*	<0.00404*	<0.00404*	<0.00404*	<0.00404*
V	55.62	51.89	32.46	50.41	<0.00024*	1514	406	198
Zn	2522	74.70	46.64	61.34	29.84	97.27	34.54	94.11

Note: *concentration below method detection limit.

Table 4.6. Mineral constituents of soils determined by X-ray diffraction (XRD).

Mineral	Chemical Formula	Weight Percent (%)				
Constituents		Lawson	Kamm	Red Wing	MnRoad	
Quartz	SiO ₂	52	48	46	44	
Plagioclase	(Na,Ca)AlSi₃O ₈	16	15	8	9	
K-Feldspar	KAISi₃O ₈	7	8	5	4	
Calcite	CaCO₃	NA	NA	2	2	
Dolomite	(Ca,Mg)CO₃	3	2	9	6	
Kaolinite	$Al_2Si_2O_5(OH)_4$	2	2	2	2	
Chlorite	$(Mg,Al)_6(Si,Al)_4O_{10}(OH)_8$	0.2	0.2	1	1	
Illite/Mica	$KAI_2(Si_3AIO_{10})(OH)_2$	6	6	2	3	
Montmorillonite	Na _{0.3} (AI,Mg) ₂ Si ₄ O ₁₀ (OH) ₂ .xH ₂ O	15*	19*	25	29	

Note: *randomly ordered mixed-layer illite/smectite with 90% smectite layer, NA = not applicable.

Table 4.7. Speciation and Controlling Solids for Elements.

Element	Speciation	Solubility-Controlling Solids
Al	AI(III)	Amorphous Al(OH) ₃ , gibbsite [crystalline Al(OH) ₃], and boehmite [γ -AlO(OH)]
As	As(V)	None
Ва	Ba(II)	Barite [BaSO ₄] and witherite [BaCO ₃]
Ca	Ca(II)	Gypsum [CaSO ₄], anhydrite [CaSO ₄ .2H ₂ O], calcite [CaCO ₃], and aragonite [CaCO ₃]
Cd	Cd(II)	Otavite [CdCO ₃]
Cu	Cu(II)	Tenorite [CuO], and malachite [Cu ₂ (CO ₃) (OH) ₂]
Cr	Cr(III)	Amorphous Cr(OH) ₃ , crystalline Cr(OH) ₃ , and Cr ₂ O ₃
Fe	Fe(III)	Ferrihydrite [Fe(OH) ₃]
Mg	Mg(II)	Dolomite [Mg,Ca(CO ₃) ₂] and magnesite [MgCO ₃]
Se	Se(IV) or Se(VI)	None
Sr	Sr(II)	Celestite [SrSO ₄] and strontianite [SrCO ₃]
Zn	Zn(II)	Zincite [ZnO] and zinc hydroxide [Zn(OH) ₂]

Table 4.8. Reactions and activity ratio functions for calcite, witherite, johnbaumite, and $Ba_3(AsO_4)_{2(s)}$ at SI=0 and $-1 \geq SI \leq 1$.

Mineral	Reaction	Activity Ratio Function	y-Intercept for SI = 0	y-Intercept for -1 ≥ SI ≤1
Calcite [CaCO ₃]	$Ca^{2+} + CO_{2(g)} + 2H_2O = CaCO_{3(s)} + 2H^+$ (K ₁ = -9.67)	$(pH-\frac{1}{2}pCa^{2+}) = b_1$	b ₁ = 6.56	$b_1^* = b_1 - 1 = 5.56$ $b_1^{**} = b_1 + 1 = 7.56$
Witherite [BaCO ₃]	$Ba^{2+} + CO_{2(g)} + 2H_2O = BaCO_{3(s)} + 2H^+$ (K ₂ = -9.58)	$(pH-\frac{1}{2}pBa^{2+}) = b_2$	b ₂ = 6.51	$b_2^* = b_2 - 1 = 5.51$ $b_2^{**} = b_2 + 1 = 7.51$
Johnbaumite [Ca ₅ (AsO ₄) ₃ OH]	$5Ca^{2+} + 3H_2AsO_4^{-} + OH^{-} = Ca_5(AsO_4)_3OH + 6H^{+}$ (K ₃ = -15.26)	$(pH-\frac{1}{2}pCa^{2+}) = a_3(pH+pH_2AsO_4)+b_3$	b ₃ = 2.93	$b_3^* = b_3 - 1 = 1.93$ $b_3^{**} = b_3 + 1 = 3.93$
Ba ₃ (AsO ₄) ₂	$3Ba^{2+} + 2H_2AsO_4^- = Ba_3(AsO_4)_2 + 4H^+$ (K ₄ = 13.39)	$(pH-\frac{1}{2}pBa^{2+}) = a_4(pH+pH_2AsO_4^-)+b_4$	b ₄ = -2.23	$b_4^* = b_4 - 1 = -3.23$ $b_4^{**} = b_4 + 1 = -1.23$

Note: _____ stability line for SI = 0 and - - - - - stability line for $-1 \ge SI \le 1$ in Figure 4.14 and 4.15.

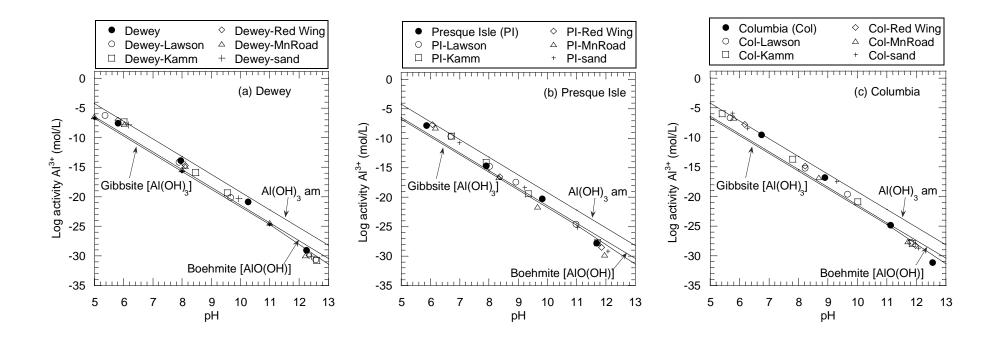


Figure 4.1. Log activity of Al³⁺ vs. pH in leachates from fly ashes and soil-fly ash mixtures: (a) Dewey fly ash, (b) Presque Isle fly ash, and (c) Columbia fly ash.

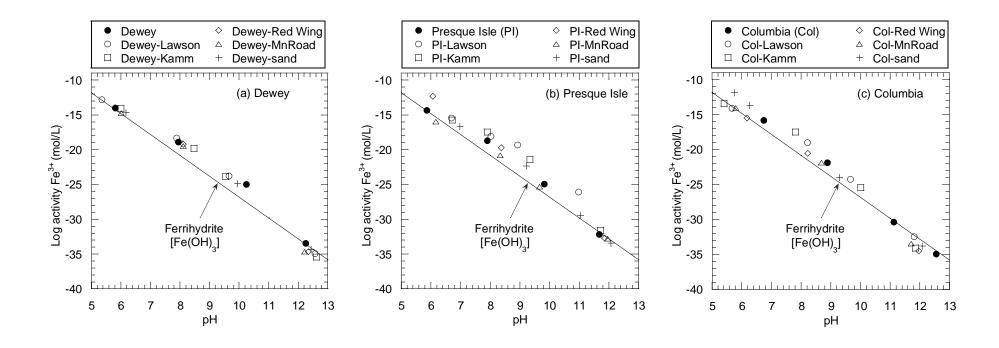


Figure 4.2. Log activity of Fe³⁺ vs. pH in leachates from fly ashes and soil-fly ash mixtures: (a) Dewey fly ash, (b) Presque Isle fly ash, and (c) Columbia fly ash.

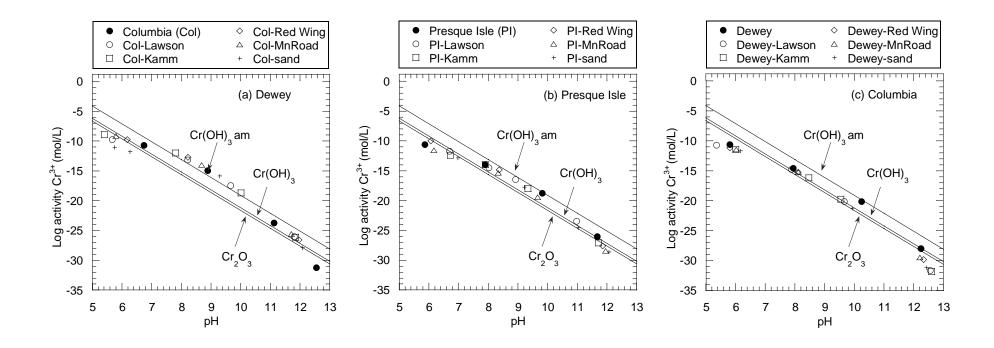


Figure 4.3. Log activity of Cr³⁺ vs. pH in leachates from fly ashes and soil-fly ash mixtures: (a) Dewey fly ash, (b) Presque Isle fly ash, and (c) Columbia fly ash.

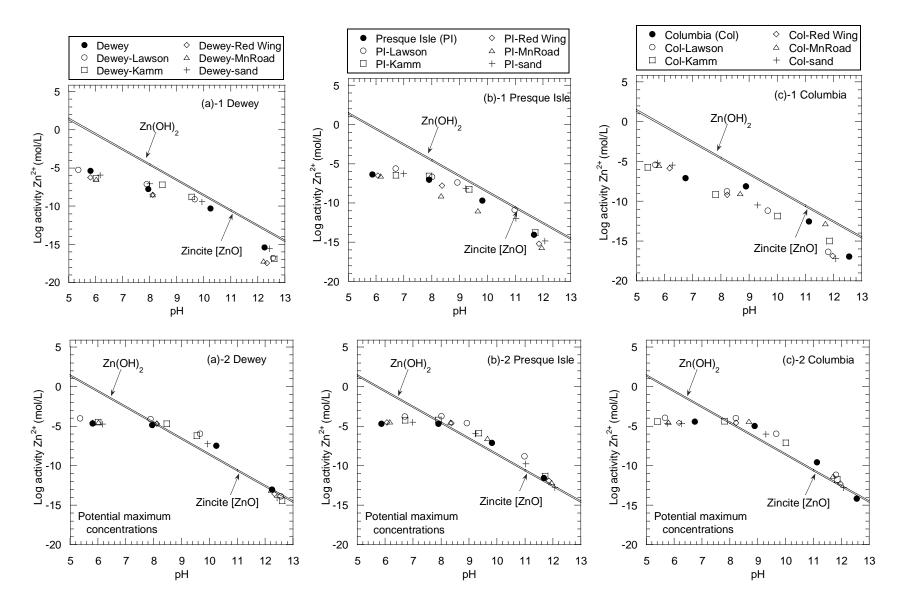


Figure 4.4. Log activity of Zn²⁺ vs. pH in leachates from fly ashes and soil-fly ash mixtures based on measured concentration: (a)-1 Dewey fly ash, (b)-1 Presque Isle fly ash, and (c)-1 Columbia fly ash and based on "potential maximum concentration": (a)-2 Dewey fly ash, (b)-2 Presque Isle fly ash, and (c)-2 Columbia fly ash

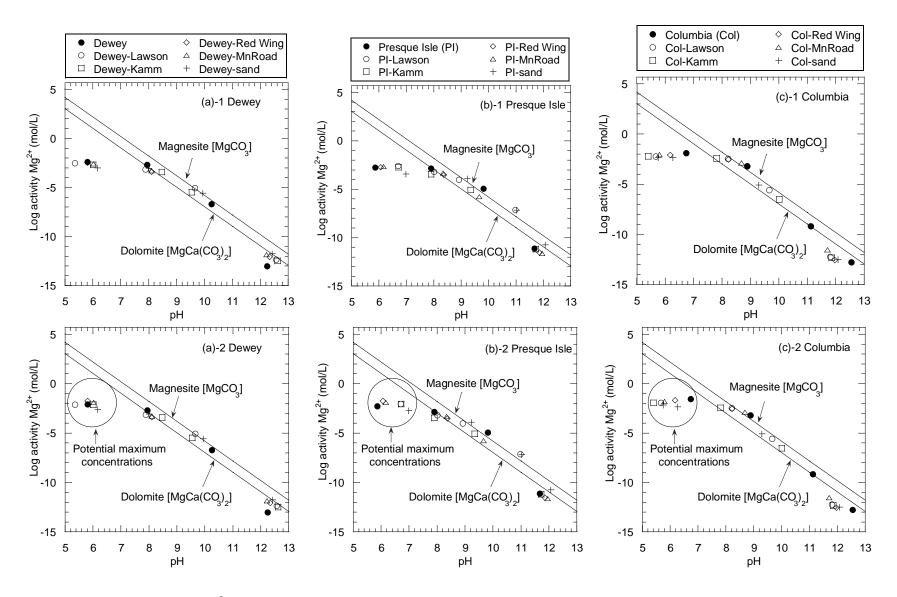


Figure 4.5. Log activity of Mg²⁺ vs. pH in leachates from fly ashes and soil-fly ash mixtures based on measured concentration: (a)-1 Dewey fly ash, (b)-1 Presque Isle fly ash, and (c)-1 Columbia fly ash and based on "potential maximum concentration": (a)-2 Dewey fly ash, (b)-2 Presque Isle fly ash, and (c)-2 Columbia fly ash

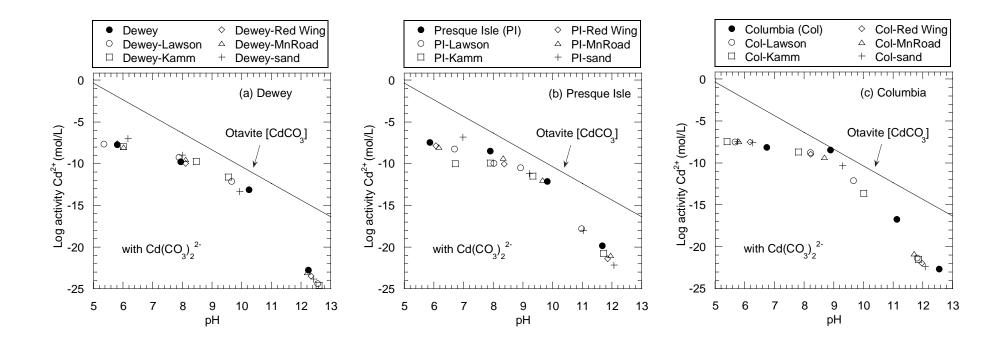


Figure 4.6. Log activity of Cd²⁺ vs. pH in leachates from fly ashes and soil-fly ash mixtures in the presence of Cd(CO₃)₂²⁻_(aq): (a) Dewey fly ash, (b) Presque Isle fly ash, and (c) Columbia fly ash and Columbia-soil mixtures.

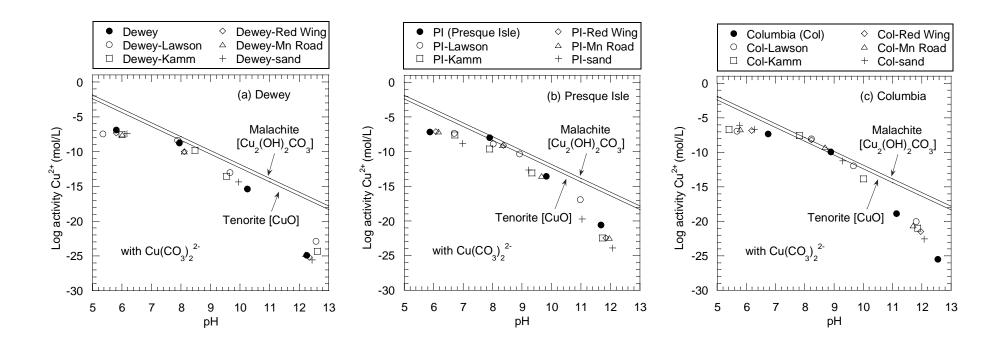


Figure 4.7. Log activity of Cu²⁺ vs. pH in leachates from fly ashes and soil-fly ash mixtures in the presence of Cu(CO₃)₂²⁻(aq): (a) Dewey fly ash, (b) Presque Isle fly ash, and (c) Columbia fly ash and Columbia-soil mixtures.

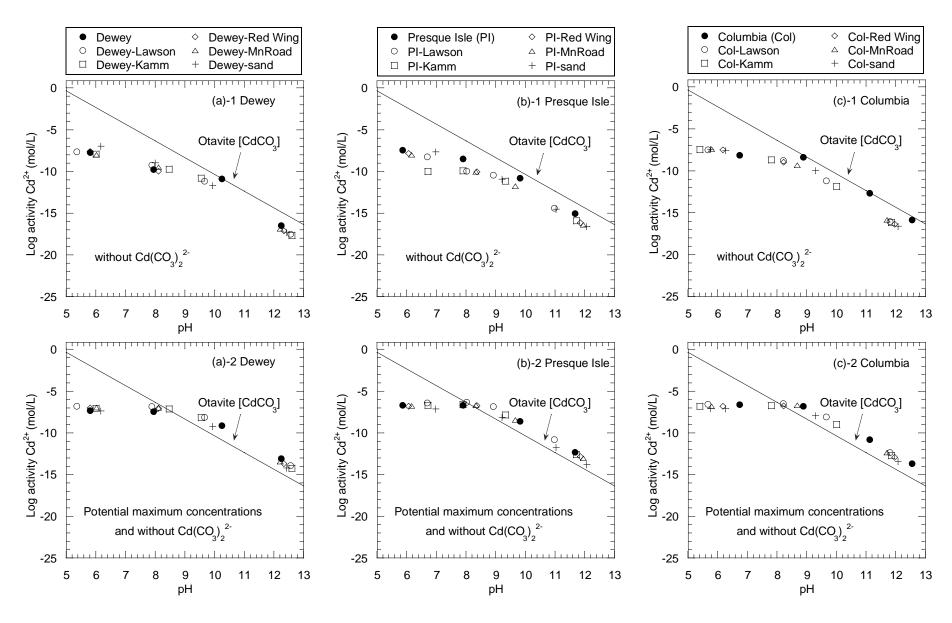


Figure 4.8. Log activity of Cd²⁺ vs. pH in leachates from fly ashes and soil-fly ash mixtures the absence of Cd(CO₃)₂²⁻_(aq) based on measured concentration: (a) Dewey fly, (b) Presque Isle fly ash, and (c) Columbia fly ash and based on "potential maximum concentration": (a)-2 Dewey fly ash, (b)-2 Presque Isle fly ash, and (c)-2 Columbia fly ash.

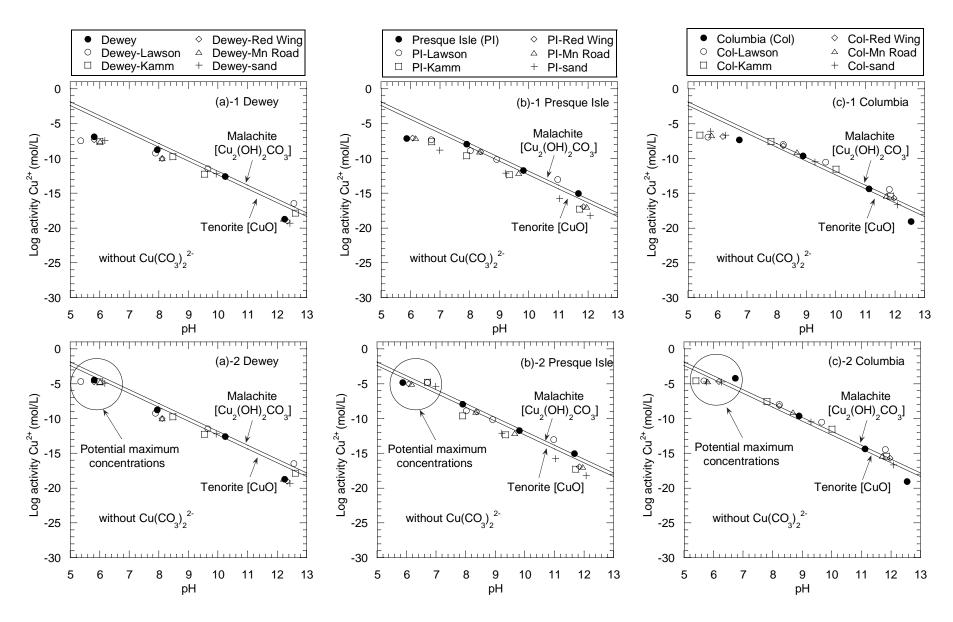


Figure 4.9. Log activity of Cu²⁺ vs. pH in leachates from fly ashes and soil-fly ash mixtures the absence of Cu(CO₃)₂²⁻_(aq) based on measured concentration: (a) Dewey fly, (b) Presque Isle fly ash, and (c) Columbia fly ash and based on "potential maximum concentration": (a)-2 Dewey fly ash, (b)-2 Presque Isle fly ash, and (c)-2 Columbia fly ash.

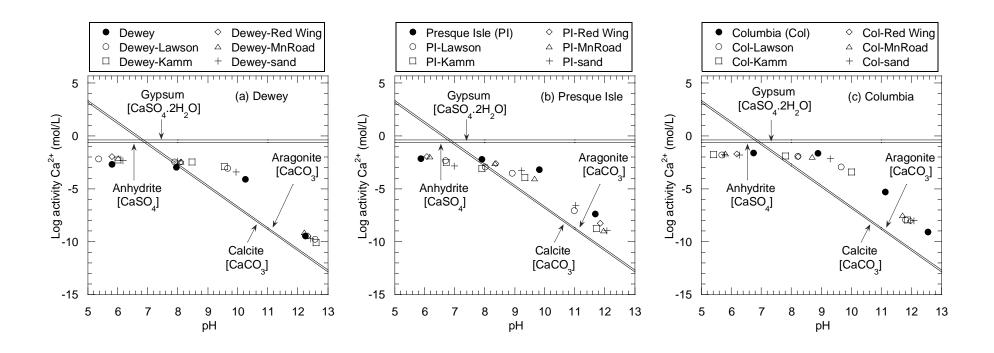


Figure 4.10. Log activity of Ca²⁺ vs. pH in leachates from fly ashes and soil-fly ash mixtures: (a) Dewey fly ash, (b) Presque Isle fly ash, and (c) Columbia fly ash.

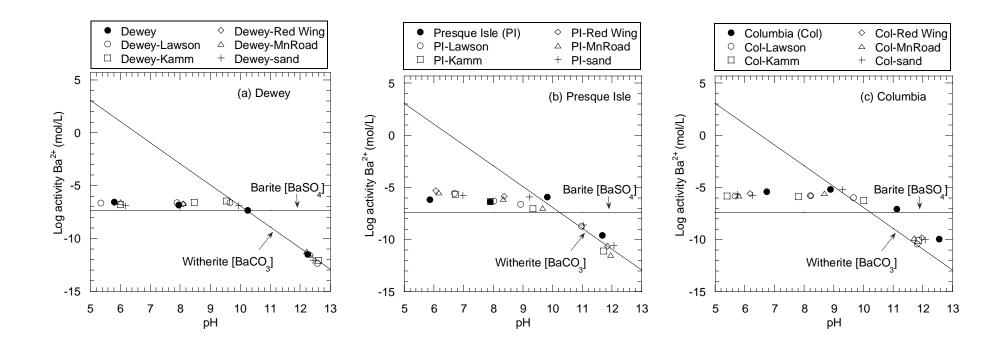


Figure 4.11. Log activity of Ba²⁺ vs. pH in leachates from fly ashes and soil-fly ash mixtures: (a) Dewey fly ash, (b) Presque Isle fly ash, and (c) Columbia fly ash.

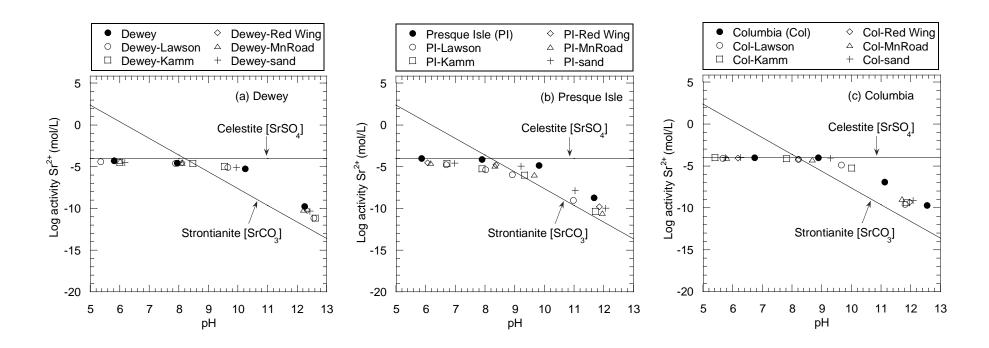


Figure 4.12. Log activity of Sr²⁺ vs. pH in leachates from fly ashes and soil-fly ash mixtures: (a) Dewey fly ash, (b) Presque Isle fly ash, and (c) Columbia fly ash.

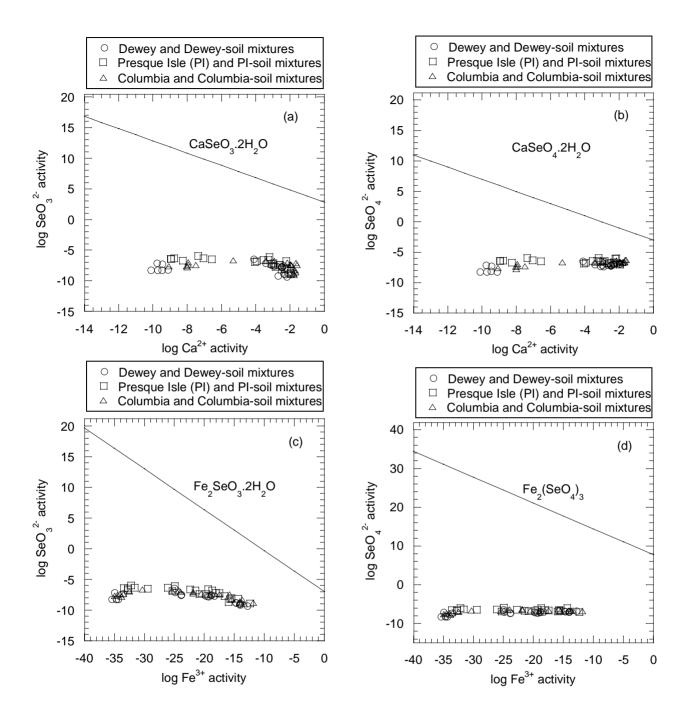


Figure 4.13. Log activity plot of: (a) selenite (SeO_3^{2-}) vs. Ca^{2+} in relation to the solubility of $CaSeO_3.2H_2O$ and (b) selenate (SeO_4^{2-}) vs. Ca^{2+} in relation to the solubility of $CaSeO_4.2H_2O$, (c) selenite (SeO_3^{2-}) vs. Fe^{3+} in relation to the solubility of $Fe_2SeO_3.2H_2O$, and (d) selenate (SeO_4^{2-}) vs. Fe^{3+} in relation to the solubility of $Fe_2(SeO_4)_3$ for Dewey, Presque Isle, and Columbia fly ashes and soil-fly ash mixtures.

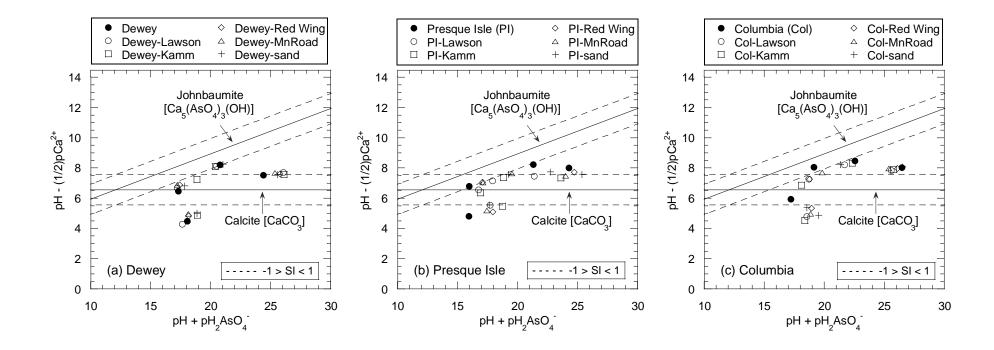


Figure 4.14. Activity ratio diagram of pH+pH₂AsO₄ vs. pH-(1/2) pCa²⁺ for the leachates from (a) Dewey fly ash and Dewey-soil mixtures, (b) Presque Isle (PI) fly ash and PI-soil mixtures, and (c) Columbia fly ash and Columbia-soil mixtures. (Note ——Stability line for SI = 0 and - - - - Stability line for -1 ≥ SI ≤1).

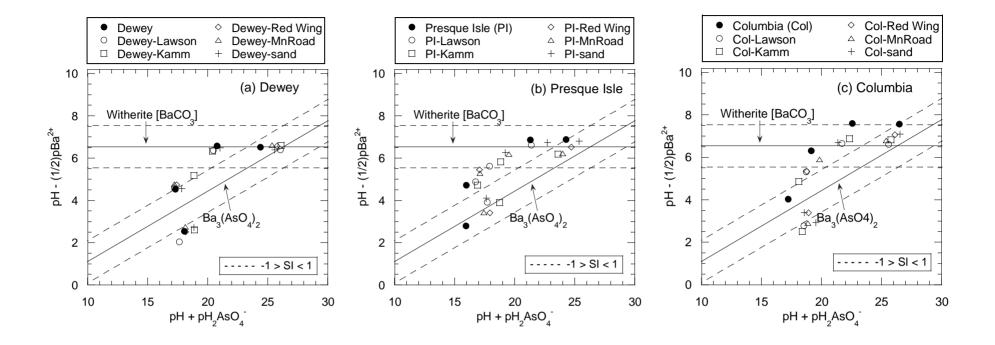


Figure 4.15. Activity ratio diagram of pH+pH₂AsO₄⁻ vs. pH-(1/2) pBa²⁺ for the leachates from (a) Dewey fly ash and Dewey-soil mixtures, (b) Presque Isle (PI) fly ash and PI-soil mixtures, and (c) Columbia fly ash and Columbia-soil mixtures. (Note ——Stability line for SI = 0 and - - - - - Stability line for -1 \geq SI \leq 1).

SECTION 5

SUMMARY AND CONCLUSIONS

The pH-dependent leaching tests were used to investigate the leaching behaviors and leaching controlling mechanisms of soil-fly ash mixtures. The study focused on major and trace elements, including AI, As, Ba, Ca, Cd, Cu, Cr, Fe, Mg, Se, Sr, and Zn. The leaching tests were conducted on a range of soils and fly ashes used for soil stabilization in roadway construction projects in Wisconsin and Minnesota. The soils included organic clay, clay, silt, and sand, whereas the fly ashes included Class C and off-specification high-carbon fly ashes. In order to determine mechanisms controlling leaching, MINTEQA2 for Windows was used to determine the predominant chemical species (oxidation state) of redox-sensitive elements in leachates and the state of saturation of the leachate with respect to mineral phases. Experimental data from pH-dependent leaching tests, including concentrations of cations and anions, leachate pH, and leachate Eh, were used as input.

The followings are main conclusions and recommendations from this study.

- Leaching of most of the elements studied (except As, Se and Ba) follows three well-characterized leaching patterns reported by other studies: cationic pattern, oxyanion pattern, and amphoteric pattern.
- 2) Dissolution-precipitation reactions are important controlling mechanisms for Ca, Cd, Cu, Cr, Fe, Mg, Sr, and Zn. The leaching of Ba might be associated with dissolution-precipitation and solid-solution formation, whereas solidsolution and sorption probably control the leaching of As and Se.

- 3) The similarity and consistency in leaching behavior and leaching mechanism as a function of pH for a given element (except As and Se) were observed in the leaching from soil, fly ash, and soil-fly ash mixtures. This offers the opportunity to transfer knowledge of soil and fly ash that has been extensively characterized and studied to soils stabilized with fly ash.
- 4) Different fly ash types show different abilities in immobilizing trace elements to some extent. Immobilization in cementitious compounds produced from self-cementing Class C Columbia fly ash is pronounced for As and Se. Chemical inclusion of As in binder hydration products (e.g. calcium silicate hydrates) is likely to be mechanism for As immobilization in stabilized soils, whereas solid solution formation with ettringite is more important for Se (and probably As) at pH > 11.5. High carbon fly ashes (Dewey and Presque Isle fly ashes) have adsorption ability for Cd, Cr, Sr, and Se. The abilities of fly ash to retain trace elements should promote the beneficial use of fly ash in soil stabilization, especially off-specification fly ash.
- 5) Both soil and fly ash enriched with trace elements can be a potential source for releasing trace elements into leachate from soil-fly ash mixture. Leaching of dissolved organic carbon (DOC) from organic soil (Lawson clay) enhanced leaching of some trace elements having high affinity with DOC (Cu in this case). These factors should be taken into consideration when selecting soil and fly ash used in stabilization, especially organic soil and soil or fly ash abundant in trace elements of concern.
- 6) Geochemical modeling is a useful tool to identify the mechanisms controlling leaching from fly ash and soil stabilized with fly ash. However, the presence of some species in the database can significantly affect the results. Aqueous metal-dicarbonate $(Cd(CO_3)_2^{2^-}_{(aq)})$ and $Cu(CO_3)_2^{2^-}_{(aq)}$ in this case play an

important role in determining the degree of saturation with respect to the mineral or solid of interest. The presence of suspicious species should be validated.

7) Incorporation the geochemical model with sorption process or reaction kinetic or solid-solution formation should improve the prediction of many elements showing undersaturation, and probably would be able to identify the mechanisms controlling As and Se.

SECTION 6

REFERENCES

- ACAA. (2003). "Fly Ash Facts for Highway Engineers." FHWA-IF-03-019, US

 Department of Transportation, Federal Highway Administration, Washington, DC.
- ACAA. (2008a). "2008 Coal Combustion Product (CCP) Production and Use Survey." American Coal Ash Association, Aurora, CO.
- ACAA. (2008b). "Coal Combustion Products Beneficial Use and Production (1966-2007)." American Coal Ash Association, Aurora, CO.
- Acosta, H. A., Edil, T. B., and Benson, C. H. (2003). "Soil stabilization and drying using fly ash." Geo Engineering Report No. 03-03, University of Wisconsin-Madison, Madison.
- Adriano, D. C., Page, A. L., Elseewi, A. A., Chang, A. C., and Straughan, I. (1980). "Utilization and disposal of fly ash and other coal residues in terrestrial ecosystems: A review." *Journal of Environmental Quality*, 9(3), 333.
- Ainsworth, C. C., and Rai, D. (1987). "Chemical characterization of fossil fuel wastes." EA-5321, Electric Power Research Institute, Palo Alto, CA.
- Al-Barrak, K., and Rowell, D. L. (2006). "The solubility of gypsum in calcareous soils." *Geoderma*, 136(3-4), 830.
- Allison, J. D., Brown, D. S., and Novo-Gradac, K. J. (1991). "MINTEQA2/PRODEFA2 A geochemical Assessment model for environmental systems: Version 3.0 User's manual." EPA/600/3-91/021, U.S. Environmental Protection Agency, Washington, D. C.
- Anderson, M. A., Ferguson, J. F., and Gavis, J. (1976). "Arsenate adsorption on amorphous aluminum hydroxide." *Journal of colloid and interface science*, 54(3), 391-399.
- Anderson, M. A., and Malotky, D. T. (1979). "Adsorption of protolyzable anions on hydrous oxides at the isoelectric pH." *Journal of colloid and interface science*, 72(3), 413-427.
- Apul, D. S., Gardner, K. H., Eighmy, T. T., Fallman, A.-M., and Comans, R. N. J. (2005). "Simultaneous application of dissolution/precipitation and surface complexation/surface precipitation modeling to contaminant leaching." *Environmental Science and Technology*, 39(15), 5736.
- Archer, D. G. (1998). "Thermodynamic properties of import to environmental processes and remediation. I. Previous thermodynamic property values for cadmium and some of its compounds." *Journal of Physical and Chemical Reference Data*, 27(5), 915-946.
- Ariese, F., Swart, K., Morabito, R., Brunori, C., Balzamo, S., Slobodnik, J., Korenkova, E., Janos, P., Wildnerova, M., Hlavay, J., Polyak, K., Fodor, P., and Muntau, H. (2002). "Leaching studies of inorganic and organic compounds from fly ash." *International Journal of Environmental Analytical Chemistry*, 82(11-12), 751.
- Arman, A., and Munfakh, G. A. (1970). "Stabilization of Organic Soils with Lime."

 Division of Engineering Research Bulletin No. 103, Department of Civil

 Engineering and Division of Engineering Research, Louisiana State University,
 Baton Rouge, Louisiana.

- Ashworth, D. J., and Alloway, B. J. (2004). "Soil mobility of sewage sludge-derived dissolved organic matter, copper, nickel and zinc." *Environmental Pollution*, 127(1), 137.
- Astrup, T., Dijkstra, J. J., Comans, R. N. J., Van der Sloot, H. A., and Christensen, T. H. (2006). "Geochemical modeling of leaching from MSWI air-pollution-control residues." *Environmental Science & Technology*, 40(11), 3551-3557.
- Baltrus, J. P., Wells, A. W., Fauth, D. J., Diehl, J. R., and White, C. M. (2001). "Characterization of carbon concentrates from coal-combustion fly ash." *Energy and Fuels*, 15(2), 455-462.
- Baur, I., and Johnson, C. A. (2003). "Sorption of selenite and selenate to cement minerals." *Environmental Science & Technology*, 37(15), 3442-3447.
- Bayat, B. (2002). "Combined removal of zinc (II) and cadmium (II) from aqueous solutions by adsorption onto high-calcium Turkish fly ash." *Water Air And Soil Pollution*, 136(1-4), 69-92.
- Bilinski, H., Huston, R., and Stumm, W. (1976). "Determination of stability-constants of some hydroxo and carbonato complexes of Pb(II), Cu(II), Cd(II) And Zn(II) in dilute-solutions by anodic-stripping voltammetry and differential pulse polarography." *Analytica Chimica Acta*, 84(1), 157-164.
- Bin-Shafique, M. S., Benson, C. H., and Edil, T. B. (2002). "Leaching of heavy metals from fly ash stabilized soils used in highway pavements." Geo Engineering Report No. 02-14, Geo Engineering Program, University of Wisconsin-Madison, Madison, WI.
- Bohn, H. L., McNeal, B. L., and O'Connor, G. A. (2001). Soil Chemistry, John Wiley & Sons, Inc., New York.
- Bothe, J. V., and Brown, P. W. (1999). "The stabilities of calcium arsenates at 231C." Journal of Hazardous Materials, 69(2), 197.
- Boyd, S. A., and Sommers, L. E. (1990). "Humic and fulvic acid fractions from sewage sludges and sludge amended soils." Humic substances in soils and crop sciences., C. E. Clapp, R. L. Malcolm, and P. R. Bloom, eds., American Society of Agronomy, Madison, WI, USA, 203-220.
- Brunori, C., Balzamo, S., and Morabito, R. (1999). "Comparison between different leaching/extraction tests for the evaluation of metal release from fly ash." *International Journal of Environmental Analytical Chemistry*, 75(1), 19.
- Camacho, L. M., and Munson-McGee, S. H. (2006). "Anomalous transient leaching behavior of metals solidified/stabilized by pozzolanic fly ash." *Journal Of Hazardous Materials*, 137(1), 144-151.
- Cherry, J. A., Shaikh, A. U., Tallman, D. E., and Nicholson, R. V. (1979). "Arsenic species As an indicator of redox conditions in groundwater." *Journal Of Hydrology*, 43(1-4), 373-392.
- Clesceri, L. S., Greenberg, A. E., and Eaton, A. D. (1999). Standard Methods for the Examination of Water and Wastewater, American Public Health Association, Washington, D. C.
- Cornelis, G., Johnson, C. A., Van Gerven, T., and Vandecasteele, C. (2008a). "Leaching mechanisms of oxyanionic metalloid and metal species in alkaline solid wastes: A review." *Applied Geochemistry*, 23(5), 955-976.
- Cornelis, G., Poppe, S., Van Gerven, T., Van den Broeck, E., Ceulemans, M., and Vandecasteele, C. (2008b). "Geochemical modelling of arsenic and selenium leaching in alkaline water treatment sludge from the production of non-ferrous metals." *Journal of Hazardous Materials*, 159(2-3), 271-279.
- Crecelius, E. A., Bloom, N. S., Cowan, C. E., and Jenne, E. A. (1986). "Speciation of selenium and arsenic in natural waters and sediments. Volume 2: Arsenic

- speciation." EPRI EA-4641, Final Report. Research Project 2020-2, Electric Power Res. Inst., Palo Alto.
- Creek, D. N., and Shackelford, C. D. (1992). "Permeability and leaching characteristics of fly ash liner materials." Transportation Research Record 1345, TRB, NRC, Washington, D.C.
- Davis, J. A., Kent, D. B., Rea, B. A., Maest, A. S., and Garabedian, S. P. (1993). "Influence of redox environment and aqueous speciation on metal transport in groundwater: Preliminary results of trace injection studies." Metals in groundwater, H. E. Allen, E. M. Perdue, and D. S., eds., Lewis Pubishers, Chelsea, MI, 223-273.
- de Groot, G. J., van der Sloot, H. A., and Dijkstra, J. J. (1989). *Environmental aspects of stabilization and solidification of hazardous and radioactive wastes*, ASTM, Philadelphia, PA.
- Dermatas, D., and Meng, X. (2003). "Utilization of fly ash for stabilization/solidification of heavy metal contaminated soils." *Engineering Geology*, 70(3-4), 377-394.
- Dijkstra, J. J., Meeussen, J. C. L., and Comans, R. N. J. (2004). "Leaching of heavy metals from contaminated soils: An experimental and modeling study." *Environmental Science and Technology*, 38(16), 4390.
- Dijkstra, J. J., Van der Sloot, H. A., and Comans, R. N. J. (2002). "Process identification and model development of contaminant transport in MSWI bottom ash." *Waste Management*, 22(5), 531.
- Dijkstra, J. J., Van Der Sloot, H. A., and Comans, R. N. J. (2006). "The leaching of major and trace elements from MSWI bottom ash as a function of pH and time." *Applied Geochemistry*, 21(2), 335.
- Drakonaki, S., Diamadopoulos, E., Vamvouka, D., and Lahaniatis, M. (1998). "Leaching behavior of lignite fly ash." *Journal of Environmental Science and Health, Part A: Toxic/Hazardous Substances & Environmental Engineering*, 33(2), 237.
- Dusing, D. C., Bishop, P. L., and Keener, T. C. (1992). "Effect of redox potential on leaching from stabilized/solidified waste materials." *Journal of the Air & Waste Management Association*, 42(1), 56.
- Eary, L. E., Rai, D., Mattigod, S. V., and Ainsworth, C. C. (1990). "Geochemical factors controlling the mobilization of Inorganic constituents from fossil-fuel combustion residues: II. Review of the minor elements." *Journal of Environmental Quality*, 19(2), 202-214.
- Edil, T. B., Benson, C. H., Sazzad, B.-S., Tanyu, B. F., Kim, W.-H., and Senol, A. (2002). "Field evaluation of construction alternatives for roadways over soft subgrade." 1786, Transportation Research Record.
- Edil, T. B., Sandstrom, L. K., and Berthouex, P. M. (1992). "Interaction of inorganic leachate with compacted pozzolanic fly ash." *Journal of Geotechnical Engineering*, 118(9), 1410-1430.
- Egozy, Y. (1980). "Adsorption of cadmium and cobalt on montmorillonite as a function of solution composition." *Clays Clay Miner*, 28, 311-318.
- Eighmy, T. T., Eusden, J. D., Krzanowski, J. E., Domingo, D. S., Stampfli, D., Martin, J. R., and Erickson, P. M. (1995). "Comprehensive approach toward understanding element speciation and leaching behavior in municipal solid-waste incineration electrostatic precipitator ash." *Environmental Science & Technology*, 29(3), 629-646.
- Elseewi, A. A., Page, A. L., and Grimm, S. R. (1980). "Chemical characterization of fly ash aqueous systems." *Journal of Environmental Quality*, 9(3), 424.
- EPRI. (1989). "Coal ash and the environment: Characteristics of fly ash." EPRI Technical Brief RP2485-8, EPRI.

- Fallman, A. M. (2000). "Leaching of chromium and barium from steel slag in laboratory and field tests a solubility controlled process?" *Waste Management*, 20(2-3), 149-154.
- Fan, M., Brown, R. C., Wheelock, T. D., Cooper, A. T., Nomura, M., and Zhuang, Y. (2005). "Production of a complex coagulant from fly ash." *Chemical Engineering Journal*, 106(3), 269-277.
- Fernandez-Olmo, I., Lasa, C., and Irabien, A. (2007). "Modeling of zinc solubility in stabilized/solidified electric arc furnace dust." *Journal of Hazardous Materials*, 144(3), 720-724.
- Fish, W. (1993). "Sub-surface redox chemistry: A comparison of equilibrium and reaction-based approaches." Metals in groundwater, H. E. Allen, E. M. Perdue, and D. S., eds., Lewis Pubishers, Chelsea, MI, 73-101.
- Fisher, G. L., and Natusch, D. F. S. (1979). "Size depence of physical and chemical properties of coal fly ash." Analytical methods for coal and coal products, C. J. Karr, ed., Academic Press, New York, 489-541.
- Fleming, L. N., Abinteh, H. N., and Inyang, H. I. (1996). "Leachant pH effects on the leachability of metals from fly ash." *Journal of Soil Contamination*, 5(1), 53-59.
- Frankenberger, W. T., Jr. (2002). *Environmental chemistry of arsenic*, Marcel Dekker, New York.
- Frankenthal, R. P. (1963). "Equilibrium constants." Handbook of Analytical Chemistry, L. Meites, ed., McGraw-Hill, Toronto, CA, 1-13 to 1-19.
- Fruchter, J. S., Ral, D., and Zachara, J. M. (1990). "Identification of solubility-controlling solid phases in a large fly ash field lysimeter." *Environmental Science and Technology*, 24(8), 1173.
- Fytianos, K., Tsaniklidi, B., and Voudrias, E. (1998). "Leachability of heavy metals in Greek fly ash from coal combustion." *Environment International*, 24(4), 477-486.
- Gabrisova, A., Havlica, J., and Sahu, S. (1991). "Stability of calcium sulphoaluminate hydrates in water solutions with various pH values." *Cement and Concrete Research*, 21(6), 1023.
- Garavaglia, R., and Caramuscio, P. (1994). "Coal fly-ash leaching behaviour and solubility controlling solids." Maastricht, Neth, 87.
- Garrabrants, A. C., Sanchez, F., and Kosson, D. S. (2004). "Changes in constituent equilibrium leaching and pore water characteristics of a Portland cement mortar as a result of carbonation." *Waste Management*, 24(1), 19-36.
- Georgakopoulos, A., Filippidis, A., Kassoli-Fournaraki, A., Fernandez-Turiel, J.-L., Llorens, J.-F., and Mousty, F. (2002). "Leachability of major and trace elements of fly ash from Ptolemais power station, Northern Greece." *Energy Sources*, 24(2), 103-113.
- Gimenez, J., Martinez, M., de Pablo, J., Rovira, M., and Duro, L. (2006). "Sorption of selenium(IV) and selenium(VI) onto magnetite." *Applied Surface Science*, 252(10), 3767.
- Gitari, W. M., Petrik, L. F., Etchebers, O., Key, D. L., and Okujeni, C. (2008). "Utilization of fly ash for treatment of coal mines wastewater: Solubility controls on major inorganic contaminants." *Fuel*, 87(12), 2450.
- Goldberg, S., and Glaubig, R. A. (1988). "Anion sorption on a calcareous, montmorillonitic soil-selenium." *Soil Science Society of America Journal*, 52(4), 954.
- Goldberg, S., Lesch, S. M., Suarez, D. L., and Basta, N. T. (2005). "Predicting arsenate adsorption by soils using soil chemical parameters in the constant capacitance model." *Soil Science Society Of America Journal*, 69(5), 1389-1398.

- Gorman, J. M., Sencindiver, J. C., Horvath, D. J., Singh, R. N., and Keefer, R. F. (2000). "Erodibility of fly ash used as a topsoil substitute in mineland reclamation." *Journal Of Environmental Quality*, 29(3), 805-811.
- Goswami, R. K., and Mahanta, C. (2007). "Leaching characteristics of residual lateritic soils stabilised with fly ash and lime for geotechnical applications." *Waste Management*, 27(4), 466.
- Gupta, S., Ranaivoson, A., Edil, T., Benson, C., and Sawangsuriya, A. (2006).

 "Pavement design using unsaturated soil technology." Minnesota Department of Transportation, St. Paul, MN.
- Gupta, S. K., and Chen, K. Y. (1978). "Arsenic removal by adsorption." *Journal water pollution control federation*, 50(3), 493-506.
- Hampton, M. B., and Edil, T. B. (1998). "Strength gain of organic ground with cement-type binders." Boston, MA, USA, 135.
- Hassett, D. J., Pflughoeft-Hassett, D. F., and Heebink, L. V. (2003). "Leaching of CCB'S: over 25 years of research." *Proceedings of the International Ash Utilisation Symposium*, University of Kentucky, Kentucky.
- Heebink, L. V., and Hassett, D. J. (2001). "Coal fly ash trace element mobility in soil stabilization." Proceedings of the International Ash Utilization Symposium, Center for Applied Energy Research, University of Kentucky.
- Hering, J. G., and Kneebone, P. E. (2002). "Biogeochemical controls on arsenic occurence and mobility in water supplies." Environmental chemistry of arsenic, W. T. Frankenberger, Jr., ed., Marcel Dekker, New York, 391.
- Hesbach, P., Beck, M., Eick, M., Daniels, W. L., Burgers, C., Greiner, A., Hassett, D. J., and Heebink, L. V. (2005). "Inter-laboratory comparison of leaching." *World of Coal Ash*, University of Kentucky.
- Hingston, F. J., Quirk, J. P., and Posner, A. M. (1972). "Anion adsorption by goethite and gibbsite.1. Role of proton in determining adsorption envelopes." *Journal off soil science*, 23(2), 177-&.
- Hodgson, L., Dyer, D., and Brown, D. A. (1981). "Neutralization and dissolution of high-calcium fly ash." *Journal of Environmental Quality*, 11(1), 93.
- Holm, T. R., Anderson, M. A., Iverson, D. G., and Standforth, R. S. (1979). "Chemical modeling in aqueous systems: speciation, sorption, solubility, and kinetics." *The* 176th meeting of the American Chemical Society, Miami Beach, Florida.
- Hwang, J. H., Sun, X., and Li, Z. (2002). "Unburned Carbon from Fly Ash for Mercury Adsorption: I. Separation and Characterization of Unburned Carbon." *Journal of Minerals & Materials Characterization & Engineering*, 1(1), 39-60.
- Hyun, S., Burns, P. E., Murarka, I., and Lee, L. S. (2006). "Selenium(IV) and (VI) sorption by soils surrounding fly ash management facilities." *Vadose Zone Journal*, 5(4), 1110-1118.
- Impellitteri, C. A., Allen, H. E., Yin, Y., You, S.-J., and Saxe, J. K. (2001). "Soil properties controlling metal partitioning." Heavy Metals Release in Soils, H. M. Selim and D. L. Sparks, eds., Lewis Publishers, Boca Raton, Fl, 149-165.
- Iyer, R. S., Stanmore, B. R., and Pullammanappallil, P. C. (1999). "Solid-liquid mass transfer during leaching of calcium from dilute slurries of flyash." *Chemical Engineering Research and Design, Transactions of the Institute of Chemical Engineers, Part A*, 77(8), 764.
- Jackson, B. P., and Miller, W. P. (1999). "Soluble arsenic and selenium species in fly ash/organic waste-amended soils using ion chromatography inductively coupled plasma mass spectrometry." *Environmental Science and Technology*, 33(2), 270.

- Jackson, B. P., Miller, W. P., Schumann, A. W., and Sumner, M. E. (1999). "Trace element solubility from land application of fly ash/organic waste mixtures." *Journal of Environmental Quality*, 28(2), 639.
- Jenne, E. A. (1968). *Trace inorganics in water*, American Chemical Society, Washington, D.C.
- Johnston, H. M., and Eagleson, K. E. (1989). "Chemical characteristics of Ontario hydro coal fly ash: A review." Report no. 89-155-K, Ontario Hydro Research Division, Canada.
- Kenkel, J. (2003). *Analytical chemistry for technicians*, Lewis Publishers, Boca Raton, FL.
- Khanra, S., Mallick, D., Dutta, S. N., and Chaudhuri, S. K. (1998). "Studies on the phase mineralogy and leaching characteristics of coal fly ash." *Water, Air and Soil Pollution*, 107(1-4), 251-275.
- Kida, A., Noma, Y., and Imada, T. (1996). "Chemical speciation and leaching properties of elements in municipal incinerator ashes." *Waste Management*, 16(5-6), 527.
- Kim, A. G. (2002). "Physical and chemical characteristics of CCB." *Coal Combustion By- Products and Western Coal Mines: A Technical Interactive Forum*, Golden, Colorado, 18.
- Kim, A. G., and Kazonich, G. (2004). "The silicate/non-silicate distribution of metals in fly ash and its effect on solubility." *Fuel*, 83(17-18), 2285-2292.
- Kinniburgh, D. G., van Riemsdijk, W. H., Koopal, L. K., Borkovec, M., Benedetti, M. F., and Avena, M. J. (1999). "Ion binding to natural organic matter: competition, heterogeneity, stoichiometry and thermodynamic consistency." *Colloids and Surfaces A: Physicochemical and Engineering Aspects*, 151(1-2), 147.
- Kirby, C. S., and Rimstidt, J. D. (1994). "Interaction of municipal solid waste ash with water." *Environmental Science and Technology*, 28(3), 443-451.
- Kosson, D. S., van der Sloot, H. A., and Eighmy, T. T. (1996). "An approach for estimation of contaminant release during utilization and disposal of municipal waste combustion residues." *Journal of Hazardous Materials*, 47(1-3), 43-75.
- Kosson, D. S., Van Der Sloot, H. A., Sanchez, F., and Garrabrants, A. C. (2002). "An integrated framework for evaluating leaching in waste management and utilization of secondary materials." *Environmental Engineering Science*, 19(3), 159-204.
- Kretzschmar, R., and Christ, I. (2001). "Proton and metal cation binding to humic substances in relation to chemical composition and molecular size." Humic substances: structures, models and functions., E. A. Ghabbour and G. Davies, eds., The Royal Society of Chemistry, Cambridge, UK.
- Kumarathasan, P., McCarthy, G. J., Hassett, D. J., and Pflughoeft-Hassett, D. E. (1990). "Oxyanion substituted ettringites: synthesis and characterization, and their potential role in immobilization of As, B, Cr, Se and V." *Research Society Symposium Proceedings*, Pittsburgh, 83-104.
- Langmuir, D. (1997). *Aqueous Environmental Geochemistry*, Prentice-Hall, Inc., New Jersey.
- Lavkulich, L. M. (1981). "Exchangeable Cations and Total Exchange Capacity by the Ammonium Acetate Method at pH 7.0." Soil Sampling and Methods of Analysis, M. R. Carter, ed., Canadian Society of Soil Science, Ottawa, Ontario, Canada, 173-175.
- Lee, J. S., and Nriagu, J. O. (2007). "Stability constants for metal arsenates." *Environmental Chemistry*, 4(2), 123-133.

- Lee, T., and Benson, C. H. (2004). "Sorption and degradation of alachlor and metolachlor in ground water using green sands." *Journal of Environmental Quality*, 33(5), 1682.
- Lim, T. T., Tay, J. H., Tan, L. C., Choa, V., and Teh, C. I. (2004). "Changes in mobility and speciation of heavy metals in clay-amended incinerator fly ash." *Environmental Geology*, 47(1), 1-10.
- Lin, C. J., and Chang, J. E. (2001). "Effect of fly ash characteristics on the removal of Cu(II) from aqueous solution." *Chemosphere*, 44(5), 1185.
- Lumsdon, D. G., Fraser, A. R., Russell, J. D., and Livesey, N. T. (1984). "New infrared band assignments for the arsenate ion adsorbed on synthetic goethite (α-FeOOH)." *Journal of soil science*, 35(3), 381-386.
- Malviya, R., and Chaudhary, R. (2006). "Leaching behavior and immobilization of heavy metals in solidified/stabilized products." *Journal of Hazardous Materials*, 137(1), 207.
- Mattigod, S. V., Rai, D., Eary, L. E., and Ainsworth, C. C. (1990). "Geochemical factors controlling the mobilization of inorganic constituents from fossil fuel combustion residues: I. Review of the major elements." *Journal of Environmental Quality*, 19, 188-201.
- McBride, M. B. (1994). *Environmental Chemistry of Soils*, Oxford University Press, New York.
- McCarthy, J. F., and Zachara, J. M. (1989). "Subsurface transport of contaminants." Environmental Science and Technology, 23(5), 496.
- Meima, J. A., and Comans, R. N. J. (1997). "Geochemical modeling of weathering reactions in municipal solid waste incinerator bottom ash." *Environmental Science & Technology*, 31(5), 1269-1276.
- Meima, J. A., and Comans, R. N. J. (1998). "Application of surface complexation/precipitation modeling to contaminant leaching from weathered municipal solid waste incinerator bottom ash." *Environmental Science and Technology*, 32(5), 688.
- Meima, J. A., and Comans, R. N. J. (1999). "Leaching of trace elements from municipal solid waste incinerator bottom ash at different stages of weathering." *Applied Geochemistry*, 14(2), 159.
- Meima, J. A., Van Zomeren, A., and Comans, R. N. J. (1999). "Complexation of Cu with dissolved organic carbon in municipal solid waste incinerator bottom ash leachates." *Environmental Science and Technology*, 33(9), 1424.
- Merrill, D. T., Manzione, M. A., Peterson, J. J., Parker, D. S., Chow, W., and Hobbs, A. O. (1986). "Field-evaluation of arsenic and selenium removal by iron coprecipitation." *Journal water pollution control federation*, 58(1), 18-26.
- Mizutani, S., Yoshida, T., Sakai, S.-i., and Takatsuki, H. (1996). "Release of metals from MSW I fly ash and availability in alkali condition." *Waste Management Proceedings of the 1996 Seminar on Cycle and Stabilization Technologies of Municipal Solid Waste (MSW) Incineration Residue, Mar 5-8 1996*, 16(5-6), 537-544.
- Mudd, G. M., Weaver, T. R., and Kodikara, J. (2004). "Environmental geochemistry of leachate from leached brown coal ash." *Journal of Environmental Engineering-Asce*, 130(12), 1514-1526.
- Murarka, I. P., Rai, D., and Ainsworth, C. C. (1992). "Geochemical basis for predicting leaching of inorganic constituents from coal-combustion residues." *Waste Testing and Quality Assurance Symposium*, Washington, DC, USA, 279-288.

- Myneni, S. C. B., Traina, S. J., Logan, T. J., and Waychunas, G. A. (1997). "Oxyanion behavior in alkaline environments: Sorption and desorption of arsenate in ettringite." *Environmental Science & Technology*, 31(6), 1761-1768.
- Nagataki, S., Kamada, H., and Hosada, N. (1995). "Mechanical properties of pulverized fuel ash by-product." 11th International Symposium on Management and Use of Coal Combustion Byproducts (CCBs), 59-1 59-23.
- Narukawa, T., Takatsu, A., Chiba, K., Riley, K. W., and French, D. H. (2005).

 "Investigation on chemical species of arsenic, selenium and antimony in fly ash from coal fuel thermal power stations." *Journal Of Environmental Monitoring*, 7(12), 1342-1348.
- Niss, N. D., Schabron, J. F., and Brown, T. H. (1993). "Determination of selenium species in coal fly-ash extracts." *Environmental Science & Technology*, 27(5), 827-829.
- O'Donnell, J. B. (2009). "Leaching of trace elements from roadway materials stabilized with fly ash," University of Wisconsin, Madison.
- Peak, D. (2006). "Adsorption mechanisms of selenium oxyanions at the aluminum oxide/water interface." *Journal Of Colloid And Interface Science*, 303(2), 337-345.
- Pierce, M. L., and Moore, C. B. (1982). "Adsorption of arsenite and arsenate on amorphous iron hydroxide." *Water Research*, 16(7), 1247-1253.
- Pohland, F. G., Cross, W. H., and Gould, J. P. (1993). "Metal speciation and mobility as influence by landfill disposal practices." Metals in groundwater, H. E. Allen, E. M. Perdue, and D. S., eds., Lewis Pubishers, Chelsea, MI, 411-429.
- Polettini, A., and Pomi, R. (2004). "The leaching behavior of incinerator bottom ash as affected by accelerated ageing." *Journal of Hazardous Materials*, 113(1-3), 211-217.
- Rai, D., Ainsworth, C. C., Eary, L. E., Mattigod, S. V., and Jackson, D. R. (1987a).

 "Inorganic and organic constituents in fossil fuel combustion residues. Volume 1:
 A critical review." EPRI-EA-5176-Vol.1, Pacific Northwest Lab., Richland, WA (USA); Electric Power Research Inst., Palo Alto, CA (USA).
- Rai, D., Sass, B. M., and Moore, D. A. (1987b). "Chromium(III) hydrolysis constants and solubility of chromium(III) hydroxide." *Inorganic Chemistry*, 26(3), 345-349.
- Rai, D., and Szelmeczka, R. W. (1990). "Aqueous behavior of chromium in coal fly ash." Journal of Environmental Quality, 19(3), 378-382.
- Rao, M., Parwate, A. V., and Bhole, A. G. (2002). "Removal of Cr⁶⁺ and Ni²⁺ from aqueous solution using bagasse and fly ash." *Waste Management*, 22(7), 821-830.
- Reardon, E. J., Czank, C. A., Warren, C. J., Dayal, R., and Johnston, H. M. (1995). "Determining controls on element concentrations in fly ash leachate." *Waste Management & Research*, 13(5), 435.
- Ricou, P., Hequet, V., Lecuyer, I., and Cloirec, P. L. (1999). "Influence of operating conditions on heavy metal cation removal by fly ash in aqueous solution." International Ash Utilization Symposium, University of Kentucky.
- Riemsdijk, W. H. v., and Hiemstra, T. (1993). "Adsorption to Heterogeneous Surfaces." Metals in groundwater, H. E. Allen, E. M. Perdue, and D. S., eds., Lewis Pubishers, Chelsea, MI, 1-36.
- Rousseau, P. D. S., Przybylowicz, W. J., Scheepers, R., Prozesky, V. M., Pineda, C. A., Churms, C. L., and Ryan, C. G. (1997). "Geochemical analysis of medium sized fly ash particles using the NAC nuclear microprobe." *Nuclear Instruments & Methods in Physics Research, Section B: Beam Interactions with Materials and Atoms*, 130(1-4), 582.

- Roy, W. R., and Griffin, R. A. (1984). "Illinois basin coal fly ashs. 2. Equilibria relationships and qualitative modeling of ash-water reactions." *Environmental Science and Technology*, 18(10), 739.
- Sadiq, M. (1997). "Arsenic chemistry in soils: an overview of thermodynamic predictions and field observations." *Water, Air, and Soil Pollution*, 93(1-4), 117.
- Sauer, J. J. (2006). "Evaluation of metals leaching from gray iron foundry and coal combustion byproducts," MS Thesis, University of Wisconsin, Madison, WI.
- Sauer, J. J., Benson, C. H., and Edil, T. B. (2005). "Leaching of heavy metals from organic soils stabilized with high carbon fly ash." Geo Engineering Report No. 05-01, Geo Engineering Program, University of Wisconsin-Madison, Madison, WI.
- Sauve, S., Hendershot, W., and Allen, H. E. (2000). "Solid-solution partitioning of metals in contaminated soils: dependence on pH, total metal burden, and organic matter." *Environmental Science and Technology*, 34(7), 1125.
- Seames, W. S., and Wendt, J. O. L. (2000). "Partitioning of arsenic, selenium, and cadmium during the combustion of Pittsburgh and Illinois #6 coals in a self-sustained combustor." *Fuel Processing Technology*, 63(2), 179.
- Seby, F., Potin-Gautier, M., Giffaut, E., Borge, G., and Donard, O. F. X. (2001). "A critical review of thermodynamic data for selenium species at 25°C." *Chemical Geology*, 171(3-4), 173-194.
- Senol, A., Bin-Shafique, S., Edil, T. B., and Benson, C. H. (2002). "Use of class C fly ash for stabilization of soft subgrade." *Fifth International Congress on Advances in Civil Engineering*, Istanbul Technical University, Istanbul, Turkey, 963-97.
- Shah, P., Strezov, V., Stevanov, C., and Nelson, P. F. (2007). "Speciation of arsenic and selenium in coal combustion products." *Energy and Fuels*, 21(2), 506.
- Shuman, L. M. (1977). "Adsorption of Zn by Fe and Al hydrous oxides as influenced by aging and pH." *Soil Science Society of America Journal*, 41(4), 703-706.
- Smith, R. M., and Martell, A. E. (1976). *Critical stability constants. Volume 4: Inorganic complexes*, Plenum Press, New York.
- Stevenson, F. J. (1982). *Humus chemistry: genesis, composition, reactions*, John Wiley & Sons, New York.
- Stevenson, F. J. (1994). *Humus chemistry: genesis, composition, reactions*, John Wiley & Sons, New York.
- Stumm, W., and Morgan, J. J. (1996). *Aquatic Chemistry: Chemical Equilibria and Rates in Natural Waters*, John Wiley & Sons, New York.
- Talbot, R. W., Anderson, M. A., and Andren, A. W. (1978). "Qualitative model of heterogeneous equilibria in a fly ash pond." *Environmental Science and Technology*, 12(9), 1056.
- Taştan, E. O. (2005). "Stabilization of organic soils using fly ash," MS Thesis, University of Wisconsin, Madison, WI.
- Terrel, R. L., Epps, J. A., and Associates. (1979). "Soil Stabilization in Pavement Structures: A User's Manual Volume 2." DOT-FH-11-9406, Federal Highway Administration, Department of Transportation, Washington.
- Theis, T. L., Halvorson, M., Levine, A., Stankunas, A., and Unites, D. (1982). "Fly ash attenuation mechanisms." Report and technical studies on the disposal and utilization of fossil-fuel combustion by-products. Vol. II, USEPA, Washington, D. C.
- Theis, T. L., and Richter, R. O. (1979). "Chemical speciation of heavy metals in power plant ash pond leachate." 13(2), 219-224.
- Theis, T. L., and Wirth, J. L. (1977a). "Sorptive behavior of trace metals on fly ash in aqueous system." 11(12), 1096-1100.

- Theis, T. L., and Wirth, J. L. (1977b). "Sorptive behavior of trace metals only fly ash in aqueous system." 11(12), 1096-1100.
- Tiruta-Barna, L., Imyim, A., and Barna, R. (2004). "Long-term prediction of the leaching behavior of pollutants from solidified wastes." *Advances in Environmental Research*, 8(3-4), 697.
- Tiruta-Barna, L., Rakotoarisoa, Z., and Mehu, J. (2006). "Assessment of the multi-scale leaching behaviour of compacted coal fly ash." *Journal of Hazardous Materials*, 137(3), 1466.
- Tsiridis, V., Petala, M., Samaras, P., and Sakellaropoulos, G. P. (2004). "An integrated approach for the assessment of toxic properties of fly ash." Second International Conference on Waste Management and the Environment, Sep 29-Oct 1 2004, Rhodes, Greece, 559-568.
- Turner, J. P. (1997). "Evaluation of western coal fly ashes for stabilization of low-volume roads." *Proceedings of the 1997 Symposium on Testing Soil Mixed with Waste or Recycled Materials*, New Orleans, LA, USA, 157.
- Turner, R. R. (1981). "Oxidation-State Of Arsenic In Coal Ash Leachate." *Environmental Science & Technology*, 15(9), 1062-1066.
- Ugurlu, A. (2004). "Leaching characteristics of fly ash." *Environmental Geology*, 46(6-7), 890-895.
- USEPA. (1996). "Method 3050B. Acid Digestion of Sediments, Sludges, and Soils." Test Method for Evaluating Solid Waste: Physical/Chemical Methods, U.S. EPA, Washington, D. C., 3050B-1 3050B-12.
- USEPA. (2005). "Using Coal Ash in Highway Construction: A Guide to Benefits and Impacts." EPA-530-K-05-002, US Environmental Protection Agency, Washington, D. C.
- van der Hoek, E. E., Bonouvrie, P. A., and Comans, R. N. J. (1994). "Sorption of As and Se on mineral components of fly ash: Relevance for leaching processes." *Applied Geochemistry*, 9(4), 403.
- van der Hoek, E. E., van Elteren, J. T., and Comans, R. N. J. (1996). "Determination of As, Sb and Se speciation in fly-ash leachates." *International Journal Of Environmental Analytical Chemistry*, 63(1), 67-79.
- van der Sloot, H. A. (1990). "Leaching behaviour of waste and stabilized waste materials; characterization for environmental assessment purposes." *Waste Management & Research*, 8(3), 215-228.
- van der Sloot, H. A. (1991). "Systematic leaching behaviour of trace elements from construction materials and waste materials." *Studies in Environmental Science*(48), 19.
- van der Sloot, H. A. (1996). "Developments in evaluating environmental impact from utilization of bulk inert wastes using laboratory leaching tests and field evaluation." *Waste Management*, 16(1-3), 65-81.
- van der Sloot, H. A. (2002). "Characterization of the leaching behaviour of concrete mortars and of cement-stabilized wastes with different waste loading for long term environmental assessment." *Waste Management*, 22(2), 181-186.
- van der Sloot, H. A., Comans, R. N. J., and Hjelmar, O. (1996). "Similarities in the leaching behaviour of trace contaminants from waste, stabilized waste, construction materials and soils." *Science of the Total Environment Proceedings of the 1994 Conference on the Science of Total Environment, Jun 4 1994*, 178(1-3), 111.
- van der Sloot, H. A., and Dijkstra, J. J. (2004). "Development of Horizontally Standardized Leaching Tests for Construction Materials: A Material Based or

- Release Based Approach?" ECN-C--04-060, Dutch Ministry of Housing, Spatial Planning and the Environment.
- van der Sloot, H. A., Hoede, D., and Commans, R. N. J. (1994). "The influence of reducing properties on leaching of elements from waste materials and construction materials." WASCON 1994: Environmental aspects of construction with waste materials., J. J. J. M. Goumans, H. A. v. d. Sloot, and T. G. Aalbers, eds., Elsevier, Amsterdam, 483-490.
- van der Sloot, H. A., Rietra, R. P. J. J., Vroon, R. C., Scharff, H., and Woelders, J. A. (2001). "Similarities in the long term leaching behaviour of predominantly inorganic waste, MSWI bottom ash, degraded MSW and bioreactor residues." *Proceedings of the 8th Waste Management and Landfill Symposium*, Cagliari, Italy, 199–208.
- van der Sloot, H. A., Seignette, P., Comans, R. N. J., Van Zomeren, A., Dijkstra, J. J., Meeussen, H., Kosson, D. S., and Hjelmar, O. (2003). "Evaluation of environmental aspects of alternative materials using an integrated approach assisted by a database/expert system." *Recycling and Reuse of Waste Materials, Proceedings of the International Symposium, Sep 9-11 2003*, Dundee, United Kingdom, 769-789.
- van der Sloot, H. A., van Zomeren, A., Dijkstra, J. J., Meeussen, J. C. L., Comans, R. N. J., and Scharff, H. (2005). "Prediction of the leaching behaviour of waste mixtures by chemical speciation modelling based on a limited set of key parameters." ECN-RX-05-164, ECN, Environmental Risk Assessment, Petten, The Netherlands.
- van der Sloot, H. A., van Zomeren, A., Meeussen, J. C. L., Seignette, P., and Bleijerveld, R. (2007). "Test method selection, validation against field data, and predictive modelling for impact evaluation of stabilised waste disposal." *Journal of Hazardous Materials*, 141(2), 354.
- Vassilev, S. V., Menendez, R., Alvarez, D., Diaz-Somoano, M., and Martinez-Tarazona, M. R. (2003). "Phase-mineral and chemical composition of coal fly ashes as a basis for their multicomponent utilization. 1. Characterization of feed coals and fly ashes." *Fuel*, 82, 1793-1811.
- Wagemann, R. (1978). "Some theoretical aspects of stability and solubility of inorganic arsenic in freshwater environment." *Water Research*, 12(3), 139-145.
- Wang, J., Teng, X., Wang, H., and Ban, H. (2004). "Characterizing the metal adsorption capability of a class F coal fly ash." *Environmental Science and Technology*, 38(24), 6710-6715.
- Wang, T., Wang, J., Burken, J. G., Ban, H., and Ladwig, K. (2007). "The leaching characteristics of selenium from coal fly ashes." *Journal Of Environmental Quality*, 36(6), 1784.
- Warren, C. J., and Dudas, M. J. (1984). "Weathering processes in relation to leachate properties of alkaline fly ash." *Journal of Environmental Quality*, 13(4), 530.
- Warren, C. J., and Dudas, M. J. (1985). "Formation of secondary minerals in artificially weathered fly ash." *Journal of Environmental Quality*, 14(3), 405-410.
- Warren, C. J., and Dudas, M. J. (1986). "Mobilization and attenuation of trace elements in an artificially weathered fly ash." EPRI EA-4747, Electric Power Research Institute, Palo Alto, CA.
- White, D. J., Harrington, D., and Thomas, Z. (2005). "Fly Ash Soil Stabilization for Non-Uniform Subgrade Soils, Volume I: Engineering Properties and Construction Guidelines." IHRB Project TR-461; FHWA Project 4, Center for Transportation Research and Education, Iowa State University, Ames, IA.

- Whiting, K. S. (1992). "The Thermodynamics and Geochemistry of As with the Application to Subsurface Waters at the Sharon Steel Superfund Site Midvale, Utah," MSc., Colorado School of Mines.
- Xu, Y.-H., Nakajima, T., and Ohki, A. (2001). "Leaching of arsenic from coal fly ashes 1. Leaching behavior of arsenic and mechanism study." *Toxicological and Environmental Chemistry*, 81(1-2), 55-68.
- Yan-Chu, H. (1994). Arsenic in the environment: Part I. Cycling and characterization, Wiley, New York.
- Zhang, M., and Reardon, E. J. (2003). "Removal of B, Cr, Mo, and Se from wastewater by incorporation into hydrocalumite and ettringite." *Environmental Science and Technology*, 37(13), 2947.
- Zhou, L. X., and Wong, J. W. C. (2003). "Behavior of heavy metals in soil: Effect of dissolved organic matter." Geochemical and hydrological reactivity of heavy metals in soils, H. M. S. W. L. Kingery, ed., CRC Press LLC, Raton, Florida, 245-270.

APPENDIX A

METHOD DETECTION LIMITS FOR ANALYSES CONDUCTED WITH VARIAN VISTA-MPX INDUCTIVELY COUPLED PLASMA-OPTICAL EMISSION SPECTROMETER (ICP-OES)

Table A-1. Method detection limits for analyses conducted with Varian Vista-MPX inductively coupled plasma-optical emission spectrophotometer (ICP-OES)

Element	Wavelength (nm)	Detection Limit (μg/L)
Ag	328.068	0.477
Al	396.152	0.892
As	188.980	1.289
В	249.772	0.200
Ва	455.403	0.035
Be	313.042	0.011
Ca	315.887	1.448
Cd	214.439	0.020
Co	238.892	0.164
Cr	267.716	0.224
Cu	327.395	0.197
Fe	238.204	0.426
K	766.491	3.262
Li	670.783	0.294
Mg	279.800	1.279
Mn	257.610	0.023
Мо	202.032	0.518
Na	568.821	3.065
Ni	231.604	0.315
Р	213.618	3.134
Pb	220.353	0.848
Sb	206.834	3.445
Se	196.026	1.184
Si	251.611	1.715
Sn	189.927	2.109
Sr	407.771	0.006
TI	190.794	4.044
V	292.401	0.238
Zn	213.857	0.142

APPENDIX B

NEUTRALIZATION CURVES FROM TITRATION TEST FOR SOILS, FLY ASHES, AND SOIL-FLY ASH MIXTURES

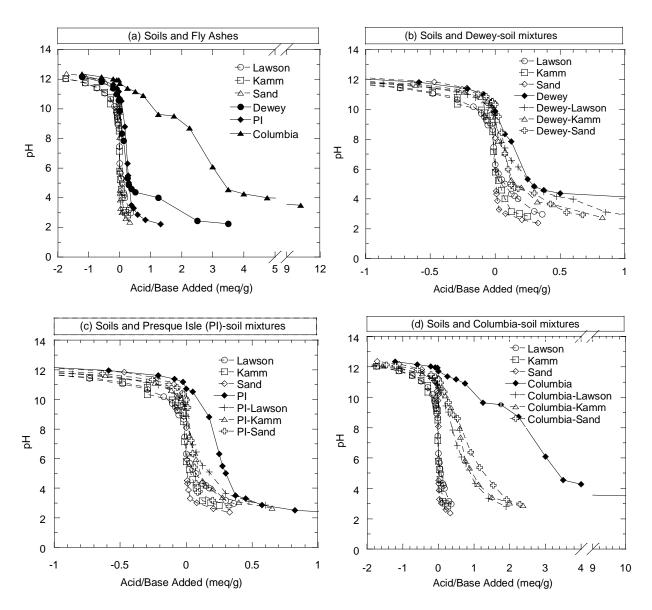


Figure B-1. Neutralization curves from titration test for soils, fly ashes, and soil-fly ash mixtures.

APPENDIX C

PH VS. TIME FROM KINETIC BATCH TESTS

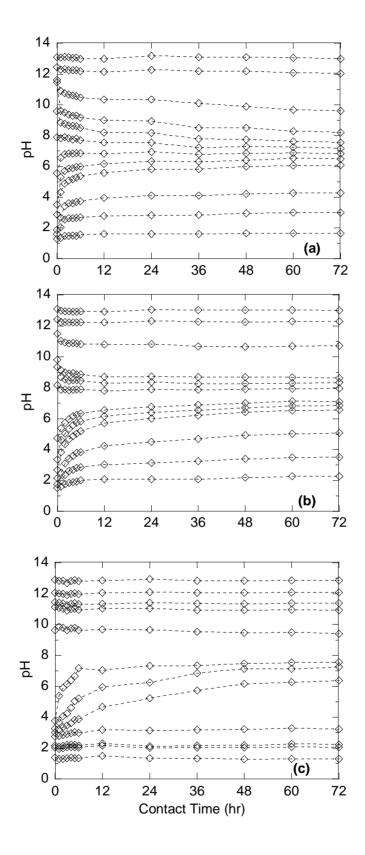


Figure C-1. pH vs. time from kinetic batch tests on (a) Lawson soil, (b) Kamm clay, and (c) sand.

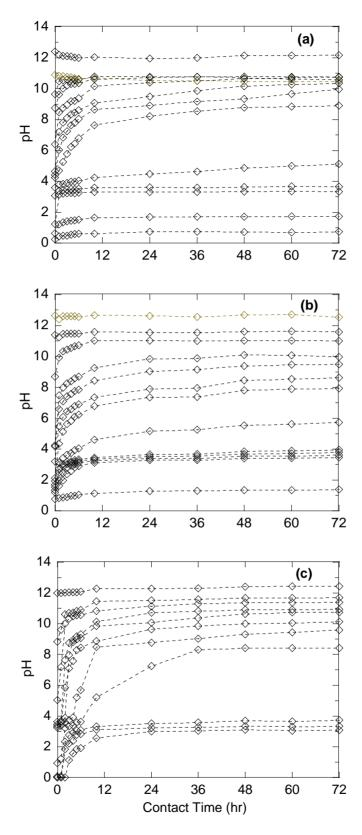


Figure C-2. pH vs. time from kinetic batch tests on (a) Dewey, (b) Presque Isle, and (c) Columbia fly ash.

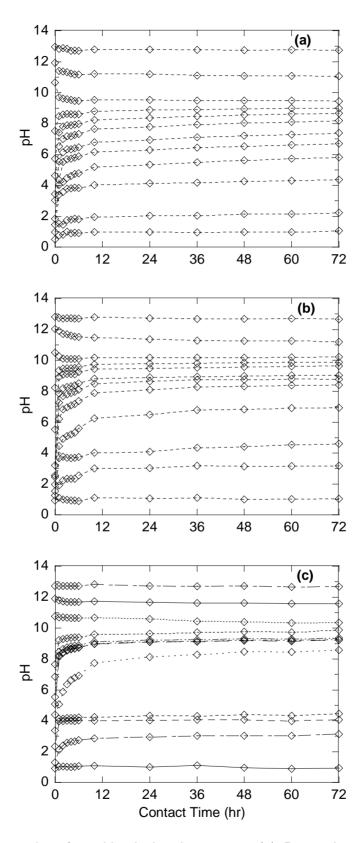


Figure C-3. pH vs. time from kinetic batch tests on (a) Dewey-Lawson, (b) Dewey-Kamm, and (c) Dewey-sand.

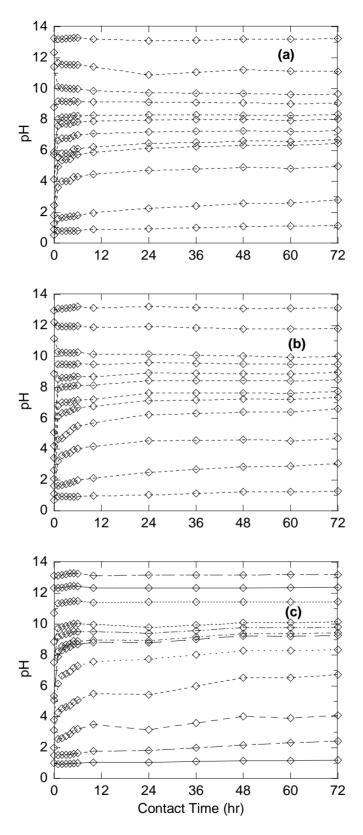


Figure C-4. pH vs. time from kinetic batch tests on (a) Presque Isle-Lawson, (b) Presque Isle-Kamm, and (c) Presque Isle-sand.

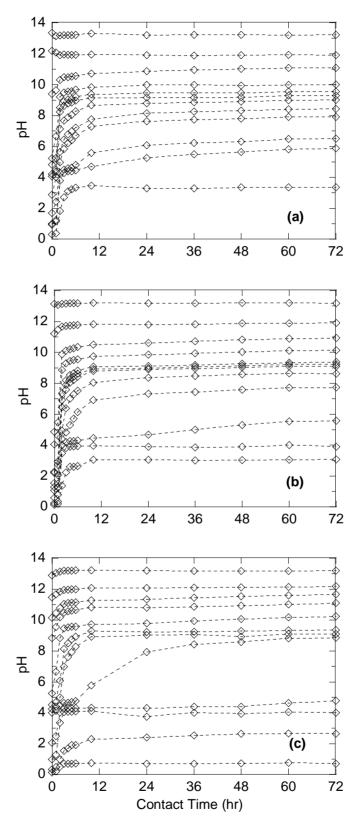


Figure C-5. pH vs. time from kinetic batch tests on (a) Columbia-Lawson, (b) Columbia-Kamm, and (c) Columbia-sand.

APPENDIX D

EQUILIBRIUM LEACHING CONCENTRATIONS AS A FUNCTION OF PH FOR FLY ASHES AND THE MIXTURES OF SOIL-FLY ASH OBTAINED FROM BATCH LEACHING TESTS FOR MODELING STUDY

Table D-1. Equilibrium leaching concentrations as a function of pH for Dewey and Dewey-soil obtained from batch leaching tests for modeling study.

Sample	рН	Eq of Acid/Base (meq/g)	Eh (mV)	DOC (mg/L)	Sulfate (mg/L)	AI (mg/L)	As (mg/L)	B (mg/L)	Ba (mg/L)	Ca (mg/L)	Cd (mg/L)	Cr (mg/L)	Cu (mg/L)	Fe (mg/L)	Mg (mg/L)	Na (mg/L)	P (mg/L)	Se (mg/L)	Sr (mg/L)	Zn (mg/L)
Dewey				•	•	•		•	•			•				•	•	•	•	
D-1	5.81	1.95	290	1.72	5,531	0.17143	<0.00129*	19.9596	0.13363	483.789	0.05165	0.00128	0.05195	0.00766	506.458	3169.50	0.10303	0.02664	25.2840	1.98376
D-2	7.95	0.90	182	1.77	9,171	0.64606	0.01141	13.5788	0.06867	338.337	0.00061	0.00053	0.00256	0.00355	350.275	3270.74	0.04663	0.02266	16.6641	0.01277
D-3	10.25	0.32	75	1.31	11,043	94.8659	0.05524	12.2631	0.21273	293.394	0.00219	0.04443	0.00637	0.20485	0.30831	3408.56	0.10229	0.07865	24.5430	0.01498
D-4	12.25	-0.86	-31	2.45	13,912	64.9350	0.63765	2.16789	0.13317	11.9774	0.00005	0.06207	<0.0002*	0.06174	<0.00128*	3059.96	0.32498	0.01066	6.00669	0.04337
Dewey-Lawson																				
DL-1	5.36	0.58	279	3.50	1,912	0.99388	0.00311	6.22718	0.08060	940.814	0.01409	<0.00022*	0.00823	0.01504	237.471	380.889	0.13910	0.04654	12.0838	1.38702
DL-2	7.89	0.10	230	3.61	2,147	0.19299	0.00642	4.05074	0.08065	555.659	0.00039	<0.00022*	0.00424	0.00930	61.5762	353.286	0.14506	0.01778	7.63670	0.02059
DL-3	9.66	-0.05	151	7.64	2,065	2.32149	0.01695	3.40293	0.18456	377.625	0.00009	<0.00022*	0.00569	0.01482	1.80689	339.367	0.22771	0.01001	5.26505	0.01625
DL-4	12.57	-0.90	58	111.30	2,002	30.3598	0.13264	1.44863	0.09676	29.7608	0.00002	<0.00022*	0.36657	0.04239	0.02979	257.412	1.23655	0.01605	1.17605	0.02664
Dewey-Kamm																				
DK-1	6.01	0.45	350	1.56	2,012	0.29975	<0.00129*	5.70203	0.05271	777.400	0.00736	<0.00022*	0.00671	0.01747	176.163	354.100	0.09668	0.02422	10.2986	0.10346
DK-2	8.47	0.10	238	0.97	2,091	0.66116	0.00736	4.65278	0.08421	541.347	0.00014	<0.00022*	0.00148	0.01074	34.4251	346.236	0.19912	0.01453	8.10444	0.02412
DK-3	9.55	0.00	189	1.48	2,052	4.86246	0.01381	4.55510	0.20448	422.804	0.00012	<0.00022*	0.00063	0.00492	0.55039	336.993	0.08100	0.00899	6.03557	0.02116
DK-4	12.61	-0.80	70	9.86	1,701	31.5690	0.15302	1.18758	0.22764	16.4475	<0.00002*	0.00048	0.02059	0.02067	0.02806	245.345	0.22498	<0.00118*	1.45625	0.02842
Dewey-Re Wing	ed																			
DR-1	5.81	0.87	376	1.11	1,411	0.24516	0.00307	5.56219	0.09274	1443.66	0.01338	<0.00022*	0.01089	0.00851	261.005	334.588	0.25484	0.04149	15.6574	0.12465
DR-2	8.11	0.15	240	0.83	2,022	0.35653	0.00708	3.51183	0.06006	524.069	0.00007	<0.00022*	<0.0002*	0.00380	35.3560	298.527	0.04313	0.01105	9.68379	0.00090
DR-3	10.55	-0.02	156	1.02	1,992	14.1581	0.01474	1.96828	0.25481	313.130	<0.00002*	0.00142	<0.0002*	0.10172	0.10784	306.558	0.04027	0.00125	8.35255	0.00288
DR-4	12.34	-0.42	84	2.09	1,615	17.7219	0.04896	0.66084	0.20312	20.9354	<0.00002*	0.00204	<0.0002*	0.00981	0.02103	263.365	0.17566	<0.00118*	3.50760	0.00069
Dewey-M	nRoad																			
DM-1	6.02	0.87	375	1.19	1,444	0.11242	0.00300	4.99856	0.09775	1043.79	0.00516	<0.00022*	0.00565	0.00375	188.977	326.560	0.09919	0.03733	12.8786	0.07081
DM-2	8.11	0.15	270	1.00	1,916	0.28442	0.01043	4.38979	0.06785	514.387	0.00020	<0.00022*	<0.0002*	0.00225	41.8090	296.752	0.12341	0.01340	8.41276	0.00089
DM-3	10.63	-0.02	140	1.20	2,114	2.72652	0.01616	4.05967	0.17316	349.646	<0.00002*	<0.00022*	<0.0002*	0.00179	0.18550	293.479	0.18168	0.00590	6.73391	0.00027
DM-4	12.22	-0.42	78	2.27	1,728	6.31113	0.05083	1.41531	0.26418	26.8086	<0.00002*	0.00137	<0.0002*	0.00317	0.02009	233.369	0.10157	<0.00118*	2.43549	0.00052
Dewey- Sand																				
DS-1	6.17	0.20	347	1.82	1,943	0.18777	<0.00129*	4.63495	0.04284	657.421	0.06250	<0.00022*	0.00906	0.00801	82.0761	318.892	0.26622	0.02401	10.3868	0.29614
DS-2	8.00	0.15	271	0.59	2,230	0.74354	0.00409	4.30344	0.04346	655.964	0.00071	<0.00022*	0.00344	0.00581	73.3605	331.387	0.27272	0.02463	9.97690	0.02479
DS-3	9.94	0.01	180	0.72	2,225	20.3358	0.01603	2.87375	0.21207	460.056	0.00009	<0.00022*	0.00415	0.01555	1.29948	367.493	0.08693	0.02270	11.9507	0.02905
DS-4	12.43	-0.40	54	1.22	1,594	34.5289	0.14134	0.91472	0.09643	17.5031	0.00002	<0.00022*	<0.0002*	0.04622	0.06619	267.402	0.41672	<0.00118*	4.52351	0.13366

Note: * Concentration below method detection limit.

Table D-2. Equilibrium leaching concentrations as a function of pH for Presque Isle (PI) and PI-soil mixtures obtained from batch leaching tests for modeling study.

Sample	рН	Eq of Acid/Base (meq/g)	Eh (mV)	DOC (mg/L)	Sulfate (mg/L)	AI (mg/L)	As (mg/L)	B (mg/L)	Ba (mg/L)	Ca (mg/L)	Cd (mg/L)	Cr (mg/L)	Cu (mg/L)	Fe (mg/L)	Mg (mg/L)	Na (mg/L)	P (mg/L)	Se (mg/L)	Sr (mg/L)	Zn (mg/L)
Presque Isle (PI)																				
P-1	5.87	0.50	323	1.60	678	0.09895	0.14786	43.8260	0.20619	732.877	0.01081	0.00079	0.01184	0.00441	109.235	30.8129	3.80200	0.24664	21.1946	0.07189
P-2	7.90	0.35	263	1.58	605	0.07803	0.08238	39.1720	0.12246	608.845	0.00096	0.00147	0.01019	0.00396	81.0680	25.2743	0.87546	0.20209	15.3487	0.01582
P-3	9.82	0.15	174	1.18	585	7.63596	0.00568	34.4820	1.30660	453.645	0.00039	0.02330	0.00755	0.00446	3.62230	21.3120	0.06823	0.22586	12.7080	0.00870
P-4	11.68	0.00	-9	1.35	499	5.59727	0.01060	16.2623	0.91506	127.611	0.00012	0.02576	0.01293	0.00598	0.00883	7.67472	0.07487	0.18693	5.66961	0.01005
PI-Lawson																				
PL-1	6.70	0.70	263	3.72	43	0.12503	0.01107	5.89305	0.70956	375.180	0.00125	0.00106	0.00635	0.01624	122.798	9.13111	1.38438	0.04745	2.93725	0.32623
PL-2	8.02	0.05	207	3.83	68	0.12878	0.01294	4.80653	0.09882	69.4882	<0.00002*	0.00070	0.00166	0.02984	23.3246	3.60274	1.27044	0.03388	0.58020	0.02549
PL-3	8.92	-0.07	175	8.34	66	1.10308	0.02490	4.37616	0.05184	20.8449	<0.00002*	0.00205	0.00465	0.79197	3.80246	2.85663	1.60924	0.04289	0.15313	0.03366
PL-4	10.98	-0.17	49	45.89	69	14.8228	0.07322	5.13537	0.27965	10.3442	<0.00002*	0.01650	0.08210	10.9290	3.58052	2.29338	2.38984	0.05605	0.10252	0.19695
PI-Kamm																				
PK-1	6.72	0.53	259	0.51	64	0.15638	0.00134	6.31227	0.54347	235.171	<0.00002*	<0.00022*	0.00326	0.00930	82.0825	7.85181	0.61515	0.03171	3.68773	0.03861
PK-2	7.90	0.06	223	1.16	69	0.21326	0.01240	5.80507	0.08121	48.1735	<0.00002*	0.00134	<0.0002*	0.06355	11.9300	3.36441	1.10769	0.02808	0.75482	0.02921
PK-3	9.34	-0.04	175	1.77	67	0.53125	0.01837	5.53154	0.02768	15.3566	<0.00002*	0.00180	<0.0002*	0.19214	0.59433	3.05089	1.12276	0.02294	0.22238	0.02739
PK-4	11.72	-0.09	29	3.82	71	8.57683	0.02737	5.45684	0.03576	6.11291	<0.00002*	0.00310	0.00020	0.03168	0.00948	2.98723	0.32569	0.04944	0.16232	0.02391
PI-Red Wing																				
PR-1	6.07	0.50	213	1.06	32	0.14569	0.00778	6.48801	1.56803	1083.72	0.00374	0.00613	0.01277	1.17919	106.491	23.1557	1.92721	0.02768	6.06356	0.04758
PR-2	8.37	0.05	164	0.46	70	0.05388	0.02499	5.89120	0.30189	160.739	<0.00002*	0.00259	0.00479	0.00672	11.8322	9.75095	1.64769	0.02049	2.47953	0.00292
PR-3	10.78	-0.03	142	0.80	67	2.11178	0.00332	5.78749	0.14922	40.3899	<0.00002*	0.00372	<0.0002*	0.00120	0.01583	8.22689	0.26717	0.01080	1.02636	0.00598
PR-4	11.85	-0.10	102	1.01	67	5.00153	0.00682	5.74238	0.17401	36.1888	<0.00002*	0.00361	0.00096	0.00873	0.00753	7.99545	0.25902	0.02473	1.00685	0.00239
PI-Mn Rd																				
PM-1	6.17	0.50	380	0.93	34	0.08295	0.01508	6.37222	1.02717	1023.29	0.00267	<0.00022*	0.01288	<0.00043*	126.679	17.1266	3.50449	0.03707	5.41217	0.04109
PM-2	8.34	0.05	311	0.55	74	0.03233	0.02286	5.78245	0.16463	171.803	<0.00002*	0.00067	0.00424	<0.00043*	19.5349	5.18305	2.14850	0.02192	1.88445	<0.00014*
PM-3	9.66	-0.03	240	0.68	74	0.06484	0.02274	5.43280	0.06900	32.96530	<0.00002*	0.00106	0.00141	<0.00043*	0.28679	3.82982	0.23483	0.01995	0.52427	0.00021
PM-4	11.96	-0.20	95	2.28	75	0.72512	0.05662	5.52109	0.04384	12.00610	<0.00002*	0.00136	0.00183	0.01825	0.01021	3.51781	0.16666	0.04064	0.28513	0.00160
PI-Sand																				
PS-1	6.98	0.19	207	0.50	59	0.10265	0.00729	4.24842	0.33838	84.6344	0.00369	<0.00022*	<0.0002*	0.00374	10.7394	3.03223	0.33894	0.04648	2.84946	0.05619
PS-2	9.22	0.06	40	0.54	67	2.28869	0.01090	4.25324	0.32611	55.8590	<0.00002*	0.00118	<0.0002*	0.00851	4.27941	2.36854	0.13337	0.04801	2.08230	0.02146
PS-3	11.03	0.05	12	0.61	63	5.59404	0.00440	3.97964	0.46890	40.5761	<0.00002*	0.00204	<0.0002*	0.00764	0.13400	2.05630	0.07131	0.03668	1.94516	0.02425
PS-4	12.07	0.02	-48	0.72	52	8.11258	0.00487	3.01800	0.64890	20.1981	<0.00002*	0.00234	<0.0002*	0.01119	0.00219	2.07508	0.07276	0.04387	1.73623	0.03137

Note: * Concentration below method detection limit.

Table D-3. Equilibrium leaching concentrations as a function of pH for Columbia and Columbia-soil mixtures obtained from batch leaching tests for modeling study.

Sample	pН	Eq of Acid/Base (meq/g)	Eh (mV)	DOC (mg/L)	Sulfate (mg/L)	AI (mg/L)	As (mg/L)	B (mg/L)	Ba (mg/L)	Ca (mg/L)	Cd (mg/L)	Cr (mg/L)	Cu (mg/L)	Fe (mg/L)	Mg (mg/L)	Na (mg/L)	P (mg/L)	Se (mg/L)	Sr (mg/L)	Zn (mg/L)
Columbia									•	•			•				•	•		
C-1	6.74	9.00	323	1.82	1,375	0.26042	0.05442	1.75824	1.87900	3775.75	0.00453	0.01659	0.01300	0.00952	1121.31	410.142	0.16773	0.30586	31.8000	0.02115
C-2	8.89	5.00	284	1.74	1,204	4.21670	0.04970	6.16649	3.00700	3264.59	0.00380	0.06031	0.01351	0.00202	54.8775	343.289	0.13464	0.23398	29.8640	0.00698
C-3	11.13	1.50	227	1.64	362	39.0803	0.04834	0.41676	24.1670	1109.96	0.00211	0.03707	0.00817	0.00298	0.06114	206.317	0.12920	0.05318	26.5080	0.01089
C-4	12.55	0.00	-26	3.12	225	7.94809	0.04413	1.95969	21.6480	134.403	0.00101	0.00062	0.00080	0.03536	0.01074	184.116	0.12482	0.00506	31.5220	0.01524
Columbia- Lawson																				
CL-1	5.68	1.45	357	18.52	367	0.32654	<0.00129*	5.72470	0.59448	1983.62	0.01150	0.00362	0.02362	0.00350	423.830	55.6389	0.11216	0.09057	22.1080	0.76375
CL-2	8.22	0.65	235	16.62	105	0.32580	<0.00129*	4.24972	0.55702	1194.03	0.00054	0.05311	0.02901	0.01258	206.596	37.3582	0.35737	0.06788	13.4730	0.00038
CL-3	9.66	0.15	122	32.05	274	7.22486	<0.00129*	2.30789	0.67126	447.798	0.00008	0.10323	0.05517	0.00499	0.45516	24.2800	0.33538	0.05136	6.44654	<0.00014*
CL-4	11.81	-0.10	53	56.32	101	22.8922	<0.00129*	1.03537	0.25390	59.7773	<0.00002*	0.08283	0.22583	0.01047	<0.00128*	17.4140	0.60047	0.01805	1.36934	<0.00014*
Columbia- Kamm																				
CK-1	5.41	1.53	411	4.51	337	0.78965	<0.00129*	6.03890	0.61312	2114.58	0.01268	0.01303	0.04210	0.00492	457.078	65.1146	0.20357	0.09580	25.5910	0.39597
CK-2	7.81	0.80	303	5.80	394	0.25090	<0.00129*	4.69584	0.47622	1379.30	0.00064	0.09768	0.01919	0.03980	245.821	41.5318	0.22796	0.07446	17.2563	<0.00014*
CK-3	10.01	0.22	182	7.57	217	10.6005	<0.00129*	2.82813	1.12385	582.354	0.00008	0.13925	0.02624	0.00843	0.18853	28.8102	0.24341	0.04876	9.75934	<0.00014*
CK-4	11.86	-0.50	68	7.14	51	22.6979	<0.00129*	0.93205	0.70811	77.8992	<0.00002*	0.09891	0.03610	<0.00043*	<0.00128*	20.2638	0.24776	0.00795	2.76961	0.00477
Columbia- Red Wing																				
CR-1	6.18	2.15	237	3.02	414	0.22400	<0.00129*	6.16850	1.09420	2644.43	0.01281	0.01871	0.03067	0.00154	635.180	77.7264	0.17650	0.10520	24.4970	0.30710
CR-2	8.23	0.65	187	2.97	401	0.83643	<0.00129*	4.71395	0.57942	1181.50	0.00036	0.14903	0.02121	<0.00043*	183.574	45.6236	0.16781	0.07967	14.4980	<0.00014*
CR-3	10.53	0.10	93	2.82	110	33.2744	<0.00129*	0.77367	2.27647	304.960	<0.00002*	0.14862	0.03129	0.00776	0.01631	31.8584	0.18582	0.02481	8.47177	0.01978
CR-4	11.97	-0.05	-43	2.58	33	28.8740	<0.00129*	0.63789	2.10481	104.552	<0.00002*	0.11579	0.03257	<0.00043*	<0.00128*	28.1994	0.18607	0.00521	5.28033	<0.00014*
Columbia- Mn Rd																				
CM-1	5.80	2.50	324	2.24	399	0.47827	<0.00129*	6.41241	0.71803	2830.49	0.01575	0.02285	0.04426	0.00702	704.966	80.6117	0.08117	0.10900	25.5730	0.70718
CM-2	8.69	0.50	177	2.82	414	0.69333	<0.00129*	4.15857	0.87645	1097.35	0.00021	0.12649	0.01748	<0.00043*	80.3512	38.6305	0.27063	0.07374	13.2223	0.00041
CM-3	10.71	0.15	117	2.49	189	6.32938	<0.00129*	2.18814	1.36733	438.70	<0.00002*	0.12711	0.04563	<0.00043*	0.10015	29.0837	0.11167	0.04292	8.74917	0.00300
CM-4	11.71	0.00	14	2.26	65	11.5247	<0.00129*	0.98205	0.60933	104.59	<0.00002*	0.10129	0.01692	<0.00043*	0.00410	22.0808	0.11736	0.00769	3.61359	0.21093
Columbia- Sand																				
CS-1	5.76	1.35	259	3.14	260	2.33288	<0.00129*	3.91076	0.87316	1990.43	0.01363	<0.00022*	0.16244	0.91550	339.652	73.5110	0.36588	0.06806	27.8970	1.27747
CS-2	6.27	1.28	223	2.11	285	0.08283	<0.00129*	3.43717	0.71554	1950.32	0.00978	<0.00022*	0.04587	0.14655	328.604	71.0017	0.31476	0.07757	26.9920	0.71699
CS-3	9.30	0.40	211	0.87	81	36.4952	<0.00129*	1.96274	2.34233	1005.39	0.00027	0.20458	0.01240	<0.00043*	0.66287	53.2372	0.32816	0.09039	21.6720	<0.00014*
CS-4	12.08	0.00	92	0.84	7	27.2688	<0.00129*	1.19924	2.30368	183.254	<0.00002*	0.01521	0.00775	0.00572	0.00245	44.6173	0.30050	0.00311	14.6725	<0.00014*

Note: * Concentration below method detection limit.

APPENDIX E

ADDITIONAL SOLUBILITY CONSTANTS OF ARSENIC AND SELENIUM SPECIES INCLUDED IN MINTEQA2 DATABASE

Expressing the Reaction in Terms of MINTEQA2 Components

All reactions in MINTEQA2 are written as formation reactions from the MINTEQA2 components. Solid and dissolved reactions obtained from literatures and their associated thermodynamic constants may need to be added or subtracted from other reactions as required to reformulate the reaction in terms of MINTEQA2 components.

The component H₃AsO₄ is used in the reactions in MINTEQA2 for arsenate and HSeO₃⁻ for selenite. Therefore, the reactions containing other formulas of arsenate and selenite obtained from literatures are needed to reformulate.

An example is the species CaAsO₄ given in Whiting (1992) by the reaction:

$$AsO_4^{3-} + Ca^{2+} = CaAsO_4^{-}$$
 log K = 6.22

This reaction cannot be used in MINTEQA2 because AsO_4^{3-} is not a MINTEQA2 component. To reformulate the reaction for MINTEQA2, the reaction for the formation of H_3AsO_4 from the components AsO_4^{3-} and H^+ must be added to this reaction:

$$AsO_4^{3-} + Ca^{2+} = CaAsO_4^{-}$$
 log K = 6.22 (1)

$$H_3AsO_4 = AsO_4^{3-} + 3H^+ \log K = -20.7$$
 (2)

$$Ca^{2+} + H_3AsO_4 = CaAsO_4$$
 log K = -14.48 (3)

The final reaction (3) and its associated thermodynamic constants are now correctly expressed in term of MINTEQA2 components and are appropriate form for the MINTEQA2 thermodynamic database. Other formula of selenite is required to reformulate to HSeO₃⁻ and its thermodynamic constants are needed to recalculate in the same manner as arsenate.

The following reactions and associated equilibrium constants are obtained from MINTEQA2 database and used to reformulate arsenate and selenite/selenate and their equilibrium constants obtained from literatures.

For arsenate:

$$H_3AsO_4 = AsO_4^{3-} + 3H^+$$
 log K = -20.7

$$H_3AsO_4 = HAsO_4^{2-} + 2H^+$$
 log K = -9.2

$$H_3AsO_4 = H_2AsO_4 + H^+$$
 log K = -2.24

For selenite:

$$HSeO_3^- = SeO_3^{2-} + H^+$$
 log K = -8.4

For selenate:

$$SeO_4^{2-} + H^+ = HSeO_4^-$$
 log K = 1.7

.

Table E-1 Reaction and equilibrium constant (log K) for arsenate obtained from literatures.

Element Species	Reaction	log K	Source
As(V) as arsenate (soluble)			
CaAsO ₄	$Ca^{2+} + AsO_4^{3-} = CaAsO_4^{-}$	6.22	Whiting (1992) ¹
CaHAsO ₄ ⁰	$Ca^{2+} + HAsO_4^{2-} = CaHAsO_4^{0}$	2.69	Whiting (1992) ¹
CaH ₂ AsO ₄ ⁺	$Ca^{2+} + H_2AsO_4^- = CaH_2AsO_4^+$	1.06	Whiting (1992) ¹
FeAsO ₄ ⁰	$Fe^{3+} + AsO_4^{3-} = FeAsO_4^0$	18.9	Whiting (1992) ¹
FeHAsO ₄ ⁺	$Fe^{3+} + HAsO_4^{2-} = FeHAsO_4^+$	6.45	Whiting (1992) ¹
FeH ₂ AsO ₄ ²⁺	$Fe^{3+} + H_2AsO_4^{-} = FeH_2AsO_4^{2+}$	4.04	Whiting (1992) ¹
AlAsO ₄ ⁰	$Al^{3+} + AsO_4^{3-} = AlAsO_4^{0}$	18.9	Whiting (1992) ¹
AlHAsO ₄ ⁺	$Al^{3+} + HAsO_4^{2-} = AIHAsO_4^+$	6.45	Whiting (1992) ¹
AlH ₂ AsO ₄ ²⁺	$AI^{3+} + H_2AsO4^- = AIH_2AsO_4^{2+}$	4.04	Whiting (1992) ¹
MgAsO ₄ -	$Mg^{2+} + AsO_4^{3-} = MgAsO_4^{-}$	6.34	Whiting (1992) ¹
MgHAsO ₄ ⁰	$Mg^{2+} + HAsO_4^{2-} = MgHAsO_4^0$	2.86	Whiting (1992) ¹
MgH ₂ AsO ₄ ⁺	$Mg^{2+} + H_2AsO_4^- = MgH_2AsO_4^+$	1.52	Whiting (1992) ¹
As(V) as arsenate (solid)			
CaNaAsO ₄ .7.5H ₂ O	$Ca^{2+}+Na^{+}+AsO_{4}^{3-}+7.5H_{2}O = CaNaAsO_{4}.7.5H_{2}O$	9.08	Raposo et al. (2004) ²
Ca ₅ (AsO4) ₃ (OH)	$5Ca^{2+} + 3AsO_4^{3-} + OH^{-} = Ca_5(AsO_4)_3(OH)$	40.12	Zhu et al. (2005) ²
Ca ₄ (OH) ₂ (AsO ₄) ₂ .4H ₂ O	$4Ca^{2+} + 2AsO_4^{3-} + 2OH + 4H_2O =$ $Ca_4(OH)_2(AsO_4)_2.4H_2O$	27.49	Zhu et al. (2005) ²
$Mg_3(AsO_4)_2$	$3Mg^{2+} + 2AsO_4^{3-} = Mg_3(AsO_4)_2$	21.09	Lee and Nriagu (2007)
FeAsO ₄	$Fe^{3+} + AsO_4^{3-} = FeAsO_4$	20.46	Lee and Nriagu (2007)
Cd ₃ (AsO4) ₂	$3Cd^{2+} + 2AsO_4^{3-} = Cd_3(AsO_4)_2$	33.29	Lee and Nriagu (2007)
Cu ₃ (AsO4) ₂	$3Cu^{2+} + 2AsO_4^{3-} = Cu_3(AsO_4)_2$	35.63	Lee and Nriagu (2007)

Note: 1cited in Cornelis et al. (2008b), 2cited in Cornelis et al. (2008a), 3cited in Se'by et al. (2001).

Table E-2 Reaction and equilibrium constant (log K) for arsenate corrected for MINTEQA2 database.

Element Species	Reaction	log K	Based on Source
As(V) as arsenate (soluble)			
CaAsO ₄	$Ca^{2+} + H_3AsO_4 = CaAsO_4^- + 3H^+$	-14.48	Whiting (1992) ¹
CaHAsO ₄ ⁰	$Ca^{2+} + H_3AsO_4 = CaHAsO_4^0 + 2H^+$	-6.51	Whiting (1992) ¹
CaH ₂ AsO ₄ ⁺	$Ca^{2+} + H_3AsO_4 = CaH_2AsO_4 + H^+$	-1.18	Whiting (1992) ¹
FeAsO ₄ ⁰	$Fe^{3+} + H_3AsO_4 = FeAsO_4^0 + 3H^+$	-1.80	Whiting (1992) ¹
FeHAsO ₄ ⁺	$Fe^{3+} + H_3AsO_4 = FeHAsO_4^+ + 2H^+$	-2.75	Whiting (1992) ¹
FeH ₂ AsO ₄ ²⁺	$Fe^{3+} + H_3AsO_4 = FeH_2AsO_4^{2+} + H^+$	1.80	Whiting (1992) ¹
AlAsO ₄ ⁰	$AI^{3+} + H_3AsO_4 = AIAsO_4^0 + 3H^+$	-1.80	Whiting (1992) ¹
AlHAsO ₄ ⁺	$AI^{3+} + H_3AsO_4 = AIHAsO_4^+ + 2H^+$	-2.75	Whiting (1992) ¹
AlH ₂ AsO ₄ ²⁺	$AI^{3+} + H_3AsO_4 = AIH_2AsO_4^{2+} + H^+$	1.80	Whiting (1992) ¹
MgAsO ₄ -	$Mg^{2+} + H_3AsO_4 = MgAsO_4 + 3H^+$	-14.36	Whiting (1992) ¹
MgHAsO ₄ ⁰	$Mg^{2+} + H_3AsO_4 = MgHAsO_4^0 + 2H^+$	-6.34	Whiting (1992) ¹
MgH ₂ AsO ₄ ⁺	$Mg^{2+} + H_3AsO_4 = MgH_2AsO_4^+ + H^+$	-0.72	Whiting (1992) ¹
As(V) as arsenate (solid)			
CaNaAsO ₄ .7.5H ₂ O	$Ca^{2+}+Na^{+}+ H_3AsO_4 +7.5H_2O =$ $CaNaAsO_4.7.5H_2O + 3H^{+}$	-11.62	Raposo et al. (2004) ²
Ca ₅ (AsO4) ₃ (OH)	$5Ca^{2+} + 3H_3AsO_4 + H_2O = Ca_5(AsO_4)_3(OH) + 10H^+$	-35.98	Zhu et al. (2005) ²
Ca ₄ (OH) ₂ (AsO ₄) ₂ .4H ₂ O	$4Ca^{2+} + 2H_3AsO_4 + 6H_2O =$ $Ca_4(OH)_2(AsO_4)_2.4H_2O + 8H^+$	-41.90	Zhu et al. (2005) ²
Mg ₃ (AsO ₄) ₂	$3Mg^{2+} + 2H_3AsO_4 = Mg_3(AsO_4)_2 + 6H^+$	-20.31	Lee and Nriagu (2007)
FeAsO ₄	$Fe^{3+} + H_3AsO_4 = FeAsO_4 + 3H^+$	-0.24	Lee and Nriagu (2007)
Cd ₃ (AsO4) ₂	$3Cd^{2+} + 2H_3AsO_4 = Cd_3(AsO_4)_2 + 6H^+$	-8.11	Lee and Nriagu (2007)
Cu ₃ (AsO4) ₂	$3Cu^{2+} + 2H_3AsO_4 = Cu_3(AsO_4)_2 + 6H^+$	-5.77	Lee and Nriagu (2007)

Note: ¹cited in Cornelis et al. (2008b), ²cited in Cornelis et al. (2008a), ³cited in Se'by et al. (2001).

Table E-3 Reaction and equilibrium constant (log K) for selenite and selenate obtained from literatures.

Element Species	Reaction	log K	Source
SelV as selenite (soluble)			
CaSeO ₃ ⁰	$Ca^{2+} + SeO_3^{2-} = CaSeO_3^{0}$	3.17	Liu and Narasimhan (1994) ³
CdSeO ₃ ⁰	$Cd^{2+} + SeO_3^{2-} = CdSeO_3^{0}$	-0.08	Elrashidi et al. (1987) ³
CuSeO ₃ ⁰	$Cu^{2+} + SeO_3^{2-} = CuSeO_3^{0}$	-0.02	Elrashidi et al. (1987) ³
FeSeO ₃ ⁺	$Fe^{3+} + SeO_3^{2-} = FeSeO_3^{+}$	11.15	Rai et al. (1995) ³
MgSeO ₃ ⁰	$Mg^{2+} + SeO_3^{2-} = MgSeO_3^{0}$	2.87	Liu and Narasimhan (1994) ³
Na ₂ SeO ₃ ⁰	$2\text{Na}^+ + \text{SeO}_3^{2^-} = \text{Na}_2\text{SeO}_3^{0}$	0.02	Elrashidi et al. (1987) ³
ZnSeO ₃ ⁰	$Zn^{2+} + SeO_3^{2-} = ZnSeO_3^{0}$	-0.06	Elrashidi et al. (1987) ³
SelV as selenite (solid)			
$Al_2(SeO_3)_3$	$2AI^{3+} + 3SeO_3^{2-} = AI_2(SeO_3)_3$	32.47	Essington (1988) ³
CaSeO ₃	$Ca^{2+} + SeO_3^{2-} = CaSeO_3$	7.65	Essington (1988) ³
CaSeO ₃ .H ₂ O	$Ca^{2+} + SeO_3^{2-} + H_2O = CaSeO_3.H_2O$	6.84	Baur and Johnson (2003) ²
CdSeO ₃	$Cd^{2+} + SeO_3^{2-} = CdSeO_3$	8.84	Elrashidi et al. (1987) ³
CuSeO ₃	$Cu^{2+} + SeO_3^{2-} = CuSeO_3$	8.42	Feroci et al. (1997) ³
Fe ₂ (SeO ₃) ₃	$2Fe^{3+} + 3SeO_3^{2-} = Fe_2SeO_3$	41.58	Rai et al. (1995) ³
Fe ₂ (SeO ₃) ₃ .6H ₂ O	$2Fe^{3+} + 3SeO_3^{2-} + 6H_2O = Fe_2(SeO_3)_3.6H_2O$	13.90	Elrashidi et al. (1987) ³
MgSeO ₃	$Mg^{2+} + SeO_3^{2-} = MgSeO_3$	7.56	Sharmasarkar et al. (1996) ³
Na ₂ SeO ₃	$2\text{Na}^{+} + \text{SeO}_{3}^{2^{-}} = \text{Na}_{2}\text{SeO}_{3}$	3.51	Essington (1988) ³
ZnSeO ₃	$Zn^{2+} + SeO_3^{2-} = ZnSeO_3$	10.26	Essington (1988) ³
ZnSeO ₃ .H ₂ O	$Zn^{2+} + SeO_3^{2-} + H_2O = ZnSeO_3.H_2O$	7.70	Sharmasarkar et al. (1996) ³
SeVI as selenate (soluble)			
H ₂ SeO ₄	$HSeO_4^- + H^+ = H_2SeO_4$	-2.01	Se´by et al. (2001)
CaSeO ₄ ⁰	$Ca^{2+} + SeO_4^{2-} = CaSeO_4^{0}$	2.00	Parker et al. (1997) ³
MgSeO ₄ ⁰	$Mg^{2+} + SeO_4^{2-} = MgSeO_4^{0}$	2.20	Parker et al. (1997) ³
Na ₂ SeO ₄ ⁰	$2\text{Na}^+ + \text{SeO}_4^{2^-} = \text{Na}_2\text{SeO}_4^{0}$	0.02	Elrashidi et al. (1987) ³
NaHSeO ₄ ⁰	$Na^+ + HSeO_4^- = NaHSeO_4^0$	0.01	Elrashidi et al. (1987) ³
SeVI as selenate (solid)			
$Al_2(SeO_4)_3$	$2AI^{3+} + 3SeO_4^{2-} = AI_2(SeO_4)_3$	21.46	Essington (1988) ³
CaSeO ₄	$Ca^{2+} + SeO_4^{2-} = CaSeO_4$	4.77	Essington (1988) ³
CuSeO ₄	$Cu^{2+} + SeO_4^{2-} = CuSeO_4$	7.05	Essington (1988) ³
Fe ₂ (SeO ₄) ₃	$2Fe^{3+} + 3SeO_4^{2-} = Fe_2(SeO_4)_3$	23.19	Essington (1988) ³
MgSeO ₄	$Mg^{2+} + SeO_4^{2-} = MgSeO_4$	5.78	Essington (1988) ³
ZnSeO ₄	$Zn^{2+} + SeO_4^{2-} = ZnSeO_4$	6.73	Essington (1988) ³

Note: ¹cited in Cornelis et al. (2008b), ²cited in Cornelis et al. (2008a), ³cited in Se'by et al. (2001).

Table E-4 Reaction and equilibrium constant (log K) for selenite and selenate corrected for MINTEQA2 database.

Element Species	Reaction	log K	Based on Source
SelV as selenite			
(soluble) CaSeO ₃ ⁰	$Ca^{2+} + HSeO_3^- = CaSeO_3^0 + H^+$	-5.23	Liu and Narasimhan (1994) ³
CdSeO ₃ ⁰	$Cd^{2+} + HSeO_3^- = CdSeO_3^0 + H^+$	-8.48	Elrashidi et al. (1987) ³
CuSeO ₃ ⁰	$Cu^{2+} + HSeO_3^- = CuSeO_3^0 + H^+$	-8.42	Elrashidi et al. (1987) ³
FeSeO ₃ ⁺	Fe ³⁺ + HSeO ₃ ⁻ = FeSeO ₃ ⁺ + H ⁺	2.75	Rai et al. (1995) ³
MgSeO ₃ ⁰	$Mg^{2+} + HSeO_3^- = MgSeO_3^0 + H^+$	-5.53	Liu and Narasimhan (1994) ³
Na ₂ SeO ₃ ⁰	2Na ⁺ + HSeO ₃ ⁻ = Na ₂ SeO ₃ ⁰ + H ⁺	-8.38	Elrashidi et al. (1987) ³
ZnSeO ₃ ⁰	$Zn^{2+} + HSeO_3^- = ZnSeO_3^0 + H^+$	-8.46	Elrashidi et al. (1987) ³
SelV as selenite	211 1110003 - 2110003 111	0.10	Endomar et al. (1867)
(solid)			
$Al_2(SeO_3)_3$	$2AI^{3+} + 3HSeO_3^{-} = AI_2(SeO_3)_3 + 3H^{+}$	7.27	Essington (1988) ³
CaSeO ₃	$Ca^{2+} + HSeO_3^- = CaSeO_3 + H^+$	-0.75	Essington (1988) ³
CaSeO ₃ .H ₂ O	$Ca^{2+} + HSeO_3^- + H_2O = CaSeO_3.H_2O + H^+$	-1.56	Baur and Johnson (2003) ²
CdSeO ₃	$Cd^{2+} + HSeO_3 = CdSeO_3 + H^+$	0.44	Elrashidi et al. (1987) ³
CuSeO ₃	$Cu^{2+} + HSeO_3^- = CuSeO_3 + H^+$	0.02	Feroci et al. (1997) ³
Fe ₂ (SeO ₃) ₃	$2Fe^{3+} + 3HSeO_3^- = Fe_2SeO_3 + 3H^+$	16.38	Rai et al. (1995) ³
Fe ₂ (SeO ₃) ₃ .6H ₂ O	$2Fe^{3+} + 3HSeO_3^- + 6H_2O = Fe_2(SeO_3)_3.6H_2O + 3H^+$	-11.30	Elrashidi et al. (1987) ³
MgSeO ₃	$Mg^{2+} + HSeO_3^- = MgSeO_3 + H^+$	-0.84	Sharmasarkar et al. (1996) ³
Na ₂ SeO ₃	$2Na^{+} + HSeO_{3}^{-} = Na_{2}SeO_{3} + H^{+}$	-4.89	Essington (1988) ³
ZnSeO ₃	$Zn^{2+} + HSeO_3 = ZnSeO_3 + H^+$	1.86	Essington (1988) ³
ZnSeO ₃ .H ₂ O	$Zn^{2+} + HSeO_3 + H_2O = ZnSeO_3.H_2O + H^+$	-0.70	Sharmasarkar et al. (1996) ³
SeVI as selenate (soluble)			
H ₂ SeO ₄	$HSeO_4^- + H^+ = H_2SeO_4 + H^+$	-2.01	Se'by et al. (2001)
CaSeO ₄ ⁰	$Ca^{2+} + SeO_4^{2-} = CaSeO_4^{0} + H^+$	2.00	Parker et al. (1997) ³
MgSeO ₄ ⁰	$Mg^{2+} + SeO_4^{2-} = MgSeO_4^0 + H^+$	2.20	Parker et al. (1997) ³
Na ₂ SeO ₄ ⁰	$2Na^{+} + SeO_{4}^{2-} = Na_{2}SeO_{4}^{0} + H^{+}$	0.02	Elrashidi et al. (1987) ³
NaHSeO ₄ ⁰	$Na^{+} + SeO_{4}^{2^{-}} = NaHSeO_{4}^{0} + H^{+}$	1.71	Elrashidi et al. (1987) ³
SeVI as selenate (solid)			
Al ₂ (SeO ₄) ₃	$2AI^{3+} + 3SeO_4^{2-} = AI_2(SeO_4)_3 + H^+$	21.46	Essington (1988) ³
CaSeO ₄	$Ca^{2+} + SeO_4^{2-} = CaSeO_4 + H^+$	4.77	Essington (1988) ³
CuSeO ₄	$Cu^{2+} + SeO_4^{2-} = CuSeO_4 + H^+$	7.05	Essington (1988) ³
Fe ₂ (SeO ₄) ₃	$2Fe^{3+} + 3SeO_4^2 = Fe_2(SeO_4)_3 + H^+$	23.19	Essington (1988) ³
MgSeO ₄	$Mg^{2+} + SeO_4^{2-} = MgSeO_4 + H^+$	5.78	Essington (1988) ³
ZnSeO ₄	$Zn^{2+} + SeO_4^{2-} = ZnSeO_4 + H^+$	6.73	Essington (1988) ³

Note: ¹cited in Cornelis et al. (2008b), ²cited in Cornelis et al. (2008a), ³cited in Se'by et al. (2001).

APPENDIX F

CALCULATIONS AND EQUATIONS USED IN MINTEQA2 TO DETERMINE SPECIATION AND SATURATION INDEX

Element Speciation Calculation

When the equilibrium E_h and redox couple are specified as equilibrium constraints, mass is shifted from one member of the redox couple to the other in such a way as to cause their activity ratio to honor the Nernst equation at equilibrium (Allison et al. 1991).

$$E_h(\text{volt}) = E^o + \frac{2.303RT}{nF} \log \left[\frac{a_{Ox}}{a_{\text{Re } d}} \right]$$

where R = 0.001987 kcal/mol; T is absolute temperature; F, the Faraday constant, is 23.061 kcal/volt g eq, a_{Ox} is chemical activity of oxidized state, and a_{Red} is chemical activity reduced state for the half-reaction written as a reduction reaction:

$$A + B + ne^{-} = C + D$$

oxidized state reduced state

At 25°C, the term 2.303RT/F is 0.05916 volts, which is known as the Nernst factor.

For example, if Fe^{2+} and Fe^{3+} are selected as components, the E_h is specified, and the redox couple $Fe^{3+} + e^- = Fe^{2+}$ is specified as an equilibrium constraint. MINTEQA2 will calculate the amount or iron in each of the two oxidation states corresponding to the specified equilibrium E_h .

Chemical Activity Calculation

In this study, the Davies equation was selected to estimate activity coefficient for ionic species to take account for non-ideal effects in solution. The Davies equation as implemented in MINTEQA2 is:

$$\log \gamma_i = -Az_i^2 \frac{\left(\sqrt{I} - 0.24I\right)}{1 + \sqrt{I}}$$

where γ_i = activity coefficient, A = constant, z_i = charge on each species i, I = solution ionic strength.

The ionic strength (I) is calculated from

$$I_{i=1}^{m} = \frac{1}{2} \sum z_{i}^{2} C_{i}$$

where C_i = concentration of ion species I, m = number of charged species present in the solution, and z_i = charge on species i.

For any particular species I, the concentration of species I, $[S_i]$, is related to the activity $\{S_i\}$ by the activity coefficient, γ_I :

$${S_i} = \gamma [S_i]$$

Saturation Index calculation

The saturation index for a mineral is defined as

$$SI = \log \frac{(IAP)}{K_{sp}}$$

where K_{sp} is solubility product for mineral (calculated from theoretical thermodynamic data) and IAP is ion activity product (calculated from the activities dissolved mineral constituents).

If the saturation index is positive, the solution is supersaturated/ oversaturated with respect to that mineral, and precipitation of the mineral is likely to occur. If the saturation index is negative, the solution is undersaturated with respect to the mineral, and dissolution of the mineral is likely to occur. The solution is in equilibrium with the mineral when the saturation index is zero (IAP = K_{sp}) (Allison et al. 1991).

APPENDIX G

SPECIATION OF ARSENIC, CHROMIUM, COPPER, IRON, AND SENENIUM CALCULATED USING MINTEQA2

Table G-1. Speciation of As, Cr, Cu, Fe and Se calculated using MINTEQA2: Dewey.

,	cation of As, Cr, Cu, Fe and Se calculated using MINTEQA2: Dewey. Concentration (mol/L)					
Species in Solution	D-1	D-2	D-3	D-4		
·	pH 5.81, Eh 290	pH 7.95, Eh 182	pH 10.25, Eh 75	pH 12.25, Eh -31		
H ⁺	1.55E-06	1.12E-08	5.69E-11	6.24E-13		
H ₃ AsO ₄	4.31E-12	2.74E-14	3.33E-18	2.70E-22		
H ₃ AsO ₃	1.28E-14	1.91E-17	2.42E-22	7.54E-27		
Cr(OH) ₂ ⁺	1.07E-08	7.43E-09	7.66E-10	1.13E-13		
CrO ₄ ²⁻	1.67E-26	2.68E-19	6.71E-12	5.49E-09		
Cu ⁺	4.86E-09	3.47E-09	9.43E-11	5.61E-16		
Cu ²⁺	7.97E-07	8.49E-09	3.69E-12	4.67E-19		
Fe ²⁺	1.27E-07	1.36E-09	8.06E-14	2.11E-20		
Fe ³⁺	9.50E-16	1.52E-19	1.47E-25	9.81E-34		
HSeO ₃	3.36E-07	2.12E-07	1.34E-08	1.40E-11		
SeO ₄ ²⁻	2.85E-16	1.06E-13	1.32E-11	4.72E-12		
-ICrO ₄	8.33E-26	9.69E-21	1.18E-15	7.33E-15		
H ₂ CrO ₄ (aq)	1.04E-31	8.80E-29	5.32E-26	3.01E-27		
Cr ₂ O ₇ ²⁻	0.00E+00	3.26E-39	4.95E-29	2.29E-27		
FeAsO ₄	1.72E-11	4.61E-11	3.94E-14	9.33E-21		
FeHAsO ₄ ⁺	2.99E-18	5.80E-20	2.51E-25	6.54E-34		
FeH ₂ AsO ₄ ²⁺	1.65E-19	2.32E-23	5.19E-31	1.78E-41		
CuSeO ₃	6.51E-16	6.05E-16	3.16E-18	2.63E-26		
FeSeO ₃ ⁺	1.14E-13	1.59E-15	1.78E-20	5.42E-30		
Cr ³⁺	9.69E-11	3.50E-15	9.83E-21	3.02E-28		
DH.	6.51E-09	8.99E-07	1.81E-04			
CuOH ⁺				1.99E-02		
	1.63E-08	2.40E-08	2.02E-09	1.94E-14		
Cu(OH) ₂ (aq)	2.11E-11	4.29E-09	7.13E-08	6.24E-11		
Cu(OH) ₃ -	2.82E-16	7.91E-12	2.65E-08	2.55E-09		
Cu(OH) ₄ ²⁻	1.45E-23	5.61E-17	3.87E-11	4.90E-10		
Cu ₂ (OH) ₂ ²⁺	1.15E-11	2.49E-11	1.80E-13	2.00E-23		
FeOH ⁺	3.27E-11	4.84E-11	5.55E-13	1.10E-17		
Fe(OH) ₂ (aq)	1.68E-16	3.44E-14	7.81E-14	1.41E-16		
Fe(OH) ₃	3.47E-19	9.78E-15	4.47E-12	8.87E-13		
FeOH ²⁺	3.95E-12	8.73E-14	1.61E-17	6.77E-24		
Fe(OH) ₂ ⁺	9.93E-09	3.04E-08	1.08E-09	3.46E-14		
Fe(OH) ₃ (aq)	6.92E-11	2.92E-08	2.05E-07	5.99E-10		
Fe(OH) ₄	4.20E-14	2.45E-09	3.46E-06	1.11E-06		
Fe2(OH) ₂ ⁴⁺	5.25E-22	2.55E-25	9.34E-33	2.80E-45		
Fe3(OH) ₄ ⁵⁺	7.66E-29	1.13E-31	1.60E-40	0.00E+00		
Cr(OH) ²⁺	1.37E-08	6.83E-11	3.64E-14	7.07E-20		
Cr(OH)₃ (aq)	2.62E-11	2.50E-09	5.09E-08	6.84E-10		
Cr(OH) ₄	6.78E-15	8.95E-11	3.67E-07	5.42E-07		
CrO ₂	8.04E-15	1.06E-10	4.35E-07	6.42E-07		
SeO ₃ ²⁻	8.69E-10	7.54E-08	9.83E-07	1.35E-07		
H ₂ SeO ₃ (aq)	2.22E-10	1.01E-12	3.18E-16	3.02E-21		
FeHSeO ₃ ²⁺	8.34E-19	8.42E-23	4.86E-30	1.95E-41		
ISeO₄⁻	2.20E-20	5.91E-20	3.59E-20	9.77E-23		
\sO ₃ ³ ·	6.34E-32	2.47E-28	2.72E-26	1.94E-24		
HAsO ₃ ²⁻	2.52E-24	7.14E-23	3.75E-23	1.69E-23		
H ₂ AsO ₃	4.26E-18	8.75E-19	2.24E-21	7.65E-24		
H ₄ AsO ₃ ⁺	9.87E-21	1.06E-25	6.83E-33	2.34E-39		
AsO ₄ ³⁻	2.36E-15	3.91E-11	4.14E-08	7.69E-06		
HAsO ₄ ²⁻	1.14E-09	1.38E-07	6.95E-07	8.16E-07		
H ₂ AsO ₄ ⁻	1.60E-08	1.41E-08	3.45E-10	3.07E-12		

Table G-2. Speciation of As, Cr, Cu, Fe and Se calculated using MINTEQA2: Dewey-Lawson.

Laws	UII.	0	(m e /)	
		Concentration	(mol/L)	
Species in Solution	DL-1	DL-2	DL-3	DL-4
1.1+	pH 5.36, Eh 279	pH 7.89, Eh 230	pH 9.66, Eh 151	pH 12.57, Eh 58
H ⁺	4.37E-06	1.29E-08	2.20E-10	3.11E-13
H ₃ AsO ₄	3.06E-11	2.01E-14	1.65E-17	4.56E-24
H ₃ AsO ₃	1.71E-12	4.41E-19	4.89E-23	2.86E-32
Cr(OH) ₂ ⁺	9.23E-10	3.25E-09	4.92E-11	2.90E-20
CrO ₄ ²⁻	7.94E-31	1.38E-17	8.76E-13	4.30E-09
Cu ²⁺	1.20E-09	1.08E-09	7.66E-11	2.98E-15
Fe ²⁺	1.28E-07 2.67E-07	1.70E-08	5.69E-11	8.94E-17
Fe ³⁺		7.92E-10	5.83E-14	2.67E-23
	1.31E-15	5.71E-19	1.99E-24	4.85E-35
HSeO ₃ ⁻ SeO ₄ ² -	5.87E-07	1.72E-07	6.51E-09	7.73E-12
	9.46E-18	2.37E-12	3.97E-11	2.73E-08
HCrO ₄	1.12E-29	5.75E-19	6.09E-16	2.44E-15
H_2CrO_4 (aq) $Cr_2O_7^{2-}$	3.94E-35	6.00E-27	1.07E-25	4.59E-28 2.74E-28
	0.00E+00	1.15E-35	1.30E-29	
FeAsO ₄	7.47E-12	8.42E-11	4.71E-14	4.95E-23
FeHAsO ₄ ⁺	3.66E-18	1.22E-19	1.16E-24	1.73E-36
FeH ₂ AsO ₄ ²⁺	5.71E-19	5.58E-23	9.19E-30	2.52E-44
CuSeO ₃	6.47E-17	8.58E-16	6.25E-18	4.75E-24
FeSeO ₃ ⁺ Cr ³⁺	9.69E-14	4.24E-15	3.16E-20	2.16E-31 2.45E-35
OH ⁻	6.63E-11 2.31E-09	2.02E-15	9.13E-21	
		7.83E-07	4.63E-05	4.32E-02
CuOH ⁺	9.27E-10	4.19E-08	8.13E-09	6.88E-12
Cu(OH) ₂ (aq)	4.26E-13	6.53E-09	7.43E-08	4.43E-08
Cu(OH) ₃ ⁻ Cu(OH) ₄ ² -	2.02E-18	1.05E-11	7.05E-09	3.94E-06
Cu ₂ (OH) ₂ ²⁺	3.69E-26	6.47E-17	2.60E-12	1.78E-06
FeOH [†]	3.72E-14 2.44E-11	7.60E-11 2.46E-11	2.89E-12 1.05E-13	2.72E-18 2.59E-20
Fe(OH) ₂ (aq)	4.46E-17	1.52E-14	3.82E-15	6.64E-19
Fe(OH) ₃	3.26E-20	3.77E-15	5.58E-14	9.10E-15
FeOH ²⁺	1.92E-12	2.87E-13	5.75E-17	5.72E-25
Fe(OH) ₂ ⁺	1.71E-09	8.69E-08	1.01E-09	5.42E-15
Fe(OH) ₃ (aq)	4.24E-12	7.29E-08	4.97E-08	1.88E-10
Fe(OH) ₄	9.12E-16	5.31E-09	2.14E-07	7.59E-07
Fe2(OH) ₂ ⁴⁺	1.25E-22	2.75E-24	1.15E-31	0.00E+00
Fe3(OH) ₄ ⁵⁺	3.14E-30	3.48E-30	1.75E-39	0.00E+00
Cr(OH) ²⁺	3.31E-09	3.43E-11	8.94E-15	9.80E-27
Cr(OH)₃ (aq)	7.98E-13	9.53E-10	8.46E-10	3.52E-16
Cr(OH) ₄	7.35E-17	2.97E-11	1.56E-09	6.08E-13
CrO ₂ -	8.70E-17	3.52E-11	1.85E-09	7.20E-13
SeO ₃ ²⁻	5.39E-10	5.33E-08	1.21E-07	1.76E-07
H ₂ SeO ₃ (aq)	1.09E-09	9.43E-13	6.04E-16	7.66E-22
FeHSeO ₃ ²⁺	2.00E-18	2.58E-22	3.31E-29	4.19E-43
HSeO ₄	2.06E-21	1.52E-18	4.28E-19	2.40E-19
AsO ₃ ³⁻	3.77E-31	3.76E-30	8.86E-29	9.64E-29
HAsO ₃ ²⁻	4.22E-23	1.25E-24	4.89E-25	3.29E-28
H ₂ AsO ₃	2.01E-16	1.76E-20	1.15E-22	6.33E-29
H ₄ AsO ₃ ⁺	3.70E-18	2.82E-27	5.33E-33	4.20E-45
AsO ₄ ³⁻	7.49E-16	1.89E-11	3.31E-09	1.70E-06
HAsO ₄ ²⁻	1.02E-09	7.66E-08	2.22E-07	7.07E-08
H ₂ AsO ₄	4.04E-08	8.97E-09	4.36E-10	1.13E-13
		5.5. E 55		

Table G-3. Speciation of As, Cr, Cu, Fe and Se calculated using MINTEQA2: Dewey-Kamm.

Nami	Kamm.					
<u>_</u>		Concentration	(mol/L)			
Species in Solution	DK-1	DK-2	DK-3	DK-4		
+	pH 6.01, Eh 350	pH 8.47, Eh 238	pH 9.55, Eh189	pH 12.61, Eh 70		
H ⁺	9.79E-07	3.39E-09	2.83E-10	2.85E-13		
H ₃ AsO ₄	2.57E-12	3.01E-16	2.24E-17	3.80E-24		
H ₃ AsO ₃	2.84E-17	2.46E-22	5.73E-24	7.79E-33		
Cr(OH) ₂ ⁺	2.38E-09	1.79E-09	7.63E-11	8.59E-21		
CrO ₄ ²⁻	6.50E-23	5.85E-14	2.50E-11	9.14E-09		
Cu ⁺	6.06E-11	6.74E-11	3.16E-12	7.70E-17		
Cu ²⁺	1.03E-07	1.46E-09	1.03E-11	3.74E-18		
Fe ²⁺	1.02E-07	1.75E-11	1.15E-14	5.74E-24		
Fe ³⁺	7.89E-15	1.73E-20	1.72E-24	1.71E-35		
HSeO ₃	3.06E-07	8.43E-08	7.41E-09	4.01E-13		
SeO ₄ ²⁻	1.10E-13	1.19E-10	4.06E-10	4.84E-09		
HCrO ₄	2.05E-22	6.39E-16	2.25E-14	4.65E-15		
H ₂ CrO ₄ (aq)	1.62E-28	1.75E-24	5.10E-24	7.92E-28		
Cr ₂ O ₇ ²⁻	1.46E-42	1.42E-29	1.77E-26	1.01E-27		
FeAsO ₄	3.40E-10	2.09E-12	2.60E-14	1.83E-23		
FeHAsO ₄ ⁺	3.74E-17	7.97E-22	8.26E-25	5.86E-37		
FeH ₂ AsO ₄ ²⁺	1.30E-18	9.63E-26	8.38E-30	8.41E-45		
CuSeO₃	1.21E-16	1.37E-16	9.98E-19	1.10E-26		
FeSeO ₃ ⁺	1.37E-12	2.39E-16	2.42E-20	4.12E-33		
Cr ³⁺	8.50E-12	7.70E-17	2.34E-20	6.31E-36		
OH ⁻	1.03E-08	2.98E-06	3.59E-05	4.76E-02		
CuOH⁺	3.33E-09	1.36E-08	1.14E-09	3.11E-13		
Cu(OH) ₂ (aq)	6.84E-12	8.07E-09	8.09E-09	2.18E-09		
Cu(OH)3	1.45E-16	4.93E-11	5.96E-10	2.14E-07		
Cu(OH) ₄ ²⁻	1.18E-23	1.16E-15	1.70E-13	1.08E-07		
Cu ₂ (OH) ₂ ²⁺	4.80E-13	8.05E-12	5.67E-14	5.61E-21		
FeOH⁺	4.17E-11	2.06E-12	1.61E-14	6.00E-21		
Fe(OH) ₂ (aq)	3.41E-16	4.86E-15	4.55E-16	1.68E-19		
Fe(OH) ₃	1.11E-18	4.57E-15	5.16E-15	2.54E-15		
FeOH ²⁺	5.21E-11	3.29E-14	3.86E-17	2.15E-25		
Fe(OH) ₂ ⁺	2.08E-07	3.79E-08	5.28E-10	2.20E-15		
Fe(OH) ₃ (aq)	2.30E-09	1.21E-07	2.02E-08	8.30E-11		
Fe(OH) ₄	2.21E-12	3.34E-08	6.74E-08	3.70E-07		
Fe2(OH) ₂ ⁴⁺	9.09E-20	3.63E-26	5.13E-32	0.00E+00		
Fe3(OH) ₄ ⁵⁺	2.76E-25	2.01E-32	4.08E-40	0.00E+00		
Cr(OH) ²⁺	1.90E-09	4.97E-12	1.78E-14	2.69E-27		
Cr(OH)₃ (aq)	9.19E-12	1.99E-09	1.02E-09	1.13E-16		
Cr(OH) ₄	3.78E-15	2.36E-10	1.46E-09	2.16E-13		
CrO ₂	4.47E-15	2.80E-10	1.73E-09	2.56E-13		
SeO ₃ ²⁻	1.25E-09	9.96E-08	1.06E-07	1.02E-08		
H ₂ SeO ₃ (aq)	1.27E-10	1.22E-13	8.86E-16	3.60E-23		
FeHSeO ₃ ²⁺	6.32E-18	3.82E-24	3.26E-29	7.01E-45		
HSeO ₄	5.39E-18	2.01E-17	5.64E-18	3.81E-20		
AsO ₃ ³⁻	5.56E-34	1.16E-31	4.83E-30	3.65E-29		
HAsO ₃ ²⁻	1.40E-26	1.01E-26	3.44E-26	1.10E-28		
H ₂ AsO ₃ ⁻	1.49E-20	3.73E-23	1.05E-23	1.90E-29		
H ₄ AsO ₃ ⁺	1.38E-23	4.14E-31	8.04E-34	1.40E-45		
AsO ₄ ³⁻	5.56E-15	1.57E-11	2.09E-09	1.97E-06		
HAsO ₄ ²⁻	1.71E-09	1.67E-08	1.82E-07	7.26E-08		
H ₂ AsO ₄	1.52E-08	5.13E-10	4.59E-10	1.04E-13		
		3.102 10		1.012.10		

Table G-4. Speciation of As, Cr, Cu, Fe and Se calculated using MINTEQA2: Dewey-Red Wing.

Red	wing.	Composition	(ma = 1/1)	
		Concentration	(mol/L)	
Species in Solution	DR-1	DR-2	DR-3	DR-4
1.1+	pH 5.81, Eh 376	pH 8.11, Eh 240	pH 10.55, Eh 156	pH 12.34, Eh 84
H ⁺	1.55E-06	7.77E-09 8.39E-15	2.86E-11	5.12E-13
H ₃ AsO ₄	1.02E-11		2.08E-19	1.04E-23
H ₃ AsO ₃	3.74E-17	3.07E-20	6.94E-27	2.48E-32
Cr(OH) ₂ ⁺	1.89E-09	2.78E-09	2.38E-12	3.33E-19
CrO ₄ ²⁻	6.75E-23	7.95E-16	1.71E-08	3.93E-08
Cu ⁺	3.60E-11	2.14E-11	2.51E-14	3.30E-18
Cu ²⁺	1.68E-07	5.01E-10	2.33E-14	2.49E-19
Fe ²⁺	4.67E-08	5.95E-11	1.12E-16	1.71E-23
Fe ³⁺	9.92E-15	6.34E-20	4.89E-27	7.36E-35
HSeO ₃	5.23E-07	9.24E-08	1.03E-10	8.70E-13
SeO ₄ ²⁻	3.59E-13	1.27E-11	4.46E-10	4.36E-09
HCrO ₄	3.37E-22	1.99E-17	1.48E-12	4.14E-14
H ₂ CrO ₄ (aq)	4.22E-28	1.25E-25	3.34E-23	1.37E-26
Cr ₂ O ₇ ²⁻	3.95E-42	1.38E-32	7.88E-23	7.45E-26
FeAsO ₄	4.24E-10	1.78E-11	6.25E-16	4.58E-23
FeHAsO ₄ ⁺	7.38E-17	1.55E-20	2.01E-27	2.64E-36
FeH ₂ AsO ₄ ²⁺	4.07E-18	4.29E-24	2.11E-33	6.03E-44
CuSeO ₃	2.14E-16	2.25E-17	2.99E-22	1.02E-27
FeSeO ₃ ⁺	1.86E-12	4.20E-16	8.74E-24	2.84E-32
Cr ³⁺	1.70E-11	6.26E-16	7.94E-24	6.38E-34
OH ⁻	6.51E-09	1.30E-06	3.63E-04	2.47E-02
CuOH⁺	3.43E-09	2.05E-09	2.51E-11	1.24E-14
Cu(OH) ₂ (aq)	4.44E-12	5.29E-10	1.76E-09	4.84E-11
Cu(OH)3 ⁻	5.93E-17	1.41E-12	1.31E-09	2.45E-09
Cu(OH) ₄ ²⁻	3.05E-24	1.44E-17	3.86E-12	5.98E-10
Cu ₂ (OH) ₂ ²⁺	5.09E-13	1.81E-13	2.80E-17	8.26E-24
FeOH⁺	1.20E-11	3.06E-12	1.53E-15	1.07E-20
Fe(OH) ₂ (aq)	6.21E-17	3.15E-15	4.26E-16	1.66E-19
Fe(OH) ₃	1.28E-19	1.29E-15	4.89E-14	1.30E-15
FeOH ²⁺	4.13E-11	5.28E-14	1.04E-18	5.94E-25
Fe(OH) ₂ ⁺	1.04E-07	2.65E-08	1.39E-10	3.63E-15
Fe(OH) ₃ (aq)	7.26E-10	3.69E-08	5.23E-08	7.64E-11
Fe(OH) ₄	4.40E-13	4.47E-09	1.77E-06	1.76E-07
Fe2(OH) ₂ ⁴⁺	5.73E-20	9.31E-26	4.09E-35	0.00E+00
Fe3(OH) ₄ ⁵⁺	8.72E-26	3.60E-32	9.25E-44	0.00E+00
Cr(OH) ²⁺	2.39E-09	1.77E-11	5.74E-17	1.75E-25
Cr(OH)₃ (aq)	4.60E-12	1.35E-09	3.14E-10	2.46E-15
Cr(OH) ₄	1.19E-15	6.99E-11	4.54E-09	2.42E-12
CrO ₂ -	1.41E-15	8.28E-11	5.38E-09	2.87E-12
SeO ₃ ²⁻	1.35E-09	4.76E-08	1.53E-08	1.06E-08
H ₂ SeO ₃ (aq)	3.45E-10	3.06E-13	1.22E-18	1.51E-22
FeHSeO ₃ (aq)	1.36E-17	1.54E-23	1.21E-33	8.55E-44
HSeO ₄		4.92E-18	6.01E-19	
AsO ₃ ³⁻	2.77E-17			7.10E-20
HAsO ₃ ²⁻	1.84E-34	1.20E-30	6.44E-30	1.30E-29
	7.33E-27	2.40E-25	4.35E-27	8.77E-29
H ₂ AsO ₃	1.24E-20	2.03E-21	1.28E-25	3.13E-29
H ₄ AsO ₃ ⁺	2.87E-23	1.18E-28	9.85E-38	7.01E-45
AsO ₄ ³⁻	5.53E-15	3.62E-11	2.13E-08	6.04E-07
HAsO ₄ ²⁻	2.69E-09	8.82E-08	1.76E-07	4.95E-08
H ₂ AsO ₄	3.78E-08	6.22E-09	4.31E-11	1.47E-13

Table G-5. Speciation of As, Cr, Cu, Fe and Se calculated using MINTEQA2: Dewey-MnRoad.

IVITIC	MnRoad.					
<u> </u>		Concentration	(mol/L)			
Species in Solution	DM-1	DM-2	DM-3	DM-4		
1.1+	pH 6.02, Eh 375	pH 8.11, Eh 270	pH 10.63, Eh 140	pH 12.22, Eh 78		
H ⁺	9.56E-07	7.77E-09	2.39E-11	6.66E-13		
H ₃ AsO ₄	5.91E-12	1.23E-14	1.53E-19	2.71E-23		
H ₃ AsO ₃	8.95E-18	4.38E-21	1.23E-26	1.79E-31		
Cr(OH) ₂ ⁺ CrO ₄ ²⁻	2.40E-09	2.78E-09	4.50E-13	2.45E-18		
CrO₄ Cu ⁺	1.39E-21	2.64E-14	1.52E-09	2.63E-08		
Cu ²⁺	1.93E-11	6.70E-12	2.98E-14	1.00E-17		
Fe ²⁺	8.61E-08	5.03E-10	1.49E-14	5.75E-19		
Fe ³⁺	9.99E-09	1.10E-11	1.78E-18	2.02E-23		
HSeO ₃ ⁻	2.04E-15 4.71E-07	3.76E-20 1.12E-07	4.20E-29 8.25E-11	6.43E-35 1.47E-12		
SeO ₄ ²⁻						
	1.27E-12	1.59E-10	1.80E-10	1.93E-09		
HCrO ₄	4.28E-21	6.60E-16	1.09E-13	3.80E-14		
H_2CrO_4 (aq) $Cr_2O_7^{2-}$	3.31E-27	4.15E-24	2.04E-24	1.68E-26		
	6.38E-40	1.52E-29	4.28E-25	6.11E-26		
FeAsO ₄	2.17E-10	1.55E-11	6.79E-18	5.13E-23		
FeHAsO ₄ ⁺	2.33E-17	1.36E-20	1.82E-29	3.84E-36		
FeH ₂ AsO ₄ ²⁺	7.91E-19	3.75E-24	1.59E-35	1.11E-43		
CuSeO ₃	1.61E-16	2.75E-17	1.83E-22	3.22E-27		
FeSeO ₃ ⁺ Cr ³⁺	5.59E-13 8.20E-12	3.02E-16	7.12E-26	3.58E-32 7.32E-33		
		6.26E-16	1.05E-24			
OH.	1.06E-08	1.30E-06	4.37E-04	1.85E-02		
CuOH ⁺	2.86E-09	2.06E-09	1.93E-11	2.25E-14		
Cu(OH) ₂ (aq)	6.01E-12	5.32E-10	1.62E-09	6.78E-11		
Cu(OH) ₃ ⁻ Cu(OH) ₄ ² -	1.30E-16	1.42E-12	1.45E-09	2.58E-09		
Cu ₂ (OH) ₂ ²⁺	1.08E-23 3.54E-13	1.45E-17 1.83E-13	5.17E-12 1.66E-17	4.57E-10 2.68E-23		
FeOH ⁺	4.18E-12 3.49E-17	5.65E-13 5.81E-16	2.90E-17 9.72E-18	9.94E-21 1.19E-19		
Fe(OH) ₂ (aq) Fe(OH) ₃	1.17E-19	2.39E-16	1.34E-15	6.97E-16		
FeOH ²⁺			1.07E-20			
	1.38E-11	3.13E-14		4.21E-25		
Fe(OH) ₂ ⁺	5.63E-08	1.57E-08 2.19E-08	1.70E-12	2.03E-15		
Fe(OH) ₃ (aq) Fe(OH) ₄	6.37E-10 6.26E-13	2.19E-08 2.65E-09	7.70E-10 3.13E-08	3.29E-11 5.67E-08		
Fe2(OH) ₂ ⁴⁺	6.35E-21	3.27E-26	4.34E-39	0.00E+00		
Fe3(OH) ₄ ⁵⁺		7.52E-33		0.00E+00 0.00E+00		
Cr(OH) ²⁺	5.22E-27		0.00E+00 9.06E-18			
Cr(OH) ₃ (aq)	1.88E-09 9.51E-12	1.77E-11 1.35E-09	7.14E-11	1.62E-24 1.39E-14		
Cr(OH) ₄	4.00E-15	6.99E-11	1.24E-09	1.02E-11		
CrO ₂ -	4.73E-15	8.28E-11	1.47E-09	1.02E-11 1.21E-11		
SeO ₃ ²⁻	1.97E-09	5.77E-08	1.47E-08	1.31E-08		
H ₂ SeO ₃ (aq)	1.92E-10	3.71E-13	8.11E-19	3.40E-22		
FeHSeO ₃ (aq)	2.52E-18	1.11E-23	8.26E-36	1.37E-43		
HSeO ₄	6.07E-17	6.16E-17	2.01E-19	4.33E-20		
AsO ₃ ³⁻	1.87E-34	1.71E-31	2.00E-29	3.63E-29		
HAsO ₃ ²⁻	4.61E-27	3.41E-26	1.12E-26	3.44E-28		
H ₂ AsO ₃	4.81E-21	2.90E-22	2.73E-25	1.69E-28		
H ₄ AsO ₃ ⁺	4.24E-24	1.69E-29	1.45E-37	5.89E-44		
AsO ₄ ³⁻	1.37E-14	5.32E-11	2.77E-08	6.08E-07		
HAsO ₄ ²⁻	4.11E-09	1.30E-07	1.88E-07	7.03E-08		
H ₂ AsO ₄	3.57E-08	9.15E-09	3.83E-11	2.86E-13		
1004	5.5, £ 55	0.10L 00	0.00L 11	2.00L 10		

Table G-6. Speciation of As, Cr, Cu, Fe and Se calculated using MINTEQA2: Deweysand.

sand.	•	Concentration	/m a l /l . \	
Out a land to Out of land	DO 4	Concentration	(mol/L)	D0.4
Species in Solution	DS-1	DS-2	DS-3	DS-4
H ⁺	pH 6.17, Eh 347 6.77E-07	pH 8.00, Eh 271 1.00E-08	pH 9.94, Eh 180 1.16E-10	pH 12.43, Eh 54 4.21E-13
H ₃ AsO ₄	1.72E-12	7.88E-15	4.21E-18	1.49E-23
H ₃ AsO ₄	1.72E-12 1.15E-17	4.29E-21	3.60E-25	2.43E-31
-				
Cr(OH) ₂ ⁺ CrO ₄ ²⁻	2.76E-09	3.03E-09	1.39E-11	3.37E-19
CıO₄ Cu ⁺	4.83E-22	7.08E-15	3.51E-10	4.29E-09
Cu ²⁺	9.07E-11	1.43E-10	4.86E-12	5.43E-18
Fe ²⁺	1.37E-07 2.94E-08	1.12E-08	1.12E-11	1.32E-19
Fe ³⁺		5.30E-11	1.67E-15	1.17E-22
HSeO ₃ ⁻	2.02E-15 3.02E-07	1.89E-19 2.23E-07	1.78E-25 7.78E-09	1.65E-34 9.10E-13
SeO ₄ ²⁻				
	2.60E-13	1.60E-10	3.16E-09	8.49E-10
HCrO ₄	1.05E-21	2.28E-16	1.27E-13	3.55E-15
H_2CrO_4 (aq)	5.76E-28	1.85E-24	1.18E-23	9.42E-28
Cr ₂ O ₇ ²⁻	3.85E-41	1.81E-30	5.70E-25	5.62E-28
FeAsO ₄	1.76E-10	2.33E-11	7.31E-15	2.48E-22
FeHAsO ₄ ⁺	1.34E-17	2.62E-20	9.49E-26	1.18E-35
FeH ₂ AsO ₄ ²⁺	3.22E-19	9.33E-24	3.96E-31	2.24E-43
CuSeO ₃	2.31E-16	9.43E-16	2.78E-18	6.57E-28
FeSeO ₃ ⁺ Cr ³⁺	5.03E-13	2.34E-15	6.32E-21	7.43E-32
	4.71E-12	1.13E-15	7.21E-22	4.66E-34
OH.	1.49E-08	1.01E-06	8.84E-05	3.07E-02
CuOH ⁺	6.41E-09	3.55E-08	3.04E-09	7.78E-15
Cu(OH) ₂ (aq)	1.90E-11	7.13E-09	5.28E-08	3.70E-11
Cu(OH) ₃	5.82E-16	1.47E-11	9.57E-09	2.34E-09
Cu(OH) ₄ ²⁻	6.84E-23	1.17E-16	6.76E-12	7.24E-10
Cu ₂ (OH) ₂ ²⁺	1.78E-12	5.46E-11	4.05E-13	3.35E-24
FeOH [†]	1.74E-11	2.12E-12	5.69E-15	8.67E-20
Fe(OH) ₂ (aq)	2.06E-16	1.69E-15	3.93E-16	1.64E-18
Fe(OH) ₃	9.69E-19	5.39E-16	1.10E-14	1.60E-14
FeOH ²⁺	1.93E-11	1.22E-13	9.70E-18	1.55E-24
Fe(OH) ₂ ⁺	1.12E-07	4.76E-08	3.23E-10	1.13E-14
Fe(OH) ₃ (aq)	1.78E-09	5.15E-08	3.02E-08	2.89E-10
Fe(OH) ₄	2.48E-12	4.83E-09	2.49E-07	8.28E-07
Fe2(OH) ₂ ⁴⁺	1.25E-20	4.98E-25	3.31E-33	0.00E+00
Fe3(OH) ₄ ⁵⁺	2.03E-26	3.46E-31	1.65E-41	0.00E+00
Cr(OH) ²⁺	1.53E-09	2.48E-11	1.33E-15	1.48E-25
Cr(OH) ₃ (aq)	1.54E-11	1.15E-09	4.53E-10	3.02E-15
Cr(OH) ₄	9.14E-15	4.60E-11	1.59E-09	3.70E-12
CrO ₂	1.08E-14	5.44E-11	1.89E-09	4.39E-12
SeO ₃ ²⁻	1.79E-09	8.90E-08	2.76E-07	1.42E-08
H ₂ SeO ₃ (aq)	8.70E-11	9.49E-13	3.78E-16	1.27E-22
FeHSeO ₃ ²⁺	1.60E-18	1.10E-22	3.49E-30	1.88E-43
HSeO ₄	8.79E-18	7.98E-17	1.77E-17	1.09E-20
AsO ₃ ³⁻	6.78E-34	7.81E-32	4.60E-30	2.62E-28
HAsO ₃ ²⁻	1.18E-26	2.02E-26	1.32E-26	1.36E-27
H ₂ AsO ₃	8.74E-21	2.20E-22	1.62E-24	3.80E-28
H ₄ AsO ₃ ⁺	3.86E-24	2.13E-29	2.06E-35	5.05E-44
AsO ₄ ³⁻	1.12E-14	1.59E-11	5.95E-09	1.78E-06
HAsO ₄ ² -	2.38E-09	4.99E-08	2.08E-07	1.12E-07
H ₂ AsO ₄	1.46E-08	4.54E-09	2.13E-10	2.62E-13

Table G-7. Speciation of As, Cr, Cu, Fe and Se calculated using MINTEQA2: Presque Isle.

isie.		Concentration	(mol/L)	
Species in Solution	P-1	P-2	P-3	P-4
•	pH 5.87, Eh 323	pH 7.90, Eh 263	pH 9.82, Eh 174	pH 11.68, Eh -9
H ⁺	1.35E-06	1.26E-08	1.53E-10	2.21E-12
H ₃ AsO ₄	4.25E-10	2.45E-13	2.61E-18	2.60E-22
H ₃ AsO ₃	7.35E-14	3.94E-19	6.21E-25	1.81E-26
Cr(OH) ₂ ⁺	7.22E-09	2.13E-08	2.59E-09	6.51E-13
CrO ₄ ²⁻	1.22E-24	4.93E-15	6.17E-09	1.36E-10
Cu⁺	3.06E-10	7.05E-10	1.98E-11	8.54E-13
Cu ²⁺	1.81E-07	4.05E-08	3.62E-11	1.45E-15
Fe ²⁺	5.45E-08	8.84E-11	1.76E-15	1.42E-19
Fe ³⁺	1.48E-15	2.32E-19	1.48E-25	1.23E-32
HSeO ₃ ⁻	3.11E-06	1.94E-06	1.02E-07	1.05E-09
SeO ₄ ²⁻	5.22E-14	3.76E-10	1.13E-08	3.33E-11
HCrO ₄	5.28E-24	1.99E-16	2.96E-12	7.79E-16
H ₂ CrO ₄ (aq)	5.76E-30	2.03E-24	3.60E-22	1.25E-27
Cr ₂ O ₇ ²⁻	1.40E-45	1.39E-30	3.08E-22	2.35E-29
FeAsO ₄	3.97E-09	4.43E-10	1.65E-15	3.37E-21
FeHAsO ₄ ⁺	6.02E-16	6.27E-19	2.83E-26	8.35E-34
FeH ₂ AsO ₄ ²⁺	2.90E-17	2.82E-22	1.55E-31	7.32E-41
CuSeO ₃	1.57E-15	2.34E-14	8.94E-17	2.10E-21
FeSeO ₃ ⁺	1.87E-12	1.97E-14	5.26E-20	2.11E-27
Cr ³⁺	4.96E-11	1.28E-14	2.33E-19	1.64E-26
OH ⁻	7.48E-09	8.02E-07	6.70E-05	5.10E-03
CuOH⁺	4.25E-09	1.02E-07	7.44E-09	1.87E-11
Cu(OH) ₂ (aq)	6.32E-12	1.62E-08	9.80E-08	1.70E-08
Cu(OH) ₃ -	9.70E-17	2.66E-11	1.35E-08	1.78E-07
Cu(OH) ₄ ² -	5.74E-24	1.69E-16	7.21E-12	7.98E-09
Cu ₂ (OH) ₂ ²⁺	7.84E-13	4.49E-10	2.42E-12	1.69E-17
FeOH ⁺	1.61E-11	2.79E-12	4.56E-15	2.31E-17
Fe(OH) ₂ (aq)	9.51E-17	1.77E-15	2.39E-16	8.36E-17
Fe(OH) ₃	2.25E-19	4.49E-16	5.07E-15	1.35E-13
FeOH ²⁺	7.03E-12	1.19E-13	6.13E-18	2.90E-23
Fe(OH) ₂ ⁺	2.03E-08	3.66E-08	1.55E-10	4.60E-14
Fe(OH) ₃ (aq)	1.62E-10	3.13E-08	1.10E-08	2.25E-10
Fe(OH) ₄	1.13E-13	2.34E-09	6.86E-08	1.07E-07
Fe2(OH) ₂ ⁴⁺	1.67E-21	4.74E-25	1.32E-33	4.34E-44
Fe3(OH) ₄ ⁵⁺	4.98E-28	2.56E-31	3.13E-42	0.00E+00
Cr(OH) ²⁺	8.01E-09	2.20E-10	3.27E-13	1.31E-18
Cr(OH) ₃ (aq)	2.02E-11	6.37E-09	6.43E-08	1.11E-09
Cr(OH) ₄	6.02E-15	2.03E-10	1.72E-07	2.26E-07
CrO ₂ -	7.13E-15	2.41E-10	2.03E-07	2.68E-07
SeO ₃ ²⁻	9.24E-09	6.19E-07	2.75E-06	2.37E-06
H ₂ SeO ₃ (aq)	1.79E-09	1.04E-11	6.55E-15	8.86E-19
FeHSeO ₃ ²⁺	1.20E-17	1.17E-21	3.82E-29	2.45E-38
HSeO ₄	3.50E-18	2.36E-16	8.38E-17	2.95E-21
AsO ₃ ³⁻	5.51E-31	3.65E-30	3.45E-30	5.90E-26
HAsO ₃ ²⁻	1.91E-23	1.18E-24	1.31E-26	2.42E-24
H ₂ AsO ₃ ⁻	2.80E-17	1.61E-20	2.12E-24	4.70E-24
H ₄ AsO ₃ ⁺	4.92E-20	2.47E-27	4.69E-35	1.98E-38
AsO ₄ ³⁻	3.53E-13	2.51E-10	1.61E-09	9.40E-08
HAsO ₄ ²⁻	1.49E-07	9.87E-07	7.41E-08	4.70E-08
H ₂ AsO ₄	1.82E-06	1.12E-07	1.00E-10	7.58E-13

Table G-8. Speciation of As, Cr, Cu, Fe and Se calculated using MINTEQA2: Presque Isle-Lawson

1516-F	.awson	Canaantustia	(mal/L)	
Out and a size Out of the	DI 4	Concentration	(mol/L)	DI 4
Species in Solution	PL-1	PL-2	PL-3	PL-4
H ⁺	pH 6.70, Eh 263 2.00E-07	pH 8.02, Eh 207 9.56E-09	pH 8.92, Eh 175 1.21E-09	pH 10.98, Eh 49 1.08E-11
H ₃ AsO ₄	3.26E-12	9.56E-09 2.28E-14	7.39E-16	1.13E-19
H ₃ AsO ₄	1.32E-15	1.65E-18	1.03E-20	2.16E-24
Cr(OH) ₂ ⁺ CrO ₄ ²⁻	1.73E-08	9.31E-09	6.13E-09	1.04E-11
Cu ⁺	2.53E-22	1.63E-17	6.46E-14	1.10E-10
Cu ²⁺	1.48E-09	7.79E-10	5.41E-10	5.43E-11
Fe ²⁺	8.48E-08	5.04E-09	1.01E-09	8.10E-13
Fe ³⁺	1.05E-07	2.90E-09	5.69E-10	1.57E-14
HSeO ₃ ⁻	2.75E-16 5.89E-07	8.57E-19 3.02E-07	4.88E-20 1.25E-07	1.13E-26 1.71E-09
SeO ₄ ²⁻				
	2.86E-14	1.71E-12	2.95E-11	3.62E-11
HCrO ₄	1.63E-22	5.01E-19	2.49E-16	3.42E-15
H_2CrO_4 (aq)	2.63E-29	3.87E-27	2.41E-25	2.82E-26
Cr ₂ O ₇ ²⁻	9.18E-43	8.73E-36	2.16E-30	4.28E-28
FeAsO ₄	1.77E-09	3.52E-10	3.19E-10	1.37E-14
FeHAsO ₄ ⁺	3.97E-17	3.77E-19	4.32E-20	1.65E-26
FeH ₂ AsO ₄ ²⁺	2.82E-19	1.28E-22	1.86E-24	6.67E-33
CuSeO ₃	9.46E-16	6.03E-16	3.93E-16	4.39E-19
FeSeO ₃ ⁺	4.52E-13	1.51E-14	2.76E-15	8.08E-22
Cr ³⁺	2.58E-12	3.18E-15	3.38E-17	5.26E-24
OH.	5.05E-08	1.06E-06	8.41E-06	9.89E-04
CuOH ⁺	1.35E-08	1.67E-08	2.65E-08	2.27E-09
Cu(OH) ₂ (aq)	1.36E-10	3.52E-09	4.42E-08	4.23E-07
Cu(OH) ₃	1.41E-14	7.61E-12	7.62E-10	8.58E-07
Cu(OH) ₄ ² -	5.60E-21	6.35E-17	5.08E-14	7.06E-09
Cu ₂ (OH) ₂ ²⁺	7.86E-12	1.21E-11	3.06E-11	2.34E-13
FeOH ⁺	2.11E-10	1.21E-10	1.88E-10	5.53E-13
Fe(OH) ₂ (aq)	8.44E-15	1.02E-13	1.24E-12	4.11E-13
Fe(OH) ₃	1.35E-16	3.39E-14	3.31E-12	1.28E-10
FeOH ²⁺	8.91E-12	5.79E-13	2.59E-13	6.09E-18
Fe(OH) ₂ ⁺	1.74E-07	2.37E-07	8.36E-07	2.10E-09
Fe(OH) ₃ (aq)	9.43E-09	2.68E-07	7.50E-06	2.11E-06
Fe(OH) ₄	4.44E-11	2.63E-08	5.87E-06	1.94E-04
Fe2(OH) ₂ ⁴⁺	2.65E-21	1.12E-23	2.29E-24	1.54E-33
Fe3(OH) ₄ ⁵⁺	6.74E-27	3.89E-29	2.85E-29	5.81E-41
Cr(OH) ²⁺	2.83E-09	7.29E-11	6.08E-12	9.63E-17
Cr(OH)₃ (aq)	3.28E-10	3.68E-09	1.92E-08	3.64E-09
Cr(OH) ₄	6.60E-13	1.55E-10	6.43E-09	1.43E-07
CrO ₂	7.82E-13	1.83E-10	7.62E-09	1.70E-07
SeO ₃ ²⁻	1.18E-08	1.27E-07	4.18E-07	7.08E-07
H ₂ SeO ₃ (aq)	5.01E-11	1.23E-12	6.38E-14	7.44E-18
FeHSeO ₃ ²⁺	4.25E-19	6.79E-22	1.58E-23	4.32E-32
HSeO ₄	2.85E-19	8.14E-19	1.76E-18	1.75E-20
AsO ₃ ³⁻	3.02E-30	3.47E-29	1.10E-28	4.35E-26
HAsO ₃ ²⁻	1.56E-23	8.53E-24	3.36E-24	1.03E-23
H ₂ AsO ₃	3.39E-18	8.89E-20	4.39E-21	1.09E-22
H ₄ AsO ₃ ⁺	1.30E-22	7.84E-27	6.13E-30	1.15E-35
AsO ₄ ³⁻	8.29E-13	5.30E-11	8.76E-10	2.52E-07
HAsO ₄ ²⁻	5.20E-08	1.59E-07	3.27E-07	7.25E-07
H ₂ AsO ₄	9.42E-08	1.38E-08	3.55E-09	6.37E-11

Table G-9. Speciation of As, Cr, Cu, Fe and Se calculated using MINTEQA2: Presque Isle-Kamm.

1310-1	Kamm.	Componentian	/m = 1/1 \	
0	DIC 4	Concentration	(mol/L)	DI/ 4
Species in Solution	PK-1	PK-2	PK-3	PK-4
H ⁺	pH 6.72, Eh 259 1.91E-07	pH 7.90, Eh 223 1.26E-08	pH 9.34, Eh 175 4.59E-10	pH 11.72, Eh 29 2.02E-12
H ₃ AsO ₄	3.73E-13	3.67E-14	7.89E-17	5.17E-22
H ₃ AsO ₄	1.88E-16	1.33E-18	1.58E-22	1.55E-27
Cr(OH) ₂ ⁺ CrO ₄ ²⁻	3.66E-09	1.94E-08	1.38E-09	6.32E-14
CıO₄ Cu ⁺	4.39E-23	4.20E-17	4.82E-12	1.95E-09
Cu ²⁺	8.83E-10	6.41E-11	4.29E-12	2.33E-15
Fe ²⁺	4.32E-08	7.74E-10	8.05E-12	1.75E-17
Fe ³⁺	6.32E-08	6.73E-09	4.64E-12	1.20E-19
	1.41E-16	3.71E-18	4.00E-22	4.60E-32
HSeO ₃ ⁻	3.94E-07	2.70E-07	2.96E-08	2.52E-10
SeO ₄ ²⁻	1.60E-14	2.32E-12	1.27E-10	2.03E-10
HCrO ₄	2.70E-23	1.70E-18	7.04E-15	1.01E-14
H ₂ CrO ₄ (aq)	4.16E-30	1.74E-26	2.60E-24	1.47E-26
Cr ₂ O ₇ ²	2.52E-44	1.01E-34	1.73E-27	3.98E-27
FeAsO ₄	1.19E-10	1.07E-09	5.03E-12	3.23E-20
FeHAsO ₄ ⁺	2.55E-18	1.51E-18	2.59E-22	7.32E-33
FeH ₂ AsO ₄ ²⁺	1.73E-20	6.78E-22	4.26E-27	5.89E-40
CuSeO ₃	3.37E-16	6.27E-17	1.94E-18	6.56E-24
FeSeO ₃ ⁺	1.62E-13	4.42E-14	1.40E-17	2.02E-27
Cr ³⁺	4.96E-13	1.15E-14	1.10E-18	1.35E-27
OH.	5.29E-08	8.01E-07	2.21E-05	5.60E-03
CuOH⁺	7.19E-09	1.95E-09	5.54E-10	2.46E-13
Cu(OH) ₂ (aq)	7.57E-11	3.11E-10	2.42E-09	2.44E-10
Cu(OH) ₃	8.22E-15	5.11E-13	1.10E-10	2.81E-09
Cu(OH) ₄ ²⁻	3.43E-21	3.23E-18	1.93E-14	1.39E-10
Cu ₂ (OH) ₂ ²⁺	2.24E-12	1.65E-13	1.34E-14	2.92E-21
FeOH⁺	1.33E-10	2.13E-10	4.02E-12	2.12E-17
Fe(OH) ₂ (aq)	5.56E-15	1.35E-13	7.00E-14	8.38E-17
Fe(OH) ₃	9.30E-17	3.43E-14	4.90E-13	1.49E-13
FeOH ²⁺	4.78E-12	1.90E-12	5.56E-15	1.17E-22
Fe(OH) ₂ ⁺	9.80E-08	5.89E-07	4.71E-08	2.03E-13
Fe(OH) ₃ (aq)	5.56E-09	5.05E-07	1.11E-06	1.08E-09
Fe(OH) ₄	2.74E-11	3.77E-08	2.28E-06	5.66E-07
Fe2(OH) ₂ ⁴⁺	7.62E-22	1.21E-22	1.06E-27	7.26E-43
Fe3(OH) ₄ ⁵⁺	1.09E-27	1.04E-27	7.46E-34	0.00E+00
Cr(OH) ²⁺	5.70E-10	2.00E-10	5.21E-13	1.17E-19
Cr(OH) ₃ (aq)	7.25E-11	5.82E-09	1.14E-08	1.18E-10
Cr(OH) ₄	1.53E-13	1.85E-10	1.00E-08	2.64E-08
CrO ₂ -	1.81E-13	2.20E-10	1.19E-08	3.13E-08
SeO ₃ ²⁻	8.25E-09	8.58E-08	2.61E-07	6.26E-07
H ₂ SeO ₃ (aq)	3.20E-11	1.45E-12	5.75E-15	1.93E-19
FeHSeO ₃ ²⁺	1.46E-19	2.62E-21	3.05E-26	2.16E-38
HSeO ₄	1.53E-19	1.46E-18	2.88E-18	1.63E-20
AsO ₃ ³⁻	4.94E-31	1.22E-29	3.10E-29	6.84E-27
HAsO ₃ ²⁻	2.43E-24	3.94E-24	3.60E-25	2.53E-25
H ₂ AsO ₃	5.06E-19	5.42E-20	1.78E-22	4.43E-25
H ₄ AsO ₃ ⁺	1.78E-23	8.29E-27	3.60E-32	1.56E-39
AsO ₄ ³⁻	1.09E-13	3.72E-11	1.71E-09	2.52E-07
HAsO ₄ ²	6.51E-09	1.47E-07	2.42E-07	1.13E-07
H ₂ AsO ₄	1.13E-08	1.68E-08	9.97E-10	1.66E-12

Table G-10. Speciation of As, Cr, Cu, Fe and Se calculated using MINTEQA2: Presque Isle-Red Wing.

	Concentration (mol/L)						
Species in Solution	PR-1	PR-2	PR-3	PR-4			
	pH 6.07, Eh 213	pH 8.37, Eh 164	pH 10.78, Eh 142	pH 11.85, Eh 102			
H⁺	8.58E-07	4.27E-09	1.69E-11	1.51E-12			
H ₃ AsO ₄	1.32E-11	9.20E-15	1.47E-20	5.32E-23			
H ₃ AsO ₃	4.73E-12	3.78E-18	5.08E-28	2.99E-31			
Cr(OH) ₂ ⁺	6.87E-08	2.41E-08	1.55E-12	7.20E-17			
CrO ₄ ²⁻	4.94E-28	3.50E-17	5.25E-08	6.93E-08			
Cu ⁺	2.09E-08	4.86E-09	1.16E-14	2.61E-16			
Cu ²⁺	1.74E-07	5.90E-09	6.33E-15	3.46E-17			
Fe ²⁺	2.08E-05	3.82E-10	2.81E-19	5.97E-22			
Fe ³⁺	8.02E-15	2.12E-20	7.27E-30	4.11E-33			
HSeO ₃ ⁻	3.49E-07	1.34E-07	5.21E-10	7.74E-11			
SeO ₄ ²⁻	4.54E-18	2.99E-13	3.76E-09	4.63E-08			
HCrO ₄	1.33E-27	4.80E-19	2.65E-12	2.59E-13			
H ₂ CrO ₄ (aq)	9.11E-34	1.66E-27	3.49E-23	2.77E-25			
Cr ₂ O ₇ ²⁻	0.00E+00	8.01E-36	2.54E-22	2.66E-24			
FeAsO ₄	2.53E-09	3.92E-11	3.09E-19	6.72E-22			
FeHAsO ₄ ⁺	2.44E-16	1.88E-20	5.88E-31	1.14E-34			
FeH ₂ AsO ₄ ²⁺	7.53E-18	2.86E-24	3.68E-37	6.99E-42			
CuSeO ₃	2.61E-16	6.99E-16	6.83E-22	5.14E-24			
FeSeO ₃ ⁺	1.73E-12	3.69E-16	1.07E-25	6.92E-29			
Cr ³⁺	1.96E-10	1.64E-15	1.86E-24	9.10E-31			
OH ⁻	1.19E-08	2.37E-06	6.19E-04	7.62E-03			
CuOH ⁺	6.35E-09	4.38E-08	1.14E-11	6.37E-13			
	1.49E-11	2.06E-08	1.36E-09	8.46E-10			
Cu(OH) ₂ (aq) Cu(OH) ₃ ⁻	3.64E-16	9.99E-11	1.72E-09	1.32E-08			
Cu(OH) ₄ ²⁻	3.47E-23	1.87E-15	8.74E-12	9.09E-10			
Cu ₂ (OH) ₂ ²⁺	1.77E-12	8.31E-11	5.88E-18	2.00E-20			
FeOH ⁺			6.40E-18				
	9.58E-09 8.94E-14	3.57E-11	3.02E-18	1.39E-19			
Fe(OH) ₂ (aq) Fe(OH) ₃	3.37E-16	6.69E-14 5.00E-14	5.92E-16	7.33E-19 1.77E-15			
FeOH ²⁺							
Fe(OH) ₂ ⁺	5.90E-11	3.20E-14 2.92E-08	2.57E-21	1.35E-23			
	2.65E-07		5.71E-13	3.07E-14 2.19E-10			
Fe(OH) ₃ (aq) Fe(OH) ₄	3.34E-09 3.71E-12	7.40E-08 1.63E-08	3.65E-10	1.56E-07			
Fe2(OH) ₂ ⁴⁺	1.22E-19	3.44E-26	2.10E-08				
` '			2.58E-40	9.81E-45			
Fe3(OH) ₄ ⁵⁺ Cr(OH) ²⁺	4.98E-25 4.88E-08	1.48E-32 8.42E-11	0.00E+00	0.00E+00			
` ′			2.23E-17 3.45E-10	1.02E-22			
Cr(OH) ₃ (aq)	3.03E-10	2.13E-08		1.80E-13			
Cr(OH) ₄	1.44E-13	2.00E-09 2.37E-09	8.51E-09	5.47E-11			
CrO ₂ ⁻ SeO ₃ ²⁻	1.70E-13		1.01E-08 1.33E-07	6.48E-11			
	1.67E-09 1.26E-10	1.26E-07		2.67E-07			
H ₂ SeO ₃ (aq) FeHSeO ₃ ²⁺		2.44E-13	3.61E-18	4.36E-20			
	7.07E-18	7.43E-24	8.85E-36	5.61E-40			
HSeO ₄ ⁻	1.89E-22	6.36E-20	2.94E-18	2.68E-18			
AsO ₃ ³⁻	1.48E-28	8.93E-28	2.41E-30	3.51E-30			
HAsO ₃ ²	3.15E-21	9.79E-23	9.36E-28	9.18E-29			
H ₂ AsO ₃	2.87E-15	4.56E-19	1.60E-26	1.16E-28			
H ₄ AsO ₃ ⁺	2.01E-18	8.01E-27	4.27E-39	2.24E-43			
AsO ₄ ³⁻	4.56E-14	2.40E-10	7.71E-09	6.90E-08			
HAsO ₄ ²⁻	1.18E-08	3.21E-07	3.66E-08	2.20E-08			
H ₂ AsO ₄	8.96E-08	1.24E-08	5.21E-12	2.32E-13			

Table G-11. Speciation of As, Cr, Cu, Fe and Se calculated using MINTEQA2: Presque Isle-MnRoad.

1310-1	/InRoad.	Concentration	/m a / \	
Out and a size Code of an	DM 4	Concentration	(mol/L)	D14 4
Species in Solution	PM-1	PM-2	PM-3	PM-4
H ⁺	pH 6.17, Eh 380	pH 8.34, Eh 311	pH 9.66, Eh 240	pH 11.96, Eh 95
	6.77E-07	4.58E-09	2.20E-10	1.18E-12
H ₃ AsO ₄ H ₃ AsO ₃	2.03E-11 1.04E-17	9.63E-15 4.87E-23	2.22E-17 6.45E-26	2.04E-22 1.19E-30
-				
Cr(OH) ₂ ⁺ CrO ₄ ²⁻	2.75E-09	6.40E-09	3.05E-11	1.31E-17
	2.28E-20	1.75E-10	1.76E-08	2.61E-08
Cu ⁺	3.56E-11	1.64E-11	5.95E-13	3.06E-16
Fe ²⁺	1.94E-07	6.07E-09	1.41E-11	3.16E-17
Fe ³⁺	5.04E-10	9.75E-14	5.26E-17	6.12E-22
	1.25E-16	1.65E-21	5.74E-26	3.35E-33
HSeO ₃ ⁻	4.66E-07	1.36E-07	9.83E-09	9.68E-11
SeO ₄ ²⁻	5.25E-12	2.30E-08	6.11E-08	7.39E-08
HCrO ₄	4.97E-20	2.58E-12	1.23E-11	7.37E-14
H ₂ CrO ₄ (aq)	2.72E-26	9.53E-21	2.16E-21	6.07E-26
Cr ₂ O ₇ ²⁻	8.57E-38	2.31E-22	5.28E-21	2.19E-25
FeAsO ₄	1.29E-10	2.60E-12	1.83E-15	4.16E-21
FeHAsO ₄ ⁺	9.76E-18	1.33E-21	4.51E-26	5.53E-34
FeH ₂ AsO ₄ ²⁺	2.35E-19	2.18E-25	3.56E-31	2.70E-41
CuSeO ₃	5.05E-16	6.80E-16	2.34E-18	7.27E-24
FeSeO ₃ ⁺	4.79E-14	2.72E-17	1.38E-21	8.42E-29
Cr ³⁺	4.71E-12	5.02E-16	5.66E-21	1.06E-31
OH.	1.49E-08	2.21E-06	4.63E-05	9.91E-03
CuOH⁺	9.10E-09	4.20E-08	2.02E-09	7.32E-13
Cu(OH) ₂ (aq)	2.70E-11	1.85E-08	1.84E-08	1.24E-09
Cu(OH) ₃	8.26E-16	8.35E-11	1.75E-09	2.53E-08
Cu(OH) ₄ ²⁻	9.72E-23	1.46E-15	6.45E-13	2.29E-09
Cu ₂ (OH) ₂ ²⁺	3.58E-12	7.65E-11	1.78E-13	2.69E-20
FeOH ⁺	2.98E-13	8.51E-15	9.48E-17	1.78E-19
Fe(OH) ₂ (aq)	3.52E-18	1.49E-17	3.45E-18	1.20E-18
Fe(OH) ₃	1.66E-20	1.04E-17	5.05E-17	3.78E-15
FeOH ²⁺	1.20E-12	2.33E-15	1.66E-18	1.36E-23
Fe(OH) ₂ ⁺	6.90E-09	1.99E-09	2.92E-11	3.87E-14
Fe(OH) ₃ (aq)	1.10E-10	4.69E-09	1.43E-09	3.54E-10
Fe(OH) ₄ -	1.53E-13	9.63E-10	6.18E-09	3.27E-07
Fe2(OH) ₂ ⁴⁺	4.77E-23	1.82E-28	9.52E-35	1.12E-44
Fe3(OH) ₄ ⁵⁺	4.81E-30	5.29E-36	4.20E-44	0.00E+00
Cr(OH) ²⁺	1.53E-09	2.40E-11	5.53E-15	1.47E-23
Cr(OH) ₃ (aq)	1.54E-11	5.29E-09	5.24E-10	4.17E-14
Cr(OH) ₄	9.14E-15	4.64E-10	9.65E-10	1.65E-11
CrO ₂ -	1.08E-14	5.50E-10	1.14E-09	1.95E-11
SeO ₃ ²⁻	2.76E-09	1.19E-07	1.82E-07	4.41E-07
H ₂ SeO ₃ (aq)	1.34E-10	2.65E-13	9.12E-16	4.19E-20
FeHSeO ₃ ²⁺	1.53E-19	5.87E-25	1.44E-30	5.44E-40
HSeO ₄	1.77E-16	5.24E-15	6.59E-16	3.24E-18
AsO ₃ ³⁻	6.13E-34	9.33E-33	1.17E-31	3.22E-29
HAsO ₃ ²⁻	1.07E-26	1.10E-27	6.45E-28	6.28E-28
H ₂ AsO ₃	7.90E-21	5.47E-24	1.52E-25	6.02E-28
H ₄ AsO ₃ ⁺	3.49E-24	1.10E-31	7.03E-36	6.99E-43
AsO ₄ ³⁻	1.32E-13	2.04E-10	4.45E-09	6.11E-07
HAsO ₄ ²⁻	2.81E-08	2.93E-07	2.99E-07	1.45E-07
H ₂ AsO ₄	1.73E-07	1.21E-08	5.86E-10	1.16E-12

Table G-12. Speciation of As, Cr, Cu, Fe and Se calculated using MINTEQA2: Presque Isle-sand.

Isle-s	aliu.	Componentian	/m = 1/1 \	
		Concentration	(mol/L)	
Species in Solution	PS-1 PS-2		PS-3	PS-4
1.1+	pH 6.98, Eh 207	pH 9.22, Eh 40	pH 11.03, Eh 12	pH 12.07, Eh -48
H ⁺	1.05E-07	6.05E-10	9.59E-12	9.27E-13
H ₃ AsO ₄	8.62E-13	8.13E-17	5.24E-21	7.92E-24
H ₃ AsO ₃	7.51E-15	1.04E-17	1.42E-24	1.90E-27
Cr(OH) ₂ ⁺	3.83E-09	1.39E-09	1.02E-12	9.81E-15
CrO ₄ ²⁻	3.85E-24	1.31E-19	2.86E-13	5.17E-12
Cu ⁺	3.28E-10	9.45E-10	4.03E-13	3.96E-15
Cu ²⁺	2.12E-09	9.25E-12	1.42E-15	1.61E-18
Fe ²⁺	3.81E-08	1.06E-10	2.91E-17	3.65E-20
Fe ³⁺	1.12E-17	4.76E-23	4.94E-30	8.03E-34
HSeO ₃	5.67E-07	7.92E-08	1.00E-09	9.21E-11
SeO ₄ ²⁻	2.43E-15	4.05E-15	1.68E-12	2.27E-12
HCrO₄ ⁻	1.30E-24	2.53E-22	7.97E-18	1.10E-17
H ₂ CrO ₄ (aq)	1.10E-31	1.23E-31	5.87E-29	6.98E-30
Cr ₂ O ₇ ²⁻	0.00E+00	2.24E-42	2.33E-33	5.00E-33
FeAsO ₄	1.32E-10	2.72E-13	3.97E-19	7.59E-23
FeHAsO ₄ ⁺	1.56E-18	1.84E-23	4.27E-31	7.90E-36
FeH ₂ AsO ₄ ²⁺	5.80E-21	3.98E-28	1.53E-37	3.08E-43
CuSeO₃	4.34E-17	4.54E-18	5.09E-22	4.33E-25
FeSeO ₃ ⁺	3.39E-14	3.40E-18	2.35E-25	2.27E-29
Cr ³⁺	1.57E-13	1.92E-18	4.08E-25	5.20E-29
OH ⁻	9.63E-08	1.68E-05	1.11E-03	1.29E-02
CuOH⁺	6.42E-10	4.84E-10	4.48E-12	4.67E-14
Cu(OH) ₂ (aq)	1.23E-11	1.61E-09	9.39E-10	1.01E-10
Cu(OH)3	2.43E-15	5.53E-11	2.14E-09	2.68E-09
Cu(OH) ₄ ²⁻	1.84E-21	7.35E-15	1.97E-11	3.22E-10
Cu ₂ (OH) ₂ ²⁺	1.78E-14	1.02E-14	9.15E-19	1.12E-22
FeOH⁺	1.46E-10	6.98E-11	1.16E-15	1.33E-17
Fe(OH) ₂ (aq)	1.11E-14	9.24E-13	9.63E-16	1.15E-16
Fe(OH) ₃	3.38E-16	4.90E-12	3.38E-13	4.69E-13
FeOH ²⁺	6.94E-13	5.04E-16	3.01E-21	4.01E-24
Fe(OH) ₂ ⁺	2.59E-08	3.24E-09	1.17E-12	1.43E-14
Fe(OH) ₃ (aq)	2.67E-09	5.80E-08	1.32E-09	1.66E-10
Fe(OH) ₄	2.39E-11	9.06E-08	1.36E-07	2.00E-07
Fe2(OH) ₂ ⁴⁺	1.61E-23	8.68E-30	3.72E-40	1.40E-45
Fe3(OH) ₄ ⁵⁺	6.06E-30	4.19E-37	0.00E+00	0.00E+00
Cr(OH) ²⁺	3.28E-10	6.89E-13	8.42E-18	8.80E-21
Cr(OH)₃ (aq)	1.38E-10	8.67E-09	4.02E-10	4.00E-11
Cr(OH) ₄	5.30E-13	5.79E-09	1.78E-08	2.05E-08
CrO ₂	6.28E-13	6.86E-09	2.10E-08	2.43E-08
SeO ₃ ²⁻	2.16E-08	5.29E-07	4.64E-07	5.56E-07
H ₂ SeO ₃ (aq)	2.53E-11	2.03E-14	3.89E-18	3.07E-20
FeHSeO ₃ ²⁺	1.67E-20	9.74E-27	1.12E-35	1.17E-40
HSeO ₄	1.07E-20	1.21E-22	7.24E-22	7.48E-23
AsO ₃ ³⁻	1.19E-28	8.85E-25	4.01E-26	1.20E-25
HAsO ₃ ²⁻	3.21E-22	1.36E-20	8.48E-24	1.73E-24
H ₂ AsO ₃	3.68E-17	8.87E-18	8.00E-23	1.75E-24 1.25E-24
H ₂ AsO ₃				
AsO ₄ ³⁻	3.90E-22	3.11E-27	6.74E-36	8.73E-40
HAsO ₄ ²⁻	1.51E-12	7.67E-10	1.64E-08	5.52E-08
	4.98E-08	1.44E-07	4.23E-08	9.71E-09
H ₂ AsO ₄	4.74E-08	7.80E-10	3.32E-12	5.84E-14

Table G-13. Speciation of As, Cr, Cu, Fe and Se calculated using MINTEQA2: Columbia.

	Concentration (mol/L)						
Species in Solution	C-1	C-2	C-3	C-4			
	pH 6.74, Eh 323	pH 8.89, Eh 284	pH 11.13, Eh 227	pH 12.55, Eh -26			
H⁺	1.82E-07	1.29E-09	7.64E-12	3.24E-13			
H ₃ AsO ₄	1.41E-11	1.69E-15	3.33E-20	1.78E-24			
H ₃ AsO ₃	4.44E-17	5.55E-24	5.55E-24 3.06E-31				
Cr(OH) ₂ ⁺	2.73E-07	1.40E-07	7.92E-18	2.49E-16			
CrO ₄ ²⁻	7.63E-18	3.30E-07	7.13E-07	1.52E-09			
Cu ⁺	2.94E-10	2.54E-11	2.08E-15	1.98E-16			
Cu ²⁺	1.74E-07	3.32E-09	3.20E-14	2.24E-19			
Fe ²⁺	7.18E-09	2.63E-14	1.06E-21	6.98E-22			
Fe ³⁺	1.95E-16	1.57E-22	7.89E-31	4.75E-35			
HSeO ₃ ⁻	3.79E-06	5.85E-07	1.07E-11	2.97E-12			
SeO ₄ ²⁻	2.59E-11	5.45E-07	6.67E-07	1.31E-11			
HCrO ₄	4.46E-18	1.36E-09	1.56E-11	9.12E-16			
H ₂ CrO ₄ (aq)	6.57E-25	1.41E-18	9.11E-23	1.80E-28			
Cr ₂ O ₇ ²⁻	6.93E-34	6.45E-17	8.99E-21	3.81E-29			
FeAsO ₄	7.08E-09	1.91E-12	7.79E-19	1.70E-23			
FeHAsO ₄ ⁺	1.45E-16	2.77E-22	6.67E-31	6.20E-37			
FeH ₂ AsO ₄ ²⁺	9.42E-19	1.28E-26	1.92E-37	9.81E-45			
CuSeO ₃	1.36E-14	5.62E-15	1.51E-22	4.44E-27			
FeSeO ₃ ⁺	2.23E-12	3.88E-17	4.87E-28	7.98E-32			
Cr ³⁺	3.40E-11	8.88E-16	2.05E-30	2.25E-31			
OH ⁻	5.55E-08	7.85E-06	1.40E-03	4.11E-02			
CuOH ⁺	3.03E-08	8.11E-08	1.26E-10	1.66E-14			
Cu(OH) ₂ (aq)	3.33E-10	1.26E-07	3.30E-08	1.03E-10			
Cu(OH) ₃ -	3.79E-14	2.03E-09	9.48E-08	8.68E-09			
Cu(OH) ₄ ²⁻	1.66E-20	1.26E-13	1.11E-09	3.72E-09			
Cu ₂ (OH) ₂ ²⁺	3.97E-11	2.86E-10	7.22E-16	1.58E-23			
FeOH [†]	1.57E-11	8.08E-15	5.25E-20	6.52E-19			
Fe(OH) ₂ (aq)	6.89E-16	4.99E-17	5.50E-20	1.60E-17			
Fe(OH) ₃	1.21E-17	1.24E-16	2.43E-17	2.09E-13			
FeOH ²⁺	6.87E-12	7.79E-16	5.95E-22	5.43E-25			
Fe(OH) ₂ ⁺	1.47E-07	2.34E-09	2.87E-13	4.96E-15			
Fe(OH) ₃ (aq)	8.71E-09	1.96E-08	4.07E-10	1.65E-10			
Fe(OH) ₄ ⁻	4.50E-11	1.43E-08	5.30E-08	6.33E-07			
Fe2(OH) ₂ ⁴⁺	1.59E-21	2.07E-29	1.49E-41	0.00E+00			
Fe3(OH) ₄ ⁵⁺	3.44E-27	7.23E-37	0.00E+00	0.00E+00			
Cr(OH) ²⁺	4.08E-08	1.49E-10	5.25E-23	8.72E-23			
Cr(OH) ₃ (aq)	5.65E-09	4.09E-07	3.92E-15	2.89E-12			
Cr(OH) ₄	1.25E-11	1.28E-07	2.19E-13	4.75E-09			
CrO ₂ -	1.48E-11	1.52E-07	2.59E-13	5.63E-09			
SeO ₃ ²⁻	8.34E-08	1.83E-06	6.28E-09	6.40E-08			
H ₂ SeO ₃ (aq)	2.93E-10	3.20E-13	3.28E-20	3.09E-22			
FeHSeO ₃ (aq)	1.92E-18	2.38E-25	1.86E-38	1.61E-43			
HSeO ₄	2.35E-16	3.48E-14	2.26E-16	1.01E-43			
AsO ₃ ³⁻	1.36E-31	4.85E-32	1.78E-32	2.43E-26			
HAsO ₃ ²⁻	6.33E-25	4.65E-32 1.59E-27	2.94E-30	8.81E-26			
H ₂ AsO ₃	1.26E-19	2.22E-24	2.94E-30 2.18E-29	1.79E-26			
- ·	4.02E-24	İ					
H ₄ AsO ₃ ⁺ AsO ₄ ³⁻	4.02E-24 4.77E-12	3.56E-33	1.16E-42	1.37E-42			
HAsO ₄ ²⁻		1.64E-09 6.54E-07	2.14E-07 4.31E-07	5.64E-07 2.49E-08			
	2.71E-07						
H ₂ AsO ₄	4.48E-07	7.59E-09	2.66E-11	4.21E-14			

Table G-14. Speciation of As, Cr, Cu, Fe and Se calculated using MINTEQA2: Columbia-Lawson.

Colui	mbia-Lawson.	0	(m a I/I)	
		Concentration	(mol/L)	
Species in Solution	CL-1 CL-2		CL-3	CL-4
H ⁺	pH 5.68, Eh 357 2.09E-06	pH 8.22, Eh 235 6.04E-09	pH 9.66, Eh 122 2.20E-10	pH 11.81, Eh 53 1.65E-12
H ₃ AsO ₄	5.91E-12	9.31E-16	1.25E-18	1.33E-23
H ₃ AsO ₄	1.74E-16	3.03E-21	3.57E-23	4.06E-30
Cr(OH) ₂ ⁺	2.55E-08	5.92E-07	2.28E-08	4.99E-13
CrO ₄ ²⁻	1.65E-23	4.34E-13	•	
CıO₄	1.65E-10	2.89E-09	1.37E-11 2.29E-09	8.99E-07 5.49E-13
Cu ²⁺	3.66E-07	5.58E-08	5.50E-10	1.07E-14
Fe ²⁺	3.95E-08	1.20E-10	6.09E-14	6.94E-21
Fe ³⁺	4.01E-15	1.20E-10 1.06E-19	6.72E-25	6.99E-33
HSeO ₃ ⁻	1.15E-06	5.17E-07	3.33E-08	7.32E-11
SeO ₄ ²⁻	7.31E-14	1.03E-10	2.12E-11	7.32E-11 7.28E-10
HCrO ₄	1.11E-22	8.42E-15	9.49E-15	3.72E-12
H ₂ CrO ₄ (aq)	1.88E-28	4.11E-23	9.49E-15 1.67E-24	4.37E-24
Cr ₂ O ₇ ²⁻			3.16E-27	
	4.29E-43	2.47E-27		5.45E-22
FeAsO ₄ FeHAsO ₄ ⁺	4.05E-11 9.51E-18	7.03E-12 4.76E-21	1.21E-15 2.98E-26	2.22E-22 4.11E-35
FeH ₂ AsO ₄ ²⁺			2.36E-31	2.74E-42
CuSeO ₃	7.09E-19 7.57E-16	1.02E-24 1.80E-14	3.09E-16	1.39E-21
FeSeO ₃ ⁺	1.22E-12	5.02E-15	5.45E-20	1.04E-28
Cr ³⁺	4.19E-10	8.08E-14	4.23E-18	7.42E-27
OH.	4.83E-09	1.67E-06	4.63E-05	6.93E-03
CuOH ⁺	5.55E-09	2.93E-07		1.81E-10
	5.33E-12	9.75E-08	7.86E-08	2.20E-07
Cu(OH) ₂ (aq) Cu(OH) ₃	5.28E-17	3.35E-10	7.18E-07 6.82E-08	3.14E-06
Cu(OH) ₄ ²⁻	2.01E-24	4.43E-15		
Cu ₂ (OH) ₂ ²⁺	1.34E-12	3.72E-09	2.51E-11 2.70E-10	1.95E-07 1.61E-15
FeOH ⁺	7.53E-12	7.96E-12	1.10E-13	1.48E-18
Fe(OH) ₂ (aq)	2.88E-17	1.05E-14	3.98E-15	7.17E-18
Fe(OH) ₃	4.39E-20	5.58E-15	5.83E-14	1.57E-14
FeOH ²⁺	1.24E-11	1.13E-13	1.94E-17	2.13E-23
Fe(OH) ₂ ⁺	2.31E-08	7.32E-08	3.41E-10	4.44E-14
Fe(OH) ₃ (aq)	1.19E-10	1.31E-07	1.68E-08	2.91E-10
Fe(OH) ₄	5.36E-14	2.05E-08	7.22E-08	1.88E-07
Fe2(OH) ₂ ⁴⁺	5.14E-21	4.31E-25	1.30E-32	2.52E-44
Fe3(OH) ₄ ⁵⁺	1.74E-27	4.63E-31	6.73E-41	0.00E+00
Cr(OH) ²⁺	4.37E-08	2.93E-09	4.14E-12	7.65E-19
Cr(OH) ₃ (aq)	4.61E-11	3.71E-07	3.91E-07	1.14E-09
Cr(OH) ₄	8.86E-15	2.47E-08	7.21E-07	3.16E-07
CrO ₂ -	1.05E-14	2.93E-08	8.55E-07	3.74E-07
SeO ₃ ²⁻	2.20E-09	3.43E-07	6.17E-07	2.28E-07
H ₂ SeO ₃ (aq)	1.02E-09	1.33E-12	3.09E-15	4.53E-20
FeHSeO ₃ (aq)	1.20E-17	1.43E-22	5.70E-29	9.20E-40
HSeO ₄	7.61E-18	3.10E-17	2.28E-19	4.66E-20
AsO ₃ ³⁻	3.49E-34	2.54E-31	6.47E-29	3.51E-29
HAsO ₃ ²⁻	1.87E-26	3.93E-26	3.57E-25	1.02E-27
H ₂ AsO ₃	4.27E-20	2.58E-22	8.41E-23	1.43E-27
H ₄ AsO ₃ ⁺	1.80E-22	9.05E-30	3.89E-33	3.32E-42
AsO ₄ ³⁻	1.31E-15	8.63E-12	2.52E-10	1.27E-08
HAsO ₄ ²⁻	8.60E-10	1.63E-08	1.69E-08	4.51E-09
H ₂ AsO ₄	1.63E-08	8.91E-10	3.32E-11	5.25E-14
1 12/ 13/04	1.00L-00	0.01L-10	0.02L-11	J.ZJL-14

Table G-15. Speciation of As, Cr, Cu, Fe and Se calculated using MINTEQA2: Columbia-Kamm.

	Concentration (mol/L)						
Species in Solution	CK-1	CK-2	CK-3 CK-4				
•	pH 5.41, Eh 411	pH 7.81, Eh 303	pH 10.01, Eh 182	pH 11.86, Eh 68			
H ⁺	3.90E-06	1.55E-08	9.86E-11	1.48E-12			
H ₃ AsO ₄	1.12E-11	5.66E-15	2.43E-19	9.39E-24			
H ₃ AsO ₃	1.71E-17	6.12E-22	6.12E-22 1.29E-26				
Cr(OH) ₂ ⁺	5.90E-08	1.48E-06	5.69E-09	8.35E-14			
CrO ₄ ²⁻	5.03E-22	1.05E-11	4.81E-07	1.76E-06			
Cu⁺	3.60E-11	3.32E-10	2.02E-11	3.46E-14			
Cu ²⁺	6.58E-07	9.03E-08	5.06E-11	1.22E-15			
Fe ²⁺	3.69E-08	3.15E-10	4.47E-16	1.00E-22			
Fe ³⁺	3.08E-14	3.92E-18	5.18E-26	1.85E-34			
HSeO ₃ ⁻	1.21E-06	7.48E-07	1.42E-08	2.82E-11			
SeO ₄ ²⁻	8.00E-13	1.75E-09	1.09E-08	1.29E-09			
HCrO ₄	6.29E-21	5.25E-13	1.48E-10	6.39E-12			
H ₂ CrO ₄ (aq)	1.98E-26	6.58E-21	1.16E-20	6.68E-24			
Cr ₂ O ₇ ²⁻	1.38E-39	9.60E-24	7.73E-19	1.62E-21			
FeAsO ₄	9.09E-11	9.30E-11	1.98E-16	5.67E-24			
FeHAsO ₄ ⁺	3.98E-17	1.62E-19	2.19E-27	9.40E-37			
FeH ₂ AsO ₄ ²⁺	5.53E-18	8.95E-23	7.78E-33	5.61E-44			
CuSeO ₃	7.66E-16	1.64E-14	2.67E-17	6.76E-23			
FeSeO ₃ ⁺	5.25E-12	1.05E-13	3.91E-21	1.15E-30			
Cr ³⁺	3.37E-09	1.34E-12	2.16E-19	1.02E-27			
OH ⁻	2.60E-09	6.51E-07	1.04E-04	7.81E-03			
CuOH⁺	5.34E-09	1.85E-07	1.61E-08	2.30E-11			
Cu(OH) ₂ (aq)	2.75E-12	2.39E-08	3.27E-07	3.13E-08			
Cu(OH) ₃	1.47E-17	3.19E-11	6.97E-08	5.01E-07			
Cu(OH) ₄ ²⁻	3.01E-25	1.64E-16	5.80E-11	3.53E-08			
Cu ₂ (OH) ₂ ²⁺	1.24E-12	1.48E-09	1.13E-11	2.62E-17			
FeOH ⁺	3.78E-12	8.12E-12	1.79E-15	2.37E-20			
Fe(OH) ₂ (aq)	7.74E-18	4.19E-15	1.45E-16	1.28E-19			
Fe(OH) ₃	6.35E-21	8.62E-16	4.76E-15	3.17E-16			
FeOH ²⁺	5.08E-11	1.63E-12	3.30E-18	6.19E-25			
Fe(OH) ₂ ⁺	5.08E-08	4.10E-07	1.29E-10	1.43E-15			
Fe(OH) ₃ (aq)	1.41E-10	2.86E-07	1.41E-08	1.05E-11			
Fe(OH) ₄	3.40E-14	1.73E-08	1.37E-07	7.63E-09			
Fe2(OH) ₂ ⁴⁺	8.73E-20	8.91E-23	3.86E-34	0.00E+00			
Fe3(OH) ₄ ⁵⁺	6.53E-26	5.36E-28	7.69E-43	0.00E+00			
Cr(OH) ²⁺	1.89E-07	1.88E-08	4.66E-13	1.15E-19			
Cr(OH)₃ (aq)	5.72E-11	3.61E-07	2.19E-07	2.14E-10			
Cr(OH) ₄	5.91E-15	9.36E-09	9.04E-07	6.65E-08			
CrO ₂	7.00E-15	1.11E-08	1.07E-06	7.87E-08			
SeO ₃ ²⁻	1.24E-09	1.93E-07	5.93E-07	9.97E-08			
H ₂ SeO ₃ (aq)	2.00E-09	4.93E-12	5.86E-16	1.55E-20			
FeHSeO ₃ ²⁺	9.68E-17	7.66E-21	1.84E-30	9.16E-42			
HSeO ₄	1.55E-16	1.35E-15	5.22E-17	7.28E-20			
AsO ₃ ³⁻	5.34E-36	3.02E-33	2.69E-31	8.95E-30			
HAsO ₃ ²⁻	5.32E-28	1.20E-27	6.53E-28	2.28E-28			
H ₂ AsO ₃	2.25E-21	2.03E-23	6.82E-26	2.82E-28			
H ₄ AsO ₃ ⁺	3.29E-23	4.71E-30	6.29E-37	5.19E-43			
AsO ₄ ³⁻	3.89E-16	3.09E-12	5.62E-10	1.31E-08			
HAsO ₄ ²⁻	4.72E-10	1.50E-08	1.66E-08	4.08E-09			
H ₂ AsO ₄	1.66E-08	2.11E-09	1.44E-11	4.19E-14			

Table G-16. Speciation of As, Cr, Cu, Fe and Se calculated using MINTEQA2: Columbia-Red Wing.

Colui	mbia-Red Wing.	Canaantust!	(m al/l)	
		Concentration	(mol/L)	1
Species in Solution	CR-1 CR-2		CR-3	CR-4
H ⁺	pH 6.18, Eh 237 6.62E-07	pH 8.23, Eh 187 5.90E-09	pH 10.53, Eh 93 3.00E-11	pH 11.97, Eh -43 1.16E-12
H ₃ AsO ₄	1.69E-12	8.89E-16	2.00E-20	4.33E-24
H ₃ AsO ₃	5.67E-14	1.16E-19	9.89E-26	1.12E-27
Cr(OH) ₂ ⁺	2.32E-07	1.65E-06	7.27E-10	7.72E-13
CrO ₄ ²⁻	1.23E-25	5.09E-15	2.52E-09	1.78E-10
Cu ⁺	2.12E-08	1.30E-08	5.17E-11	1.09E-12
Cu ²⁺	4.41E-07	3.86E-08	4.12E-12	5.27E-16
Fe ²⁺	2.60E-08	2.48E-11	1.20E-16	2.81E-21
Fe ³⁺	2.47E-17	3.37E-21	4.48E-28	7.18E-35
HSeO ₃ ⁻	1.32E-06	6.01E-07	2.21E-09	1.41E-11
SeO ₄ ²⁻	2.33E-16	3.06E-12	6.16E-11	2.50E-13
HCrO ₄	2.62E-25	9.64E-17	2.30E-13	4.90E-16
H ₂ CrO ₄ (aq)	1.40E-31	4.59E-25	5.42E-24	3.94E-28
Cr ₂ O ₇ ²⁻	0.00E+00	3.23E-31	1.89E-24	9.72E-30
FeAsO ₄	2.26E-12	2.29E-13	4.81E-18	2.01E-24
FeHAsO ₄ ⁺	1.68E-19	1.51E-22	1.62E-29	2.61E-37
FeH ₂ AsO ₄ ²⁺	3.96E-21	3.18E-26	1.77E-35	1.26E-44
CuSeO ₃	3.32E-15	1.48E-14	1.09E-18	1.80E-23
FeSeO ₃ ⁺	2.74E-14	1.90E-16	1.64E-23	2.68E-31
Cr ³⁺	3.81E-10	2.15E-13	2.65E-21	6.05E-27
OH.	1.53E-08	1.71E-06	3.47E-04	1.01E-02
CuOH ⁺	2.11E-08	2.08E-07	4.25E-09	1.24E-11
Cu(OH) ₂ (aq)	6.41E-11	7.07E-08	2.85E-07	2.16E-08
Cu(OH) ₃ -	2.01E-15	2.49E-10	2.02E-07	4.50E-07
Cu(OH) ₄ ²⁻	2.42E-22	3.37E-15	5.69E-10	4.18E-08
Cu ₂ (OH) ₂ ²⁺	1.93E-11	1.87E-09	8.03E-13	7.78E-18
FeOH ⁺	1.57E-11	1.68E-12	1.55E-15	8.37E-19
Fe(OH) ₂ (aq)	1.90E-16	2.27E-15	4.14E-16	5.78E-18
Fe(OH) ₃	9.17E-19	1.23E-15	4.54E-14	1.86E-14
FeOH ²⁺	2.41E-13	3.69E-15	9.13E-20	2.97E-25
Fe(OH) ₂ ⁺	1.42E-09	2.44E-09	1.16E-11	8.64E-16
Fe(OH) ₃ (aq)	2.33E-11	4.47E-09	4.18E-09	8.07E-12
Fe(OH) ₄	3.31E-14	7.12E-10	1.35E-07	7.63E-09
Fe2(OH) ₂ ⁴⁺	1.96E-24	4.57E-28	3.12E-37	0.00E+00
Fe3(OH) ₄ ⁵⁺	4.08E-32	1.64E-35	0.00E+00	0.00E+00
Cr(OH) ²⁺	1.26E-07	7.97E-09	1.83E-14	8.49E-19
Cr(OH) ₃ (aq)	1.33E-09	1.06E-06	9.18E-08	2.52E-09
Cr(OH) ₄	8.07E-13	7.21E-08	1.27E-06	1.02E-06
CrO ₂	9.56E-13	8.54E-08	1.50E-06	1.21E-06
SeO ₃ ²⁻	8.01E-09	4.09E-07	3.12E-07	6.60E-08
H ₂ SeO ₃ (aq)	3.72E-10	1.51E-12	2.74E-17	5.97E-21
FeHSeO ₃ ²⁺	8.55E-20	5.29E-24	2.38E-33	1.69E-42
HSeO ₄	7.68E-21	8.97E-19	8.71E-20	1.07E-23
AsO ₃ ³⁻	3.60E-30	1.05E-29	7.96E-29	3.26E-26
HAsO ₃ ²⁻	6.12E-23	1.58E-24	5.65E-26	6.18E-25
H ₂ AsO ₃	4.41E-17	1.01E-20	1.75E-24	5.78E-25
H ₄ AsO ₃ ⁺	1.86E-20	3.40E-28	1.47E-36	6.41E-40
AsO ₄ ³⁻	1.19E-14	8.86E-12	1.78E-09	1.40E-08
HAsO ₄ ²⁻	2.46E-09	1.63E-08	1.54E-08	3.23E-09
H ₂ AsO ₄	1.47E-08	8.71E-10	3.96E-12	2.51E-14

Table G-17. Speciation of As, Cr, Cu, Fe and Se calculated using MINTEQA2: Columbia-MnRoad.

	Concentration (mol/L)							
Species in Solution	CM-1	CM-3	·					
·	pH 5.80, Eh 324	pH 8.69, Eh 177	pH 10.71, Eh 117	pH 11.71, Eh 14				
H ⁺	1.59E-06	2.05E-09	1.99E-11	2.07E-12				
H ₃ AsO ₄	4.41E-12	1.10E-16	8.16E-21	2.60E-23				
H ₃ AsO ₃	9.73E-16	3.77E-21	3.77E-21 2.71E-27					
Cr(OH) ₂ ⁺	1.90E-07	6.67E-07	2.54E-10	2.22E-12				
CrO ₄ ²⁻	1.37E-23	3.69E-13	1.77E-07	1.04E-08				
Cu ⁺	1.11E-09	4.19E-09	1.07E-11	3.72E-13				
Cu ²⁺	6.82E-07	8.46E-09	2.20E-12	1.56E-15				
Fe ²⁺	9.82E-08	1.59E-12	5.02E-19	3.16E-21				
Fe ³⁺	2.77E-15	1.46E-22	4.87E-30	6.76E-34				
HSeO ₃ ⁻	1.38E-06	3.15E-07	2.50E-09	4.01E-11				
SeO ₄ ²⁻	1.54E-14	1.77E-11	1.59E-09	9.43E-12				
HCrO ₄	6.97E-23	2.42E-15	1.06E-11	5.52E-14				
H ₂ CrO ₄ (aq)	8.93E-29	4.00E-24	1.64E-22	8.23E-26				
Cr ₂ O ₇ ²⁻	1.70E-43	2.04E-28	4.00E-21	1.18E-25				
FeAsO ₄	4.75E-11	2.94E-14	7.17E-20	2.24E-23				
FeHAsO ₄ ⁺	8.47E-18	6.75E-24	1.60E-31	5.20E-36				
FeH ₂ AsO ₄ ²⁺	4.80E-19	4.93E-28	1.17E-37	4.27E-43				
CuSeO ₃	2.23E-15	4.90E-15	9.75E-19	9.14E-23				
FeSeO ₃ ⁺	1.32E-12	1.24E-17	2.97E-25	4.66E-30				
Cr ³⁺	1.80E-09	1.05E-14	4.16E-22	4.96E-26				
OH ⁻	6.37E-09	4.94E-06	5.26E-04	5.47E-03				
CuOH⁺	1.36E-08	1.31E-07	3.39E-09	2.14E-11				
Cu(OH) ₂ (aq)	1.72E-11	1.29E-07	3.43E-07	2.08E-08				
Cu(OH) ₃	2.25E-16	1.30E-09	3.70E-07	2.34E-07				
Cu(OH) ₄ ²⁻	1.13E-23	5.10E-14	1.59E-09	1.13E-08				
Cu ₂ (OH) ₂ ²⁺	8.04E-12	7.44E-10	5.15E-13	2.22E-17				
FeOH ⁺	2.47E-11	3.09E-13	9.76E-18	5.47E-19				
Fe(OH) ₂ (aq)	1.24E-16	1.21E-15	3.93E-18	2.12E-18				
Fe(OH) ₃	2.50E-19	1.89E-15	6.54E-16	3.67E-15				
FeOH ²⁺	1.12E-11	4.60E-16	1.48E-21	1.69E-24				
Fe(OH) ₂ ⁺	2.76E-08	8.76E-10	2.81E-13	2.86E-15				
Fe(OH) ₃ (aq)	1.88E-10	4.63E-09	1.53E-10	1.50E-11				
Fe(OH) ₄ -	1.11E-13	2.13E-09	7.49E-09	7.63E-09				
Fe2(OH) ₂ ⁴⁺	4.25E-21	7.16E-30	8.41E-41	0.00E+00				
Fe3(OH) ₄ ⁵⁺	1.72E-27	9.25E-38	0.00E+00	0.00E+00				
Cr(OH) ²⁺	2.47E-07	1.12E-09	4.28E-15	4.20E-18				
Cr(OH)₃ (aq)	4.52E-10	1.23E-06	4.84E-08	4.07E-09				
Cr(OH) ₄	1.15E-13	2.43E-07	1.01E-06	8.86E-07				
CrO ₂	1.36E-13	2.87E-07	1.20E-06	1.05E-06				
SeO ₃ ²⁻	3.48E-09	6.19E-07	5.40E-07	9.74E-08				
H ₂ SeO ₃ (aq)	9.28E-10	2.74E-13	2.04E-17	3.15E-20				
FeHSeO ₃ ²⁺	9.92E-18	1.20E-25	2.87E-35	5.08E-41				
HSeO ₄	1.22E-18	1.80E-18	1.47E-18	7.75E-22				
AsO ₃ ³⁻	4.50E-33	8.17E-30	7.82E-30	1.07E-27				
HAsO ₃ ²⁻	1.83E-25	4.28E-25	3.60E-27	4.07E-26				
H ₂ AsO ₃	3.16E-19	9.50E-22	7.27E-26	7.32E-26				
H ₄ AsO ₃ ⁺	7.66E-22	3.83E-30	2.67E-38	2.69E-40				
AsO ₄ ³⁻	2.25E-15	2.65E-11	2.60E-09	1.18E-08				
HAsO ₄ ²⁻	1.12E-09	1.69E-08	1.46E-08	5.44E-09				
H ₂ AsO ₄	1.60E-08	3.12E-10	2.45E-12	8.14E-14				

Table G-18. Speciation of As, Cr, Cu, Fe and Se calculated using MINTEQA2: Columbia-sand.

	Concentration (mol/L)						
Species in Solution	CS-1	CS-2	CS-3	CS-4			
·	pH 5.76, Eh 259	pH 6.27, Eh 223	pH 9.30, Eh 211	pH 12.08, Eh 92			
H ⁺	1.75E-06	5.39E-07	5.03E-10	9.07E-13			
H ₃ AsO ₄	4.70E-12	1.31E-12	6.66E-18	1.95E-24			
H ₃ AsO ₃	1.97E-13	8.63E-14	9.71E-25	8.28E-33			
Cr(OH) ₂ ⁺	1.75E-09	2.96E-09	1.80E-07	3.84E-17			
CrO ₄ ²⁻	3.71E-29	1.07E-27	2.43E-08	2.92E-07			
Cu⁺	4.95E-08	5.21E-08	7.87E-11	6.25E-16			
Cu ²⁺	2.47E-06	6.33E-07	6.01E-10	5.93E-17			
Fe ²⁺	1.61E-05	2.50E-06	3.54E-15	7.33E-23			
Fe ³⁺	3.70E-14	1.39E-15	1.24E-24	3.76E-34			
HSeO ₃ -	8.59E-07	9.75E-07	1.25E-07	5.16E-12			
SeO ₄ ²⁻	4.70E-17	1.08E-16	6.75E-09	7.35E-09			
HCrO ₄	2.04E-28	1.85E-27	3.89E-11	6.07E-13			
H ₂ CrO ₄ (aq)	2.86E-34	8.01E-34	1.57E-20	3.75E-25			
Cr ₂ O ₇ ²⁻	0.00E+00	0.00E+00	5.30E-20	1.52E-23			
FeAsO ₄	4.93E-10	1.81E-10	1.00E-15	9.31E-24			
FeHAsO ₄ ⁺	9.68E-17	1.10E-17	5.65E-26	9.48E-37			
FeH ₂ AsO ₄ ²⁺	6.10E-18	2.11E-19	1.02E-30	3.64E-44			
CuSeO ₃	4.47E-15	4.30E-15	5.58E-16	9.07E-25			
FeSeO ₃ ⁺	9.65E-12	1.38E-12	1.68E-19	6.04E-31			
Cr ³⁺	2.07E-11	3.25E-12	1.73E-16	1.96E-31			
OH ⁻	5.84E-09	1.88E-08	2.02E-05	1.32E-02			
CuOH ⁺	4.42E-08	3.72E-08	3.77E-08	1.75E-12			
Cu(OH)₂ (aq)	5.08E-11	1.39E-10	1.50E-07	3.88E-09			
Cu(OH) ₃ -	6.08E-16	5.35E-15	6.22E-09	1.05E-07			
Cu(OH) ₄ ²⁻	2.83E-23	7.96E-22	9.97E-13	1.30E-08			
Cu ₂ (OH) ₂ ²⁺	8.56E-11	5.99E-11	6.17E-11	1.58E-19			
FeOH [†]	3.63E-09	1.85E-09	2.80E-15	2.73E-20			
Fe(OH) ₂ (aq)	1.66E-14	2.74E-14	4.45E-17	2.41E-19			
Fe(OH) ₃	3.06E-17	1.63E-16	2.84E-16	1.01E-15			
FeOH ²⁺	1.34E-10	1.65E-11	1.58E-17	1.91E-24			
Fe(OH) ₂ ⁺	2.95E-07	1.19E-07	1.22E-10	6.95E-15			
Fe(OH) ₃ (aq)	1.82E-09	2.40E-09	2.61E-09	8.28E-11			
Fe(OH) ₄	9.89E-13	4.20E-12	4.91E-09	1.02E-07			
Fe2(OH) ₂ ⁴⁺	6.26E-19	9.28E-21	8.51E-33	0.00E+00			
Fe3(OH) ₄ ⁵⁺	2.83E-24	1.64E-26	1.55E-41	0.00E+00			
Cr(OH) ²⁺	2.53E-09	1.31E-09	7.46E-11	3.37E-23			
Cr(OH) ₃ (aq)	3.77E-12	2.08E-11	1.35E-06	1.60E-13			
Cr(OH) ₄	8.76E-16	1.56E-14	1.09E-06	8.41E-11			
CrO ₂ -	1.04E-15	1.85E-14	1.29E-06	9.96E-11			
SeO ₃ ²⁻	2.01E-09	7.29E-09	1.01E-06	3.19E-08			
H ₂ SeO ₃ (aq)	6.32E-10	2.23E-10	2.67E-14	1.68E-21			
FeHSeO ₃ ²⁺	8.05E-17	3.51E-18	4.00E-28	3.06E-42			
HSeO ₄	4.00E-21	2.89E-21	1.67E-16	2.37E-19			
AsO ₃ ³⁻	7.23E-31	1.03E-29	1.45E-31	5.64E-31			
HAsO ₃ ²⁻	3.14E-23	1.42E-22	1.84E-27	7.91E-30			
H ₂ AsO ₃	5.86E-17	8.27E-17	9.98E-25	5.57E-30			
H ₄ AsO ₃ ⁺	1.71E-19	2.30E-20	2.42E-34	4.20E-45			
AsO ₄ ³⁻	1.91E-15	1.74E-14	1.10E-10	1.47E-08			
HAsO ₄ ²⁻	1.01E-09	2.91E-09	1.70E-08	2.51E-09			
H ₂ AsO ₄	1.57E-08	1.41E-08	7.68E-11	1.47E-14			
	1.0. = 00		7.00L 11	1. 77 = 17			



SATURATION INDICES FOR ALL MINERALS CALCULATED USING MINTEQA2

Table H-1. Saturation indices for all minerals calculated using MINTEQA2: Dewey

i abio i i i	Saturation Index			
Solid/Mineral	D-1	D-2	D-3	D-4
00114,111110141	pH 5.81	pH 7.95	pH 10.25	pH 12.25
CaNaAsO _{4.} 7.5H ₂ O	-13.732	-6.867	-4.903	-11.611
Ca ₅ (AsO ₄) ₃ OH	-38.749	-16.549	-9.674	-27.249
Ca ₄ (OH) ₂ (AsO ₄) ₂ :4H ₂ O	-37.801	-20.34	-13.453	-26.06
Mg ₃ (AsO4) ₂	-24.315	-10.815	-16.047	-30.212
FeAsO ₄	-12.655	-10.344	-13.009	-19.126
Cd ₃ (AsO ₄) ₂	-28.088	-19.838	-16.319	-28.292
Cu ₃ (AsO ₄) ₂	-23.163	-14.453	-19.081	-32.739
Al ₂ (SeO ₃) ₃	-10.222	-17.914	-28.725	-47.572
CaSeO ₃	-4.230	-2.868	-2.943	-9.117
CaSeO ₃ :H ₂ O	-5.043	-3.681	-3.756	-9.930
CdSeO ₃	-8.090	-8.468	-8.514	-14.935
CuSeO ₃	-7.649	-7.873	-10.635	-17.618
Fe ₂ (SeO ₃) ₃	-14.064	-18.823	-27.811	-47.336
Fe ₂ (SeO ₃) ₃ ,6H ₂ O	-41.760	-46.520	-55.510	-75.034
MgSeO ₃	-4.046	-2.673	-5.637	-12.789
Na ₂ SeO ₃	-7.727	-6.098	-5.676	-14.036
ZnSeO ₃	-4.295	-5.052	-6.516	-12.427
ZnSeO ₃ .H ₂ O	-6.858	-7.615	-9.079	-14.990
SeO ₂				
-	-12.544	-15.175	-18.707	-23.548
Al(OH) ₃ (am)	-0.921	-0.821	-0.929	-3.091
BOEHMITE	1.304	1.404	1.296	-0.866
DIASPORE	3.009	3.109	3.001	0.839
GIBBSITE	1.588	1.688	1.580	-0.582
Zn(OH) ₂ (am)	-6.213	-4.338	-2.271	-3.341
Zn(OH) ₂	-5.939	-4.064	-1.997	-3.067
Zn(OH) ₂ (beta)	-5.493	-3.618	-1.551	-2.621
Zn(OH) ₂ (gamma)	-5.473	-3.598	-1.531	-2.601
Zn(OH) ₂ (epsilon)	-5.273	-3.398	-1.331	-2.401
ZnO (active)	-4.924	-3.050	-0.982	-2.052
ZINCITE	-5.070	-3.195	-1.128	-2.198
Cd(OH) ₂ (am)	-9.844	-7.590	-4.105	-5.685
Cd(OH) ₂	-9.758	-7.504	-4.019	-5.599
MONTEPONITE	-11.214	-8.961	-5.475	-7.055
Cu(OH) ₂	-3.926	-1.519	-0.750	-2.892
TENORITE	-2.893	-0.486	0.283	-1.859
FERRIHYDRITE	0.212	1.779	2.582	0.081
GOETHITE	2.915	4.482	5.285	2.784
Cr(OH) ₃ (am)	-2.020	0.454	1.777	-0.059
Cr(OH)₃	-4.106	-1.632	-0.309	-2.145
BRUCITE	-7.633	-3.630	-3.062	-5.373
PERICLASE	-12.371	-8.367	-7.799	-10.110
Mg(OH) ₂ (active)	-9.583	-5.580	-5.012	-7.323
LIME	-23.760	-19.767	-16.310	-17.643
PORTI ANDITE	-13.867	-9 874	-6 418	-7.751
		0.0.	00	
Ba(OH) ₂ .8H ₂ O	-19.342	-15.366	-11.266	-11.412
As ₂ O ₅	-38.351	-36.862	-43.799	-51.032
Al ₂ O ₃	0.114	0.315	0.099	-4.225
HEMATITE	8.233	11.367	12.973	7.971
MAGHEMITE	0.429	3.563	5.169	0.167
LEPIDOCROCITE	2.035	3.602	4.405	1.904
Cr ₂ O ₃	-3.174	1.774	4.420	0.748
SPINEL	-7.867	-3.663	-3.311	-9.946
MAGNESIOFERRITE	-0.832	6.306	8.480	1.168
NATRON	-10.781	-6.524	-2.572	-6.090
CUPRIC FERRITE	5.577	11.118	13.494	6.351
MgCr ₂ O ₄	-12.519	-3.567	-0.353	-6.336
ZnCl2	-14.388	-16.774	-19.233	-24.391
Zn ₂ (OH) ₃ CI	-9.468	-7.849	-5.978	-10.162
Zn ₅ (OH) ₈ Cl ₂	-20.792	-15.681	-9.870	-19.310
CdCl ₂	-9.054	-11.061	-12.103	-17.771
CdCl ₂ .H ₂ O	-8.022	-10.029	-11.071	-16.739
	-7.807	-9.814	-10.856	-16.524
CdCl ₂ .2.5H ₂ O		-6.327	-5.106	-8.730
	-6.451		-20.719	-26.949
CdCl ₂ .2.5H ₂ O	-6.451 -15.109	-16.962	20.7	
CdCl ₂ .2.5H ₂ O CdOHCl		-16.962 -2.011	-2.736	-9.063
CdCl ₂ .2.5H ₂ O CdOHCI MELANOTHALLITE	-15.109			-9.063 2.341
CdCl ₂ .2.5H ₂ O CdOHCI MELANOTHALLITE ATACAMITE Fe(OH) _{2.7} Cl _{0.3}	-15.109 -4.695 4.403	-2.011 5.331	-2.736 5.455	2.341
CdCl ₂ .2.5H ₂ O CdOHCI MELANOTHALLITE ATACAMITE Fe(OH) _{2.7} Cl _{0.3} CrCl ₃	-15.109 -4.695 4.403 -38.283	-2.011 5.331 -42.200	-2.736 5.455 -47.668	2.341 -55.635
CdCl ₂ .2.5H ₂ O CdOHCI MELANOTHALLITE ATACAMITE Fe(OH) _{2.7} Cl _{0.3} CrCl ₃ HALITE	-15.109 -4.695 4.403 -38.283 -3.612	-2.011 5.331 -42.200 -3.613	-2.736 5.455 -47.668 -3.900	2.341 -55.635 -7.703
CdCl ₂ .2.5H ₂ O CdOHCI MELANOTHALLITE ATACAMITE Fe(OH) _{2.7} Cl _{0.3} CrCl ₃ HALITE SMITHSONITE	-15.109 -4.695 4.403 -38.283 -3.612 -5.383	-2.011 5.331 -42.200 -3.613 -3.509	-2.736 5.455 -47.668 -3.900 -1.441	2.341 -55.635 -7.703 -2.511
CdCl ₂ .2.5H ₂ O CdOHCI MELANOTHALLITE ATACAMITE Fe(OH) _{2.7} Cl _{0.3} CrCl ₃ HALITE SMITHSONITE ZnCO ₃ .H ₂ O	-15.109 -4.695 4.403 -38.283 -3.612 -5.383 -5.126	-2.011 5.331 -42.200 -3.613 -3.509 -3.252	-2.736 5.455 -47.668 -3.900 -1.441 -1.184	2.341 -55.635 -7.703 -2.511 -2.254
CdCl ₂ .2.5H ₂ O CdOHCI MELANOTHALLITE ATACAMITE Fe(OH) _{2.7} Cl _{0.3} CrCl ₃ HALITE SMITHSONITE	-15.109 -4.695 4.403 -38.283 -3.612 -5.383	-2.011 5.331 -42.200 -3.613 -3.509	-2.736 5.455 -47.668 -3.900 -1.441	2.341 -55.635 -7.703 -2.511

Saturation Index					
Calid/Minaral	D-1	D-2		D.4	
Solid/Mineral			D-3	D-4	
AZUDITE	pH 5.81	pH 7.95	pH 10.25	pH 12.25	
ADTINITE	-12.139	-4.918	-2.610	-9.035	
ARTINITE HYDROMAGNESITE	-12.832 -31.771	-4.825 -11.752	-3.689 -8.913	-8.311 -20.467	
MAGNESITE	-4.974	-0.970		-20.407	
NESQUEHONITE	-4.974 -7.772	-3.769	-0.402 -3.201	-2.713 -5.512	
ARAGONITE	-4.372	-0.379	3.077	1.745	
CALCITE	-4.233	-0.240	3.216	1.884	
DOLOMITE (ordered)	-8.052	-0.240	3.969	0.326	
DOLOMITE (disordered)	-8.602	-0.605	3.419	-0.224	
HUNTITE (disordered)	-20.042	-4.037	1.123	-7.142	
STRONTIANITE	-5.036	-1.060	2.883	2.382	
WITHERITE	-8.001	-4.022	0.079	-0.068	
THERMONATRITE	-12.704	-8.445	-4.492	-8.010	
AIOHSO ₄	-0.463	-4.381	-8.845	-14.850	
Al ₄ (OH) ₁₀ SO ₄	3.245	-0.373	-5.162	-17.653	
Zn ₂ (OH ₎₂ SO ₄	-8.549	-8.819	-9.039	-15.023	
Zn ₄ (OH) ₆ SO ₄	-16.927	-13.448	-9.533	-17.658	
$Zn_3O(SO_4)_2$	-27.271	-29.684	-32.192	-43.090	
ZINCOSITE	-11.240	-13.384	-15.672	-20.586	
ZnSO ₄ .H ₂ O	-6.675	-8.820	-11.108	-16.021	
BIANCHITE	-5.562	-7.708	-9.996	-14.910	
GOSLARITE	-5.319	-7.464	-9.753	-14.667	
Cd ₃ (OH) ₄ SO ₄	-24.473	-21.731	-15.631	-24.215	
Cd ₃ OH ₂ (SO ₄) ₂	-22.195	-23.471	-21.727	-34.154	
Cd ₄ (OH) ₆ SO ₄	-26.427	-21.431	-11.846	-22.010	
CdSO ₄	-9.514	-11.278	-12.149	-17.572	
CdSO ₄ .H ₂ O	-7.962	-9.727	-10.598	-16.021	
CdSO ₄ .2.67H ₂ O	-7.820	-9.585	-10.456	-15.880	
ANTLERITE	-8.116	-4.914	-6.961	-17.230	
BROCHANTITE	-9.802	-4.193	-5.471	-17.882	
LANGITE	-12.071	-6.463	-7.741	-20.151	
CuOCuSO ₄	-14.377	-13.581	-16.397	-24.525	
CuSO ₄	-11.764	-13.375	-16.961	-22.946	
CHALCANTHITE	-6.198	-7.810	-11.397	-17.382	
Fe ₂ (SO ₄) ₃	-30.176	-39.097	-50.558	-67.089	
H-JAROSITE	-4.840	-8.177	-14.480	-29.668	
Na-JAROSITE	-0.945	-2.151	-6.477	-23.425	
EPSOMITE	-2.254	-2.271	-6.059	-12.213	
ANHYDRITE	-0.275	-0.301	-1.200	-6.376	
GYPSUM	-0.031	-0.057	-0.956	-6.132	
CELESTITE	0.387	0.344	-0.069	-4.413	
BARITE	1.482	1.442	1.187	-2.803	
MIRABILITE THENARDITE	-2.905 -4.314	-2.667 -4.073	-3.071 -4 475	-10.432 -11.837	
THEIWINDITE				11.007	
CuSeO ₃ .2H ₂ O Fe ₂ (SeO ₃) ₃ .2H ₂ O	-8.186 -9.823	-8.410 14.592	-11.172	-18.155 -43.096	
Fe ₂ (OH) ₄ SeO ₃	-7.164	-14.582 -6.662	-23.571 -8.587	-18.430	
MgSeO ₃ .6H ₂ O	-6.278	-4.906	-7.871	-15.022	
CaSeO ₃ .2H ₂ O	-6.299	-4.938	-5.013	-11.187	
SrSeO ₃	-7.378	-6.033	-5.622	-10.964	
BaSeO ₃	-9.173	-7.825	-7.256	-12.243	
Na ₂ SeO ₃ .5H ₂ O	-13.151	-11.523	-11.102	-19.462	
Zn ₃ (PO ₄) ₂ .4H ₂ O	-8.119	-10.063	-12.224	-22.953	
Cd ₃ (PO ₄) ₂	-18.053	-18.858	-16.766	-29.025	
Cu ₃ (PO ₄) ₂	-11.219	-11.563	-17.618	-31.562	
Cu ₃ (PO ₄) ₂ .3H ₂ O	-12.957	-13.302	-19.358	-33.301	
STRENGITE	-1.358	-3.575	-6.954	-13.214	
$Mg_3(PO_4)_2$	-11.401	-6.955	-13.615	-28.065	
MgHPO ₄ .3H ₂ O	-3.782	-3.562	-7.176	-13.246	
HYDROXYLAPATITE	-4.453	4.165	8.900	-9.040	
CaHPO ₄ .2H ₂ O	-3.233	-3.023	-3.749	-8.841	
CaHPO ₄	-2.947	-2.737	-3.463	-8.555	
Ca ₃ (PO ₄) ₂ (beta)	-6.583	-2.169	-0.164	-11.680	
Ca ₄ H(PO ₄) ₃ .3H ₂ O	-10.653	-6.030	-4.751	-21.358	
SrHPO ₄	-4.525	-4.333	-4.572	-8.832	
BaHPO ₄	-6.310	-6.115	-6.196	-10.101	
AlAsO ₄ .2H ₂ O	-10.745	-9.900	-13.477	-19.255	
Zn ₃ (AsO ₄) ₂ .2.5H ₂ O	-26.510	-19.398	-20.132	-30.575	
Cu ₃ (AsO ₄) ₂ .2H ₂ O	-23.498	-14.789	-19.417	-33.075	
FeAsO ₄ .2H ₂ O	-12.821	-10.510	-13.175	-19.292	
Ca ₃ (AsO ₄) ₂ .4H ₂ O	-27.138	-13.670	-10.239	-21.469	
Ba ₃ (AsO ₄) ₂	-7.506	5.920	11.285	3.614	

Table H-2. Saturation indices for all minerals calculated using MINTEQA2: Dewey-Lawson

Saturation Index					
Solid/Mineral	DL-1	DL-2	DL-3	DL-4	
••••••	pH 5.36	pH 7.89	pH 9.66	pH 12.57	
CaNaAsO _{4.} 7.5H ₂ O	-15.031	-7.306	-5.944	-14.338	
Ca ₅ (AsO ₄) ₃ OH	-39.513	-14.259	-9.449	-30.573	
Ca ₄ (OH) ₂ (AsO ₄) ₂ :4H ₂ O	-38.566	-18.535	-13.386	-28.046	
Mg ₃ (AsO4) ₂	-26.584	-12.390	-14.027	-29.662	
FeAsO ₄	-12.375	-9.850	-13.302	-21.293	
Cd ₃ (AsO ₄) ₂	-29.677	-18.416	-20.063	-32.936	
Cu ₃ (AsO ₄) ₂	-26.758	-13.474	-18.799	-27.398	
Al ₂ (SeO ₃) ₃	-8.143	-18.964	-30.261	-50.336	
CaSeO ₃	-3.907	-2.529	-2.918	-9.275	
CaSeO ₃ :H ₂ O	-4.718	-3.339	-3.729	-10.085	
CdSeO ₃	-8.171	-8.119	-9.803	-15.851	
CuSeO ₃	-8.399	-7.672	-10.581	-15.205	
Fe ₂ (SeO ₃) ₃	-12.156	-18.211	-28.519	-49.772	
Fe ₂ (SeO ₃) ₃ .6H ₂ O	-39.840	-45.894	-56.202	-77.454	
MgSeO ₃	-4.354	-3.323	-5.004	-11.973	
Na ₂ SeO ₃	-9.655		-7.969	-17.317	
		-8.068			
ZnSeO ₃	-4.353	-4.605 7.466	-6.344	-13.675	
ZnSeO ₃ .H ₂ O	-6.913	-7.166 45.007	-8.905	-16.235	
SeO ₂	-11.822	-15.237	-18.539	-24.029	
Al(OH) ₃ (am)	-0.961	-1.250	-1.944	-3.747	
BOEHMITE	1.262	0.973	0.279	-1.524	
DIASPORE	2.967	2.678	1.984	0.181	
GIBBSITE	1.548	1.259	0.565	-1.238	
Zn(OH) ₂ (am)	-6.989	-3.828	-2.264	-4.105	
Zn(OH) ₂	-6.715	-3.554	-1.990	-3.831	
Zn(OH) ₂ (beta)	-6.269	-3.108	-1.544	-3.385	
Zn(OH) ₂ (gamma)	-6.249	-3.088	-1.524	-3.365	
Zn(OH) ₂ (epsilon)	-6.049	-2.888	-1.324	-3.165	
ZnO (active)	-5.703	-2.541	-0.978	-2.819	
ZINCITE	-5.849	-2.687	-1.124	-2.964	
Cd(OH) ₂ (am)	-10.644	-7.177	-5.558	-6.117	
Cd(OH) ₂	-10.558	-7.091	-5.472	-6.031	
MONTEPONITE	-12.017	-8.550	-6.931	-7.490	
Cu(OH) ₂	-5.395	-1.254	-0.861	0.006	
TENORITE	-4.365	-0.224	0.170	1.036	
FERRIHYDRITE	0.087	2.181	1.981	-0.411	
GOETHITE	2.787	4.881	4.681	2.290	
Cr(OH) ₃ (am)	-3.449	0.069	0.015	-2.825	
Cr(OH) ₃	-5.534	-2.017	-2.070	-4.910	
BRUCITE	-8.660	-4.216	-2.593	-4.073	
PERICLASE	-13.400	-8.955	-7.333	-8.812	
Mg(OH) ₂ (active)	-10.610	-6.166	-4.543	-6.023	
LIME	-24.159	-19.366	-16.453	-17.319	
PORTI ANDITE	-14 264	-9.471	-6.558	-7 424	
Ba(OH) ₂ .8H ₂ O	-20.326	-15.232	-11.676	-11.597	
As ₂ O ₅	-37.533	-36.672	-43.176	-54.373	
Al ₂ O ₃	0.028	-0.550	-1.939	-5.545	
	7.975	12.163	11.763		
HEMATITE MACHEMITE		4.359	3.959	6.980 -0.824	
MAGHEMITE LEPIDOCROCITE	0.171				
	1.907	4.001 0.997	3.801	1.410	
Cr ₂ O ₃ SPINEL	-6.038		0.890	-4.791	
	-8.983	-5.117 6.514	-4.883 7.736	-9.968 1.474	
MAGNESIOFERRITE	-2.118	6.514	7.736	1.474	
NATRON	-13.410	-8.407	-5.005	-8.863	
CUPRIC FERRITE	3.848	12.178	12.170	8.254	
MgCr ₂ O ₄	-16.412	-4.933	-3.418	-10.578	
ZnCl2	-16.051	-17.998	-20.032	-27.958	
Zn ₂ (OH) ₃ Cl	-11.464	-7.695	-6.367	-13.091	
Zn ₅ (OH) ₈ Cl ₂	-25.562	-14.862	-10.643	-25.930	
CdCl ₂	-10.741	-12.383	-14.362	-21.005	
CdCl ₂ .H ₂ O	-9.707	-11.349	-13.328	-19.971	
CdCl ₂ .2.5H ₂ O	-9.488	-11.130	-13.108	-19.752	
CdOHCI	-7.694	-6.782	-6.962	-10.562	
MELANOTHALLITE	-17.464	-18.432	-21.636	-26.855	
ATACAMITE	-8.076	-2.348	-3.361	-4.670	
Fe(OH) _{2.7} Cl _{0.3}	4.145	5.473	4.733	1.429	
CrCl ₃	-41.041	-45.187	-50.637	-62.605	
HALITE	-5.379	-5.433	-5.531	-10.503	
SMITHSONITE	-6.162	-3.000	-1.437	-3.278	
ZnCO _{3.} H ₂ O	-5.903	-2.741	-1.177	-3.018	
OTAVITE	-6.561	-3.094	-1.475	-2.034	
CuCO ₃	-6.868	-2.727	-2.334	-1.467	
	-9.783	-1.501	-0.715	1.018	

ed using MINTEQA2: Dewey-Lawson						
		Saturatio				
Solid/Mineral	DL-1 pH 5.36	DL-2 pH 7.89	DL-3	DL-4 pH 12.57		
AZURITE	-16.551	-4.128	pH 9.66 -2.948	-0.349		
ARTINITE	-14.881	-5.992	-2.747	-5.705		
HYDROMAGNESITE	-36.905	-14.682	-6.570	-13.966		
MAGNESITE	-6.003	-1.559	0.064	-1.416		
NESQUEHONITE	-8.795	-4.350	-2.728	-4.207		
ARAGONITE	-4.771	0.022	2.935	2.069		
CALCITE (ordered)	-4.632	0.161	3.074	2.208		
DOLOMITE (ordered) DOLOMITE (disordered)	-9.480 -10.030	-0.243 -0.793	4.293 3.743	1.947 1.397		
HUNTITE	-23.528	-5.402	2.378	-2.926		
STRONTIANITE	-6.052	-1.225	1.845	1.601		
WITHERITE	-9.003	-3.911	-0.355	-0.278		
THERMONATRITE	-15.352	-10.351	-6.949	-10.808		
AIOHSO ₄	-0.023	-5.183	-9.368	-17.009		
Al ₄ (OH) ₁₀ SO ₄	3.564	-2.462	-8.730	-21.779		
Zn ₂ (OH) ₂ SO ₄	-9.623	-8.171	-8.534	-18.054		
Zn ₄ (OH) ₆ SO ₄ Zn ₃ O(SO ₄) ₂	-19.553 -28.643	-11.778 -28.901	-9.015 -31.192	-22.215 -48.390		
ZINCOSITE	-11.537	-13.247	-15.174	-22.853		
ZnSO ₄ .H ₂ O	-6.970	-8.680	-10.607	-18.285		
BIANCHITE	-5.846	-7.555	-9.482	-17.160		
GOSLARITE	-5.601	-7.310	-9.236	-16.914		
Cd ₃ (OH) ₄ SO ₄	-26.394	-20.866	-19.499	-27.012		
Cd ₃ OH ₂ (SO ₄) ₂	-23.637	-22.979	-25.103	-38.455		
Cd ₄ (OH) ₆ SO ₄	-29.149	-20.153	-17.167	-25.239		
CdSO ₄ CdSO ₄ .H ₂ O	-9.834 -8.281	-11.239 -9.685	-13.110 -11.557	-19.507 -17.953		
CdSO ₄ .H ₂ O CdSO ₄ .2.67H ₂ O	-8.135	-9.539	-11.411	-17.953		
ANTLERITE	-12.044	-4.492	-6.803	-10.042		
BROCHANTITE	-15.199	-3.506	-5.424	-7.796		
LANGITE	-17.467	-5.773	-7.691	-10.063		
CuOCuSO ₄	-16.837	-13.426	-16.131	-20.236		
CuSO ₄	-12.753	-13.483	-16.580	-21.552		
CHALCANTHITE	-7.177	-7.906	-11.003	-15.974		
Fe ₂ (SO ₄) ₃ H-JAROSITE	-28.987 -4.253	-39.413 -7.712	-50.284 -15.294	-72.582 -34.144		
Na-JAROSITE	-1.685	-2.645	-8.525	-29.305		
EPSOMITE	-2.786	-3.212	-5.080	-12.397		
ANHYDRITE	-0.192	-0.271	-0.848	-7.553		
GYPSUM	0.057	-0.022	-0.599	-7.303		
CELESTITE	-0.148	-0.192	-0.613	-6.694		
BARITE	0.961	1.183	1.248	-4.513		
MIRABILITE	-5.052 -6.481	-4.921 6.353	-5.010	-14.705		
THENARDITE CuSeO ₃ .2H ₂ O	-8.931	-6.352 -8.204	-6.441 -11.114	-16.137 -15.737		
Fe ₂ (SeO ₃) ₃ .2H ₂ O	-7.911	-13.966	-24.274	-45.526		
Fe ₂ (OH) ₄ SeO ₃	-6.696	-5.922	-9.625	-19.897		
MgSeO ₃ .6H ₂ O	-6.573	-5.542	-7.222	-14.190		
CaSeO ₃ .2H ₂ O	-5.972	-4.594	-4.983	-11.339		
SrSeO ₃	-7.673	-6.260	-6.493	-12.226		
BaSeO ₃	-9.454	-7.775	-7.522	-12.935		
Na ₂ SeO ₃ .5H ₂ O Zn ₃ (PO ₄) ₂ .4H ₂ O	-15.068 -9.171	-13.481 -7.064	-13.381 -9.539	-22.729 -25.947		
Cd ₃ (PO ₄) ₂	-19.185	-16.163	-18.471	-31.033		
Cu ₃ (PO ₄) ₂	-14.356	-9.311	-15.297	-23.585		
Cu ₃ (PO ₄) ₂ .3H ₂ O	-16.088	-11.043	-17.028	-25.316		
STRENGITE	-0.845	-2.440	-6.222	-14.057		
$Mg_3(PO_4)_2$	-13.211	-7.257	-9.555	-24.879		
MgHPO ₄ .3H ₂ O	-4.165	-3.409	-5.369	-12.292		
HYDROXYLAPATITE	-4.530	8.365	12.184	-8.479		
CaHPO ₄ .2H ₂ O CaHPO ₄	-2.988 -2.707	-1.884 -1.603	-2.553 -2.273	-8.863 -8.582		
Ca ₃ (PO ₄) ₂ (beta)	-6.502	0.497	2.072	-0.562		
Ca ₃ (FO ₄) ₂ (beta) Ca ₄ H(PO ₄) ₃ .3H ₂ O	-10.325	-2.223	-1.317	-21.113		
SrHPO ₄	-4.902	-3.764	-4.277	-9.964		
BaHPO ₄	-6.674	-5.270	-5.297	-10.663		
AlAsO ₄ .2H ₂ O	-10.374	-10.233	-14.179	-21.580		
Zn ₃ (AsO ₄) ₂ .2.5H ₂ O	-28.022	-17.676	-19.490	-36.209		
Cu ₃ (AsO ₄) ₂ .2H ₂ O	-27.090	-13.805	-19.130	-27.728		
FeAsO ₄ .2H ₂ O	-12.536 -27.507	-10.011 -12.268	-13.463	-21.453		
Ca ₃ (AsO ₄) ₂ .4H ₂ O Ba ₃ (AsO ₄) ₂	-27.507 -9.695	-12.268 6.444	-10.032 10.608	-23.829 -0.358		
	3.000	2	. 3.000	3.000		

Table H-3. Saturation indices for all minerals calculated using MINTEQA2: Dewey-Kamm

Solid/Mineral	DK 4	DK-2	on Index DK-3	DK-4
Solid/Mineral	DK-1			
CaNaAaO 7511O	pH 6.01	pH 8.47	pH 9.55	pH 12.61
CaNaAsO _{4.} 7.5H ₂ O	-14.449 -37.215	-7.223 -13.438	-6.003 -9.444	-14.698
Ca ₅ (AsO ₄) ₃ OH	-36.23			-32.009 -29.175
Ca ₄ (OH) ₂ (AsO ₄) ₂ :4H ₂ O		-17.225	-13.415	
Mg ₃ (AsO4) ₂	-25.580	-12.935	-15.745	-29.839
FeAsO ₄	-12.901	-11.247	-13.603	-21.687
Cd ₃ (AsO ₄) ₂	-29.112	-19.660	-19.565	-33.195
Cu ₃ (AsO ₄) ₂	-25.655	-17.470	-21.515	-31.379
Al ₂ (SeO ₃) ₃	-9.245	-22.354	-29.024	-53.998
CaSeO ₃	-3.642	-2.490	-2.845	-10.739
CaSeO ₃ :H ₂ O	-4.452	-3.300	-3.656	-11.549
CdSeO ₃	-8.095	-8.550	-9.570	-17.113
CuSeO ₃	-8.142	-9.020	-11.420	-17.708
Fe ₂ (SeO ₃) ₃	-13.543	-21.053	-28.922	-54.088
Fe ₂ (SeO ₃) _{3.} 6H ₂ O	-41.226	-48.736	-56.605	-81.770
MgSeO ₃	-4.131	-3.522	-5.510	-13.208
Na ₂ SeO ₃	-9.356	-8.029	-8.035	-18.639
ZnSeO ₃	-5.134	-4.616	-6.113	-14.916
ZnSeO ₃ .H ₂ O	-7.695	-7.176	-8.674	-17.477
SeO ₂	-12.763	-16.341	-18.417	-25.234
AI(OH) ₃ (am)	-0.101	-1.288	-1.508	-3.770
BOEHMITE	2.122	0.935	0.714	-1.548
DIASPORE	3.827	2.640	2.419	0.157
GIBBSITE	2.408	1.221	1.001	-1.261
Zn(OH) ₂ (am)	-6.830	-2.733	-2.155	-4.141
Zn(OH) ₂	-6.556	-2.459	-1.881	-3.867
Zn(OH) ₂ (beta)	-6.110	-2.013	-1.435	-3.421
Zn(OH) ₂ (gamma)	-6.090	-1.993	-1.415	-3.401
Zn(OH) ₂ (epsilon)	-5.890	-1.793	-1.215	-3.201
ZnO (active)	-5.544	-1.447	-0.869	-2.855
ZINCITE	-5.690	-1.593	-1.014	-3.001
Cd(OH) ₂ (am)	-9.627	-6.503	-5.448	-6.174
Cd(OH) ₂	-9.541	-6.417	-5.362	-6.088
MONTEPONITE	-11.000	-7.876	-6.821	-7.547
Cu(OH) ₂	-4.198	-1.497	-1.822	-1.292
TENORITE	-3.168	-0.467	-0.791	-0.262
FERRIHYDRITE	0.804	2.417	1.597	-0.761
GOETHITE Cr(OH) (cm)	3.505	5.118	4.297 0.106	1.939
Cr(OH) ₃ (am)	-2.238	0.420		-2.536
Cr(OH)₃	-4.324	-1.665	-1.979	-4.621
BRUCITE	-7.497	-3.309	-3.222	-4.103
PERICLASE	-12.236	-8.049	-7.962	-8.842
Mg(OH) ₂ (active)	-9.447	-5.259	-5.172	-6.053
LIME	-22.953	-18.222	-16.502	-17.578
PORTLANDITE D-(OLI) OLI O	-13.058	-8.327	-6.607	-7.683
Ba(OH) ₂ .8H ₂ O	-19.194	-14.053	-11.748	-11.226
As ₂ O ₅	-40.020	-39.938	-43.009	-54.460
Al ₂ O ₃	1.748	-0.626	-1.068	-5.592
HEMATITE	9.410	12.636	10.995	6.279
MAGHEMITE	1.606	4.832	3.191	-1.525
LEPIDOCROCITE	2.625	4.238	3.417	1.059
Cr ₂ O ₃	-3.618	1.699	1.071	-4.213
SPINEL	-6.099	-4.286	-4.640	-10.045
MAGNESIOFERRITE	0.481	7.894	6.339	0.743
NATRON	-12.170	-7.263	-5.193	-8.979
CUPRIC FERRITE	6.480	12.407	10.441	6.254
MgCr ₂ O ₄	-12.828	-3.324	-3.864	-10.030
ZnCl2	-17.249	-18.079	-19.699	-28.111
Zn ₂ (OH) ₃ CI	-11.825	-6.095	-6.037	-13.222
Zn ₅ (OH) ₈ Cl ₂	-26.124	-10.566	-9.873	-26.229
CdCl ₂	-11.081	-12.884	-14.028	-21.179
CdCl ₂ .H ₂ O	-10.047	-11.850	-12.994	-20.145
CdCl ₂ .2.5H ₂ O	-9.828	-11.631	-12.775	-19.925
CdOHCI	-7.356	-6.695	-6.740	-10.678
MELANOTHALLITE	-17.625	-19.850	-22.373	-28.269
ATACAMITE	-6.361	-3.423	-5.171	-7.325
Fe(OH) _{2.7} Cl _{0.3}	4.659	5.533	4.382	1.061
CrCl ₃	-41.868	-46.599	-50.211	-62.491
HALITE	-5.438	-5.449	-5.513	-10.619
SMITHSONITE	-6.003	-1.906	-1.328	-3.314
ZnCO _{3.} H ₂ O	-5.743	-1.647	-1.068	-3.054
OTAVITE	-5.743	-2.420	-1.365	-2.091
CuCO₃	-5.671	-2.970 -1.988	-3.295 -2.636	-2.765 -1.578
MALACHITE	-7.390			

	Saturation Index					
Solid/Mineral	DK-1	DK-2	DK-3	DK-4		
	pH 6.01	pH 8.47	pH 9.55	pH 12.61		
AZURITE	-12.961	-4.858	-5.831	-4.243		
ARTINITE	-12.554	-4.179	-4.004	-5.765		
HYDROMAGNESITE	-31.087	-10.149	-9.713	-14.116		
MAGNESITE	-4.839	-0.652	-0.565	-1.446		
NESQUEHONITE	-7.631	-3.443	-3.356	-4.236		
ARAGONITE	-3.565	1.166	2.886	1.810		
CALCITE	-3.426	1.305	3.025	1.949		
DOLOMITE (ordered)	-7.110	1.808	3.615	1.658		
DOLOMITE (disordered)	-7.660	1.258	3.065	1.108		
HUNTITE	-18.831	-1.538	0.444	-3.275		
STRONTIANITE	-4.829	-0.042	1.772	1.693		
WITHERITE	-7.872	-2.732	-0.427	0.094		
THERMONATRITE	-14.113	-9.207	-7.137	-10.924		
AIOHSO ₄	-0.388	-6.379	-8.712	-17.177		
Al ₄ (OH) ₁₀ SO ₄	5.780	-3.771	-6.767	-22.017		
Zn ₂ (OH) ₂ SO ₄	-10.529	-7.140	-8.095	-18.272		
Zn ₄ (OH) ₆ SO ₄	-20.142	-8.559	-8.357	-22.506		
Zn ₃ O(SO ₄) ₂	-30.616	-27.933	-30.422	-48.789		
ZINCOSITE	-12.603	-13.310	-14.844	-23.034		
ZnSO ₄ .H ₂ O	-8.036	-8.743	-10.277	-18.467		
BIANCHITE GOSLARITE	-6.912	-7.618 -7.373	-9.152	-17.341		
	-6.666 -24.567		-8.906 19.047	-17.095		
Cd ₃ (OH) ₄ SO ₄	-24.567	-20.001 -23.272	-18.947 -24.331	-27.329 -38.917		
Cd ₃ OH ₂ (SO ₄) ₂ Cd ₄ (OH) ₆ SO ₄	-26.304	-18.614	-16.505	-25.613		
CdSO ₄	-10.042	-11.722	-10.303	-19.709		
CdSO ₄ .H ₂ O	-8.488	-10.169	-12.779	-18.156		
CdSO ₄ .11 ₂ O CdSO ₄ .2.67H ₂ O	-8.342	-10.103	-11.080	-18.009		
ANTLERITE	-9.678	-6.379	-9.465	-14.081		
BROCHANTITE	-11.637	-5.637	-9.046	-13.133		
LANGITE	-13.904	-7.904	-11.313	-15.400		
CuOCuSO ₄	-15.669	-15.071	-17.832	-22.977		
CuSO ₄	-12.781	-14.884	-17.321	-22.995		
CHALCANTHITE	-7.204	-9.307	-11.743	-17.417		
Fe ₂ (SO ₄) ₃	-31.226	-42.412	-50.390	-73.718		
H-JAROSITE	-4.549	-9.318	-16.005	-35.486		
Na-JAROSITE	-1.362	-3.678	-9.330	-30.705		
EPSOMITE	-2.847	-3.463	-5.488	-12.572		
ANHYDRITE	-0.211	-0.284	-0.676	-7.957		
GYPSUM	0.038	-0.035	-0.427	-7.707		
CELESTITE	-0.149	-0.166	-0.464	-6.747		
BARITE	0.868	1.204	1.397	-4.287		
MIRABILITE	-5.037	-4.934	-4.977	-14.966		
THENARDITE	-6.467	-6.365	-6.408	-16.399		
CuSeO ₃ .2H ₂ O	-8.675	-9.552	-11.953	-18.240		
Fe ₂ (SeO ₃) ₃ .2H ₂ O	-9.298	-16.807	-24.677	-49.842		
Fe ₂ (OH) ₄ SeO ₃	-6.201	-6.554	-10.271	-21.803		
MgSeO ₃ .6H ₂ O	-6.349	-5.740	-7.728	-15.425		
CaSeO ₃ .2H ₂ O	-5.707	-4.554	-4.910	-12.803		
SrSeO ₃	-7.390	-6.181	-6.443	-13.339		
BaSeO ₃	-9.263	-7.702	-7.472	-13.769		
Na ₂ SeO ₃ .5H ₂ O	-14.769	-13.441	-13.447	-24.051		
Zn ₃ (PO ₄) ₂ .4H ₂ O	-10.407	-5.923	-9.747	-27.739		
Cd ₃ (PO ₄) ₂	-17.846	-16.283	-18.677	-32.888		
Cu ₃ (PO ₄) ₂	-12.479	-12.184	-18.716	-29.162		
Cu ₃ (PO ₄) ₂ .3H ₂ O	-14.211	-13.915	-20.447	-30.892		
STRENGITE	-0.984	-3.274	-6.875	-15.249		
$Mg_3(PO_4)_2$	-11.434	-6.679	-11.977	-26.652		
MgHPO₄.3H₂O	-3.858	-3.574	-6.266	-13.163		
HYDROXYLAPATITE	-1.071	10.872	11.134	-12.298		
CaHPO ₄ .2H ₂ O	-2.639	-1.811	-2.871	-9.963		
CaHPO ₄	-2.358	-1.530	-2.590	-9.683		
Ca ₃ (PO ₄) ₂ (beta)	-4.598	1.787	1.388	-13.874		
Ca ₄ H(PO ₄) ₃ .3H ₂ O	-8.072	-0.860	-2.318	-24.673		
SrHPO ₄	-4.536	-3.652	-4.618	-10.713		
BaHPO ₄	-6.399	-5.162	-5.637	-11.133		
AlAsO ₄ .2H ₂ O	-10.758	-11.904	-13.660	-21.647		
Zn ₃ (AsO ₄) ₂ .2.5H ₂ O	-30.032	-17.659	-18.995	-36.405		
Cu ₃ (AsO ₄) ₂ .2H ₂ O	-25.987	-17.801	-21.845	-31.709		
FeAsO ₄ .2H ₂ O	-13.062	-11.408	-13.764	-21.847		
Ca ₃ (AsO ₄) ₂ .4H ₂ O	-26.376	-12.101	-10.012	-24.692		
Ba ₃ (AsO ₄) ₂	-8.788	6.714	10.559	0.668		

Table H-4. Saturation indices for all minerals calculated using MINTEQA2: Dewey-Red Wing.

Saturation Indices for all minerals calcul						
Solid/Mineral	DR-1	DR-2	DR-3	DR-4		
	pH 5.81	pH 8.11	pH 10.55	pH 12.34		
CaNaAsO _{4.} 7.5H ₂ O	-14.051	-6.933		-13.968		
Ca ₅ (AsO ₄) ₃ OH	-35.519	-12.743		-30.497		
Ca ₄ (OH) ₂ (AsO ₄) ₂ :4H ₂ O	-35.16	-17.242		-28.098		
Mg ₃ (AsO4) ₂	-24.758	-12.166		-29.567		
FeAsO ₄	-12.708	-10.334		-21.415		
Cd ₃ (AsO ₄) ₂	-27.957	-19.708		-32.550		
Cu ₃ (AsO ₄) ₂	-24.673	-17.501		-35.853		
Al ₂ (SeO ₃) ₃	-8.651	-20.551		-52.315		
CaSeO ₃	-3.310	-2.671		-10.088		
CaSeO ₃ :H ₂ O	-4.120	-3.481		-10.898		
CdSeO ₃	-7.764	-8.981		-16.567		
CuSeO ₃	-7.870	-9.446		-18.868		
Fe ₂ (SeO ₃) ₃	-13.322	-20.474		-52.550		
Fe ₂ (SeO ₃) _{3.} 6H ₂ O MgSeO ₃	-41.006 -3.911	-48.157 -3.681		-80.232 -12.786		
Na ₂ SeO ₃	-9.389	-8.333		-17.486		
ZnSeO ₃	-4.981	-6.102		-15.518		
ZnSeO ₃ .H ₂ O	-7.542	-8.663		-18.078		
SeO ₂	-12.341	-15.801		-24.687		
AI(OH) ₃ (am)	-0.437	-1.197		-3.749		
BOEHMITE	1.786	1.026		-1.527		
DIASPORE	3.491	2.731		0.178		
GIBBSITE	2.072	1.312		-1.240		
Zn(OH) ₂ (am)	-7.099	-4.760		-5.289		
Zn(OH) ₂ (am)	-6.825	-4.486		-5.015		
Zn(OH) ₂ (beta)	-6.379	-4.040		-4.569		
Zn(OH) ₂ (gamma)	-6.359	-4.020		-4.549		
Zn(OH) ₂ (epsilon)	-6.159	-3.820		-4.349		
ZnO (active)	-5.813	-3.474		-4.003		
ZINCITE	-5.958	-3.620		-4.149		
Cd(OH) ₂ (am)	-9.718	-7.476		-6.174		
Cd(OH) ₂	-9.632	-7.390		-6.088		
MONTEPONITE	-11.091	-8.849		-7.547		
Cu(OH) ₂	-4.348	-2.464		-2.999		
TENORITE	-3.317	-1.434		-1.969		
FERRIHYDRITE	0.282	1.895		-0.812		
GOETHITE	2.983	4.596		1.888		
Cr(OH) ₃ (am)	-2.559	0.236		-1.631		
Cr(OH) ₃	-4.645	-1.850		-3.716		
BRUCITE	-7.699	-4.009		-4.227		
PERICLASE	-12.439	-8.749		-8.967		
Mg(OH) ₂ (active)	-9.649	-5.959		-6.177		
LIME	-23.042	-18.944		-17.474		
PORTLANDITE	-13.148	-9.049		-7.579		
Ba(OH) ₂ .8H ₂ O	-19.389	-14.909		-11.277		
As ₂ O ₅	-38.590	-37.068		-53.815		
Al ₂ O ₃ HEMATITE	1.076	-0.445		-5.549 6.177		
	8.366	11.592		6.177		
MAGHEMITE LEPIDOCROCITE	0.562	3.788		-1.627 1.008		
Cr ₂ O ₃	2.103 -4.259	3.716 1.330		1.008 -2.403		
SPINEL	-6.974	-4.804		-10.127		
MAGNESIOFERRITE	-0.766	6.150		0.516		
NATRON	-12.626	-8.108		-8.373		
CUPRIC FERRITE	5.287	10.396		4.446		
MgCr ₂ O ₄	-13.672	-4.393		-8.344		
ZnCl2	-17.184	-19.512		-28.653		
Zn ₂ (OH) ₃ CI	-12.195	-9.852		-15.215		
Zn ₅ (OH) ₈ Cl ₂	-27.134	-20.108		-31.363		
CdCl ₂	-10.838	-13.263		-20.573		
CdCl ₂ .H ₂ O	-9.805	-12.229		-19.539		
CdCl ₂ .2.5H ₂ O	-9.586	-12.010		-19.319		
CdOHCI	-7.280	-7.371		-10.375		
MELANOTHALLITE	-17.440	-20.223		-29.370		
ATACAMITE	-6.493	-5.059		-10.435		
Fe(OH) _{2.7} Cl _{0.3}	4.187	5.100		1.101		
CrCl ₃	-41.687	-45.892		-60.677		
HALITE	-5.499	-5.574		-10.013		
SMITHSONITE	-6.272	-3.933		-4.462		
ZnCO _{3.} H ₂ O	-6.012	-3.674		-4.202		
OTAVITE	-5.635	-3.393		-2.091		
CHCC	-5.820	-3.937		-4.472		
CuCO₃ MALACHITE	-7.688	-3.921		-4.991		

Saturation Index					
Solid/Mineral	DR-1	DR-2	DR-3	DR-4	
	pH 5.81	pH 8.11	pH 10.55	pH 12.34	
AZURITE	-13.408	-7.758		-9.364	
ARTINITE	-12.959	-5.578		-6.014	
HYDROMAGNESITE	-32.100	-13.649		-14.738	
MAGNESITE	-5.042	-1.352		-1.570	
NESQUEHONITE	-7.834	-4.143		-4.361	
ARAGONITE	-3.654	0.444		1.914	
CALCITE	-3.516	0.583		2.053	
DOLOMITE (ordered)	-7.402	0.386		1.638	
DOLOMITE (disordered)	-7.952	-0.164		1.088	
HUNTITE	-19.528	-4.360		-3.544	
STRONTIANITE	-5.014	-0.672		2.075	
WITHERITE	-8.067	-3.588		0.043	
THERMONATRITE	-14.568	-10.052		-10.318	
AIOHSO ₄	-0.626	-5.575		-16.632	
Al ₄ (OH) ₁₀ SO ₄	4.534	-2.696		-21.409	
Zn ₂ (OH ₁₂ SO ₄	-10.970	-10.481		-20.043	
Zn ₄ (OH) ₆ SO ₄	-21.120	-15.954		-26.573	
Zn ₃ O(SO ₄) ₂	-31.227	-32.589		-51.185	
ZINCOSITE	-12.774	-14.625		-23.658	
ZnSO ₄ .H ₂ O	-8.207	-10.057		-19.091	
BIANCHITE	-7.084	-8.933		-17.965	
GOSLARITE	-6.838	-8.687		-17.719	
Cd ₃ (OH) ₄ SO ₄	-24.744	-22.206		-26.805	
Cd ₃ OH ₂ (SO ₄) ₂	-23.114	-24.764		-37.869	
Cd ₄ (OH) ₆ SO ₄	-26.573	-21.791		-25.089	
CdSO ₄	-10.036	-11.982		-19.185	
CdSO ₄ .H ₂ O	-8.482	-10.428		-17.632	
CdSO ₄ .2.67H ₂ O	-8.337	-10.282		-17.485	
ANTLERITE	-10.028	-8.567		-18.677	
BROCHANTITE	-12.136	-8.791		-19.436	
LANGITE	-14.403	-11.058		-21.703	
CuOCuSO ₄	-15.869	-16.291		-25.867	
CuSO ₄	-12.833	-15.138		-24.178	
CHALCANTHITE	-7.257	-9.561		-18.600	
Fe ₂ (SO ₄) ₃	-31.978	-41.318		-72.248	
H-JAROSITE	-5.921	-9.459		-34.591	
Na-JAROSITE	-2.962	-4.241		-29.507	
EPSOMITE	-2.953	-3.450		-12.172	
ANHYDRITE	-0.203	-0.293		-7.328	
GYPSUM	0.045	-0.044		-7.079	
CELESTITE	-0.237	-0.083		-5.842	
BARITE	0.771	1.061		-3.813	
MIRABILITE	-5.395	-5.066		-13.836	
THENARDITE	-6.824	-6.498		-15.269	
CuSeO ₃ .2H ₂ O	-8.403	-9.978		-19.400	
Fe ₂ (SeO ₃) ₃ .2H ₂ O	-9.077	-16.229		-48.304	
Fe ₂ (OH) ₄ SeO ₃	-6.824	-7.057		-21.359	
MgSeO ₃ .6H ₂ O	-6.131	-5.899		-15.003	
CaSeO ₃ .2H ₂ O	-5.375	-4.735		-12.152	
SrSeO ₃	-7.154	-6.271		-12.411	
BaSeO ₃	-9.036	-8.017		-13.273	
Na ₂ SeO ₃ .5H ₂ O	-14.803	-13.745		-22.898	
Zn ₃ (PO ₄) ₂ .4H ₂ O	-10.079	-11.764		-29.844	
Cd ₃ (PO ₄) ₂	-16.986	-18.959		-31.550	
Cu ₃ (PO ₄) ₂	-11.792	-14.843		-32.944	
Cu ₃ (PO ₄) ₂ .3H ₂ O	-13.524	-16.574		-34.674	
STRENGITE	-0.939	-3.676		-14.631	
Mg ₃ (PO ₄) ₂	-10.907	-8.538		-25.687	
MgHPO ₄ .3H ₂ O	-3.494	-4.153		-12.618	
HYDROXYLAPATITE	0.182	7.625		-9.770	
CaHPO ₄ .2H ₂ O	-2.161	-2.412		-9.190	
CaHPO ₄	-1.880	-2.131		-8.909	
Ca ₃ (PO ₄) ₂ (beta)	-3.733	-0.137		-12.223	
Ca ₄ H(PO ₄) ₃ .3H ₂ O	-6.730	-3.385		-22.249	
SrHPO ₄	-4.154	-4.162		-9.663	
BaHPO ₄	-6.026	-5.898		-10.514	
AlAsO ₄ .2H ₂ O	-10.379	-10.378		-21.303	
Zn ₃ (AsO ₄) ₂ .2.5H ₂ O	-29.409	-20.872		-39.203	
Cu ₃ (AsO ₄) ₂ .2H ₂ O	-25.004	-17.832		-36.184	
FeAsO ₄ .2H ₂ O	-12.869	-10.495		-21.576	
Ca ₃ (AsO ₄) ₂ .4H ₂ O	-25.216	-11.398		-23.734	
Ba ₃ (AsO ₄) ₂ 11 ₂ O	-7.942	7.016		1.162	
			i.	2	

Table H-5. Saturation indices for all minerals calculated using MINTEQA2: Dewey-MnRoad.

0.11.17			on Index	
Solid/Mineral	DM-1	DM-2	DM-3	DM-4
CaNaAaO 7511O	pH 6.02	pH 8.11	pH 10.63	pH 12.22
CaNaAsO _{4.} 7.5H ₂ O Ca ₅ (AsO ₄) ₃ OH	-13.527 -33.989	-6.730 -12.13		-13.365 -28.858
Ca ₄ (OH) ₂ (AsO ₄) ₂ :4H ₂ O	-33.948	-16.833		-26.933
Mg ₃ (AsO4) ₂	-23.814	-11.508		-28.785
FeAsO ₄	-12.813	-10.358		-21.358
Cd ₃ (AsO ₄) ₂	-27.853	-17.900		-31.709
Cu ₃ (AsO ₄) ₂	-24.182	-17.091		-34.643
Al ₂ (SeO ₃) ₃	-9.498	-20.503		-52.169
CaSeO₃	-3.276	-2.588		-9.718
CaSeO ₃ :H ₂ O	-4.086	-3.398		-10.529
CdSeO ₃	-8.004	-8.432		-16.305
CuSeO ₃	-7.980	-9.362		-18.483
Fe ₂ (SeO ₃) ₃	-14.355	-20.682		-52.490
Fe ₂ (SeO ₃) _{3.} 6H ₂ O	-42.039	-48.364		-80.172
MgSeO ₃	-3.871	-3.515		-12.543
Na ₂ SeO ₃	-9.233	-8.255		-17.075
ZnSeO ₃	-5.054	-6.012		-15.172
ZnSeO ₃ .H ₂ O	-7.615	-8.573		-17.733 -24.424
SeO ₂ Al(OH) ₃ (am)	-12.593 -0.481	-15.719 -1.296		-4.071
BOEHMITE	1.741	0.926		-1.849
DIASPORE	3.446	2.631		-0.144
GIBBSITE	2.028	1.213		-1.562
Zn(OH) ₂ (am)	-6.920	-4.753		-5.208
Zn(OH) ₂	-6.646	-4.479		-4.934
Zn(OH) ₂ (beta)	-6.200	-4.033		-4.488
Zn(OH) ₂ (gamma)	-6.180	-4.013		-4.468
Zn(OH) ₂ (epsilon)	-5.980	-3.813		-4.268
ZnO (active)	-5.634	-3.467		-3.922
ZINCITE	-5.779	-3.612		-4.067
Cd(OH) ₂ (am)	-9.705	-7.009		-6.176
Cd(OH) ₂	-9.619	-6.923		-6.090
MONTEPONITE	-11.078	-8.382		-7.549
Cu(OH) ₂	-4.206	-2.463		-2.878
TENORITE	-3.175	-1.432		-1.848
FERRIHYDRITE	0.144	1.668		-1.178
GOETHITE Cr(OH) ₃ (am)	2.844 -2.186	4.369 0.236		1.522 -1.679
Cr(OH) ₃ (am)	-4.271	-1.849		-3.765
BRUCITE	-7.407	-3.925		-4.249
PERICLASE	-12.146	-8.665		-8.989
Mg(OH) ₂ (active)	-9.357	-5.875		-6.199
LIME	-22.756	-18.943		-17.369
PORTLANDITE	-12.861	-9.048		-7.474
Ba(OH) ₂ .8H ₂ O	-18.915	-14.852		-11.166
As ₂ O ₅	-38.524	-36.662		-52.968
Al_2O_3	0.986	-0.643		-6.194
HEMATITE	8.090	11.138		5.445
MAGHEMITE	0.286	3.334		-2.359
LEPIDOCROCITE	1.964	3.489		0.642
Cr ₂ O ₃	-3.512	1.332		-2.500
SPINEL	-6.771	-4.920		-10.794
MAGNESIOFERRITE	-0.750	5.780		-0.238
NATRON CLIPPIC FERRITE	-12.216 5.152	-8.111		-8.225 3.835
CUPRIC FERRITE MgCr ₂ O ₄	5.152 -12.633	9.944		-8.463
ZnCl2	-12.633	-4.308 -19.509		-8.463
Zn ₂ (OH) ₃ Cl	-17.434	-9.839		-14.978
Zn ₅ (OH) ₈ Cl ₂	-26.668	-20.074		-30.809
CdCl ₂	-11.255	-12.801		-20.427
CdCl ₂ .H ₂ O	-10.221	-11.767		-19.393
CdCl ₂ .2.5H ₂ O	-10.002	-11.547		-19.174
CdOHCI	-7.482	-6.906		-10.303
MELANOTHALLITE	-17.727	-20.227		-29.101
ATACAMITE	-6.424	-5.059		-10.119
Fe(OH) _{2.7} Cl _{0.3}	3.984	4.872		0.757
CrCl ₃	-41.957	-45.899		-60.504
HALITE	-5.509	-5.578		-9.866
SMITHSONITE	-6.093	-3.926		-4.381
ZnCO _{3.} H ₂ O	-5.833	-3.666		-4.121
OTAVITE	-5.622	-2.925		-2.093
CuCO ₃	-5.679	-3.936		-4.351
MALACHITE	-7.404	-3.918		-4.749

_	Saturation Index				
Solid/Mineral	DM-1	DM-2	DM-3	DM-4	
	pH 6.02	pH 8.11	pH 10.63	pH 12.22	
AZURITE	-12.983	-7.754		-9.000	
ARTINITE	-12.374	-5.411		-6.057	
HYDROMAGNESITE	-30.636	-13.230		-14.847	
MAGNESITE	-4.749	-1.268		-1.592	
NESQUEHONITE	-7.541	-4.060		-4.383	
ARAGONITE	-3.368	0.445		2.019	
CALCITE DOLOMITE (ordered)	-3.229	0.584		2.158	
DOLOMITE (ordered) DOLOMITE (disordered)	-6.824 -7.374	0.471 -0.079		1.722 1.172	
HUNTITE	-18.364	-4.108		-3.504	
STRONTIANITE	-4.670	-0.725		1.914	
WITHERITE	-7.593	-3.531		0.154	
THERMONATRITE	-14.159	-10.055		-10.170	
AIOHSO ₄	-1.003	-5.698		-16.661	
Al ₄ (OH) ₁₀ SO ₄	4.022	-3.116		-22.405	
Zn ₂ (OH ₎₂ SO ₄	-10.944	-10.489		-19.587	
Zn ₄ (OH) ₆ SO ₄	-20.736	-15.946		-25.954	
$Zn_3O(SO_4)_2$	-31.355	-32.612		-50.353	
ZINCOSITE	-12.928	-14.640		-23.283	
ZnSO ₄ .H ₂ O	-8.360	-10.073		-18.715	
BIANCHITE	-7.236	-8.948		-17.590	
GOSLARITE	-6.991	-8.702		-17.344	
Cd ₃ (OH) ₄ SO ₄	-25.038	-20.827		-26.518	
Cd ₃ OH ₂ (SO ₄) ₂	-23.740	-23.409		-37.287	
Cd ₄ (OH) ₆ SO ₄	-26.854	-19.946		-24.804	
CdSO ₄	-10.355	-11.538		-18.893	
CdSO ₄ .H ₂ O CdSO ₄ .2.67H ₂ O	-8.802 -8.656	-9.984 -9.838		-17.340 -17.193	
ANTLERITE	-9.935	-8.586		-17.193	
BROCHANTITE	-11.901	-8.809		-18.657	
LANGITE	-14.168	-11.076		-20.924	
CuOCuSO ₄	-15.918	-16.312		-25.330	
CuSO ₄	-13.023	-15.160		-23.763	
CHALCANTHITE	-7.447	-9.582		-18.185	
Fe ₂ (SO ₄) ₃	-33.251	-41.841		-72.098	
H-JAROSITE	-7.000	-10.185		-35.101	
Na-JAROSITE	-3.836	-4.970		-29.943	
EPSOMITE	-2.992	-3.389		-11.900	
ANHYDRITE	-0.249	-0.316		-6.929	
GYPSUM	0.000	-0.067		-6.680	
CELESTITE	-0.225	-0.159		-5.708	
BARITE	0.912	1.094		-3.409	
MIRABILITE	-5.318	-5.093		-13.395	
THENARDITE	-6.748 9.513	-6.524		-14.827	
CuSeO ₃ .2H ₂ O Fe ₂ (SeO ₃) ₃ .2H ₂ O	-8.513 -10.110	-9.895 -16.436		-19.015 -48.245	
Fe ₂ (OH) ₄ SeO ₃	-7.352	-7.428		-21.827	
MgSeO ₃ .6H ₂ O	-6.090	-5.733		-14.761	
CaSeO ₃ .2H ₂ O	-5.341	-4.653		-11.783	
SrSeO₃	-7.061	-6.242		-12.307	
BaSeO ₃	-8.814	-7.878		-12.898	
Na ₂ SeO ₃ .5H ₂ O	-14.646	-13.667		-22.486	
Zn ₃ (PO ₄) ₂ .4H ₂ O	-10.765	-10.833		-29.325	
Cd ₃ (PO ₄) ₂	-18.171	-16.651		-31.281	
Cu ₃ (PO ₄) ₂	-12.590	-13.931		-32.305	
Cu ₃ (PO ₄) ₂ .3H ₂ O	-14.322	-15.663		-34.036	
STRENGITE	-1.688	-3.449		-14.859	
Mg ₃ (PO ₄) ₂	-11.252	-7.379		-25.477	
MgHPO ₄ .3H ₂ O	-3.812	-3.616		-12.502	
HYDROXYLAPATITE	-0.221 -2.486	8.989 -1.958		-8.830	
CaHPO ₄ .2H ₂ O CaHPO ₄	-2.486	-1.958		-8.947 -8.666	
Ca ₃ (PO ₄) ₂ (beta)	-2.205 -4.097	0.772		-11.632	
Ca ₄ H(PO ₄) ₃ ,3H ₂ O	- 4.037 -7.419	-2.021		-21.414	
SrHPO ₄	-4.421	-3.761		-9.685	
BaHPO ₄	-6.164	-5.388		-10.266	
AlAsO ₄ .2H ₂ O	-10.391	-10.274		-21.202	
Zn ₃ (AsO ₄) ₂ .2.5H ₂ O	-28.806	-20.442		-38.113	
Cu ₃ (AsO ₄) ₂ .2H ₂ O	-24.513	-17.422		-34.973	
FeAsO ₄ .2H ₂ O	-12.974	-10.519		-21.518	
Ca ₃ (AsO ₄) ₂ .4H ₂ O	-24.291	-10.989		-22.571	
Ba ₃ (AsO ₄) ₂	-6.455	7.592		2.341	

Table H-6. Saturation indices for all minerals calculated using MINTEQA2: Dewey-sand.

Solid/Mineral DS-1 DS-2 DS-3 DS-4 PH 6.17 PH 8.00 PH 9.94 PH 12.4 PH 12.6 Cas(ASO_1);OH 35.861 -14.684 -9.972 -30.39 Cas(OH)_2(ASO_1);4H₂O -35.861 -14.684 -9.972 -30.39 Cas(OH)_2(ASO_1);4H₂O -25.527 -12.757 -15.047 -27.66 FeASO_4 -13.039 -10.625 -14.117 -20.62 Cds(ASO_1); -25.258 -18.213 -21.143 -32.02 Cus(ASO_1); -25.258 -18.213 -21.143 -32.02 Cus(ASO_1); -25.258 -18.213 -20.328 -35.72 A½(SeO_3) -9.812 -18.257 -29.551 -52.44 CaSeO_3 -3.557 -2.321 -2.871 -10.35 -2.871		Saturation Index					
PH 6.17 PH 8.00 PH 9.94 PH 12.4	Solid/Mineral	DS-1		1	DS-4		
CaNaAsO ₄ 7.5H ₂ O -14.042 -7.562 -6.067 -13.92 Ca ₈ (AsO ₄) ₂ (AsO ₄) -35.661 -14.684 -9.972 -30.39 Ca ₈ (CH ₂ (AsO ₄) ₂ :4H ₂ O -35.637 -118.624 -13.077 -27.66 Mg ₃ (AsO ₄) -25.527 -12.757 -15.047 -27.66 Cu ₃ (AsO ₄) -25.528 18.213 -21.143 -32.09 Cu ₃ (AsO ₄) -22.232 -14.793 -20.328 -35.72 Al ₂ (SeO ₃) -9.812 -18.257 -29.551 -52.44 CaSeO ₃ -3.557 -2.321 -2.2871 -10.34 CaSeO ₃ -6.998 -7.717 -19.972 -16.72 CuSeO ₃ -7.856 -7.777 -10.901 -19.13 Fe ₂ (SeO ₃) ₃ BH ₂ O -4.2.067 -4.442 -5.153 -12.46 MgSeO ₃ -4.301 -3.112 -5.153 -12.46 MgSeO ₃ -4.301 -3.12 -5.153 -12.46 Ma ₂ SeO ₃ -9.280 -7.992 -7.738 <th>30IIu/Willierai</th> <th></th> <th></th> <th></th> <th></th>	30IIu/Willierai						
Ca _A (ASO _A) _C OH -35.861 -14.884 -9.972 -30.39 Ca _A (OH) _Z (ASO _A) ₂ +H ₂ O -35.163 -18.624 -13.575 -28.08 Mgg(ASOA) ₂ -25.527 -12.767 -15.047 -27.66 FeASO _A -13.039 -10.625 -14.117 -20.62 Cdy(ASO _A) ₂ -25.258 -18.213 -21.143 -32.09 Cdy(ASO _A) ₂ -24.232 -14.793 -20.328 -35.72 Alg(SeO ₃) -3.567 -2.321 -2.871 -15.24 CaSeO ₃ :H ₂ O -4.367 -3.132 -3.681 -11.15 CdSeO ₃ -6.998 -7.717 -9.972 -16.72 CuSeO ₃ -7.856 -7.777 -9.972 -16.72 Fey(SeO ₃) ₈ H-2O -42.067 -46.442 -57.261 -79.92 MgSeO ₃ -4.301 -3.112 -51.53 -14.54 Na ₂ SeO ₃ -4.520 -4.398 -6.279 -13.55 SeO ₂ -12.295 -15.322 -18.731 -	CaNaAaO 7511O			•	•		
Ca _u (OH) _Z (AsO ₄) ₂ +H ₂ O -35.163 -18.624 -13.575 -28.08 Mg _M (AsO4) ₂ -25.527 -12.757 -15.047 -27.66 FeASO ₄ -13.039 -10.625 -14.117 -20.60 Cdy(AsO ₂) ₂ -22.258 -18.213 -21.143 -32.09 Cuy(AsO ₂) ₂ -24.232 -14.793 -20.328 -35.72 CaSeO ₃ -9.812 -18.257 -2.9551 -52.44 CaSeO ₃ :H ₂ O -4.367 -3.132 -2.3681 -11.15 CaSeO ₃ :H ₂ O -4.367 -3.132 -3.681 -11.15 CuSeO ₃ -6.998 -7.777 -10.901 -19.13 Fe ₂ (SeO ₃) ₃ EH ₂ O -4.2067 -46.442 -57.261 -79.59 MgSeO ₃ -4.301 -3.112 -5.153 -12.46 MgSeO ₃ -4.301 -3.112 -5.153 -12.46 MgSeO ₃ -4.307 -7.992 -7.738 -17.33 Zn(SeO ₂) ₂ H-Q -7.208 -6.988 -8.840							
Mgs(AsO4) ₂ -25.527 -12.757 -15.047 -27.66 FeAsO ₄ -13.039 -10.625 -14.1117 -20.62 Cd ₃ (AsO ₄) ₂ -25.258 -18.213 -21.143 32.09 Cd ₃ (AsO ₄) ₂ -24.232 -14.793 -20.328 -35.72 Al ₂ (SeO ₃) ₃ -9.812 -18.257 -29.551 -52.44 CaSeO ₃ -3.557 -2.321 -2.871 -10.34 CaSeO ₃ -6.998 -7.717 -9.972 -16.72 CuSeO ₃ -6.998 -7.717 -9.972 -16.72 CuSeO ₃ -7.856 -7.777 -10.901 19.13 Fe ₂ (SeO ₃) ₃ -14.384 -18.759 -29.578 -51.90 MgSeO ₃ -4.2067 -46.442 -57.261 -79.59 MgSeO ₃ -4.520 -4.398 -7.992 -7.738 -17.85 Na;SeO ₃ -9.280 -7.992 -7.738 -17.85 SeO ₂ -4.520 -4.398 -6.279 -13.55 SeO ₂ -12.925 -15.320 -18.731 -24.86 SeO ₂ -12.925 -15.320 -18.731 -24.80 SeO ₂ -12.926 -15.330 -18.731 -24.80 SeO ₂ -12.926 -15.330 -18.731 -24.80 SeO ₂ -12.926 -15.330 -18.731 -24.80 SeO ₂ -12.927 -12.67 -2.626 0.379 SeO ₂ -12.927 -12.67 -2.626 0.379 SeO ₂ -12.928 -12.928 -12.928 -12.928 SeO ₂ -12.928 -12.928 -12.928 -12.928 SeO ₂ -12.928 -12.928							
FeASO ₄ -13.039 -10.625 -14.117 -20.62 Cdy(ASO ₄) ₂ -25.258 -18.213 -21.143 -32.09 Cuy(ASO ₄) ₂ -24.232 -14.793 -20.328 35.72 Al₂(SeO ₃) ₃ -9.812 -18.257 -29.551 -52.44 CaSeO ₃ †+QO -3.557 -2.321 -2.871 -10.34 CaSeO ₃ †+QO -4.367 -3.132 -3.881 111.15 CdSeO ₃ -6.998 -7.717 -9.972 -16.72 CuSeO ₃ -7.866 -7.777 -10.901 -19.13 Fe₂(SeO ₃) ₃ -14.301 -13.12 -5.153 -12.95 MgSeO ₃ -4.301 -3.112 -5.153 -12.95 MgSeO ₃ -9.280 -7.939 -13.55 -12.261 -79.59 MgSeO ₃ -9.2407 -7.080 -6.958 -8.840 -16.11 Al(OH) ₃ (am) -0.141 -0.771 -1.302 -3.548 SeO ₂ -12.925 -15.330 -1.672							
Cds(ASO ₄)₂ -25.258 -18.213 -21.143 -32.09 Cus(ASO ₄)₂ -24.232 -14.793 -20.328 -35.72 CaSeO₃ -3.557 -2.321 -2.871 -10.34 CaSeO₃ -3.557 -2.321 -2.871 -10.34 CaSeO₃ -3.698 -7.717 -9.72 -16.72 CuSeO₃ -7.856 -7.777 -10.901 -19.13 Fe₂(SeO₃)₃ -14.384 -18.759 -29.578 -51.90 MgSeO₃ -4.301 -3.112 -5.153 -12.46 MgSeO₃ -4.301 -3.112 -5.153 -12.46 Na₂SeO₃ -9.280 -7.992 -7.738 +7.738 ZnSeO₃ -4.520 -4.398 -8.840 -16.11 SeO₂ -12.925 -15.320 -18.731 -2.462 Al(OH)₃ -10.141 -0.771 -1.032 -1.732 -3.548 Al(OH)₃ -10.141 -0.771 -1.322 -1.326 -1.332 -1.332	/lg ₃ (AsO4) ₂		-12.757	-15.047	-27.666		
Cus(ASO ₄)₂ -24.232 -14.793 -20.328 -35.72 Al₂(SeO₃)₃ -9.812 -18.257 -29.551 52.44 CaSeO₃ -3.557 -2.321 -2.871 10.34 CaSeO₃ -6.988 -7.717 -9.972 -16.72 CuSeO₃ -7.856 -7.717 -9.972 -16.72 CuSeO₃ -7.856 -7.717 -19.972 -16.72 Fe₂(SeO₃)₃ -14.384 -18.759 -29.578 -51.90 Fe₂(SeO₃)₃ -14.384 -18.759 -29.578 -51.90 MgSeO₃ -4.301 -3.112 -5.153 12.46 MgSeO₃ -4.520 -4.398 -6.279 13.55 ZnSeO₃+I₂O -7.2925 -15.320 -18.731 -24.86 AI(OH)₃ (am) -0.141 -0.771 -1.302 -3.548 BOEHMITE 2.082 1.452 0.921 -3.263 Zn(OH)₂ (am) -6.053 -3.537 2.007 -3.150 Zn(OH)₂ (am) -6	FeAsO₄	-13.039	-10.625	-14.117	-20.627		
Alg(SeO ₃) ₈	$Cd_3(AsO_4)_2$	-25.258	-18.213	-21.143	-32.093		
Alg(SeO ₃) ₈	Cu ₃ (AsO ₄) ₂	-24.232	-14.793	-20.328	-35.724		
CaSeO₃ -3.557 -2.321 -2.871 -10.34 CaSeO₃·H₂O -4.367 -3.132 -3.681 -11.15 CdSeO₃ -6.998 -7.717 -10.901 -19.13 Fe₂(SeO₃)₃ -7.856 -7.777 -10.901 -19.13 Fe₂(SeO₃)₃ -14.384 -18.759 -29.578 51.90 MgSeO₃ -4.301 -3.112 -5.153 -12.46 MgSeO₃ -4.301 -3.112 -5.153 -12.46 Na₂SeO₃ -9.280 -7.992 -7.738 17.83 ZnSeO₃ -4.520 -4.398 -6.279 -13.55 ZnSeO₃ -4.520 -4.398 -6.279 -7.738 17.83 ZnSeO₃ -1.2925 -15.320 -18.731 -2.486 SeO₂ -12.925 -15.320 -18.731 -2.486 Al(OH)₃ (am) -0.141 -0.771 -1.302 -3.548 BOEHMITE 2.082 1.452 0.921 -1.326 GIBSITE 2.3		-9.812	-18.257		-52.440		
CaSeO₃H₂O 4.367 -3.132 -3.681 -11.15 CdSeO₃ 6.998 7.7177 -9.972 -16.72 CuSeO₃ -7.856 -7.777 -10.901 -19.13 Fe₂(SeO₃)₃ -14.384 -18.759 -29.578 -51.90 MgSeO₃ -4.301 -3.112 -5.153 -12.46 MgSeO₃ -4.301 -3.112 -5.153 -12.46 Ma₂SeO₃ -9.280 -7.992 -7.738 -12.46 Xa₂SeO₃ -4.520 -4.398 -6.279 -13.52 ZnSeO₃H₂O -7.080 -6.958 -8.840 -16.11 SeO₂ -1.2925 -15.320 -18.731 -24.86 Al(OH)₃ (am) -0.141 -0.771 -1.302 -3.548 BOEHMITE 2.082 1.452 0.921 -1.332 ZIN(OH)₂ (amm) -6.053 -3.537 -2.007 -3.157 ZIN(OH)₂ (bela) -5.333 -2.817 -1.287 -2.430 ZIN(OH)₂ (bela) -5.31	-1 -7-						
CdSeO ₃ -6.998 -7.717 -9.972 -16.72 CuSeO ₃ -7.856 -7.777 -10.901 19.13 Fe ₂ (SeO ₃) ₃ 6H ₂ O -42.067 -46.442 -57.261 -79.59 MgSeO ₃ -4.301 -3.112 -5.153 -12.46 Na ₂ SeO ₃ -9.280 -7.992 -7.738 -17.83 ZnSeO ₃ -4.520 -4.998 -6.279 -13.55 ZnSeO ₃ -4.520 -4.998 -6.279 -13.55 ZnSeO ₃ , H ₂ O -7.080 -6.958 -8.840 -16.11 SeO ₂ -12.925 -15.320 -18.731 -2.486 AI(OH) ₃ (am) -0.141 -0.771 -1.032 -3.548 BOEHMITE 2.082 1.452 0.921 -1.326 BIBSITE 2.368 1.733 1.207 -1.032 Zn(OH) ₂ (am) -6.053 3.537 -2.007 -3.15 Zn(OH) ₂ (gamma) -5.333 -2.817 -1.267 -2.410 Zn(OH)	•						
CuSeO₃ -7.856 -7.777 -10.901 -19.13 Fe₂(SeO₃)₃ -14.384 18.759 -29.578 51.90 Fe₂(SeO₃)₃ 6H₂O -42.067 -46.442 -57.261 -79.92 MgSeO₃ -9.280 -7.992 -7.738 -17.83 ZnSeO₃ -4.520 -4.398 -6.279 -13.55 ZnSeO₂ -12.925 -15.320 -18.731 -24.86 Al(OH)₃ (am) -0.141 -0.771 -1.302 -3.548 BOEHMITE 2.088 1.738 1.207 -1.032 Zn(OH)₂ (am) -6.053 -3.537 -2.007 -3.150 Zn(OH)₂ (am) -5.333 -2.817 -1.267 -2.410 Zn(OH)₂ (psilon) -5.							
Fe ₂ (SeO ₃) ₃ 6H ₂ O -14.384 -18.759 -29.578 -51.90 Fe ₂ (SeO ₃) ₃ 6H ₂ O -42.067 -46.442 -57.261 -79.59 MgSeO ₃ -4.301 -3.112 -5.153 -12.46 Ma ₂ SeO ₃ -9.280 -7.992 -7.738 -17.83 ZnSeO ₃ -4.520 -4.398 -6.279 -13.55 ZnSeO ₂ -12.925 -15.320 -18.731 -24.86 Al(OH) ₃ (am) -0.141 -0.771 -1.302 -3.548 BOEHMITE 2.082 1.452 0.921 -1.326 DIASPORE 3.787 3.157 2.626 0.379 GIBBSITE 2.368 1.738 1.207 -1.032 Zn(OH) ₂ (am) -6.053 -3.537 -2.007 -3.150 Zn(OH) ₂ (beta) -5.333 -2.817 -1.287 -2.410 Zn(OH) ₂ (gamma) -5.113 -2.597 -1.067 -2.216 ZnO (active) -4.767 -2.250 -0.721 -1.864							
Fe ₂ (SeO ₃) ₃ 6H ₂ O -42.067 -46.442 -57.261 -79.59 MgSeO ₃ -4.301 -3.112 -5.153 -12.46 Na ₂ SeO ₃ -9.280 -7.992 -7.738 -17.83 ZnSeO ₃ -4.520 -4.938 -6.279 -13.55 ZnSeO ₃ -4.520 -4.938 -6.279 -13.55 ZnSeO ₃ -4.520 -4.938 -6.279 -13.55 Al(OH) ₃ (am) -0.141 -0.771 -1.302 -3.548 Al(OH) ₃ (am) -0.141 -0.771 -1.302 -3.531 BOEHMITE 2.082 1.452 0.921 -1.326 DIASPORE 3.787 3.157 2.626 0.379 GIBSBITE 2.368 1.733 1.207 -1.032 Zn(OH) ₂ (am) -6.053 -3.537 -2.007 -3.152 Zn(OH) ₂ (beta) -5.333 -2.817 -1.267 -2.432 Zn(OH) ₂ (psilon) -5.113 -2.597 -1.067 -2.216 Zn							
MgSeO ₃	Fe ₂ (SeO ₃) ₃	-14.384			-51.909		
Na₂SeO₃ -9.280 -7.992 -7.738 -17.83 ZnSeO₃ H₂O -4.520 -4.938 -6.279 -13.55 ZnSeO₃ H₂O -7.080 -6.958 -8.840 -16.11 SeO₂ -12.925 -15.320 -18.731 -24.86 Al(OH)₃ (am) -0.141 -0.771 -1.302 -3.548 BOEHMITE 2.082 1.452 0.921 -1.326 DIASPORE 3.787 3.157 2.626 0.379 GIBBSITE 2.368 1.738 1.207 -1.032 Zn(OH)₂ (am) -6.053 -3.537 -2.007 -3.150 Zn(OH)₂ (beta) -5.333 -2.817 -1.267 -2.410 Zn(OH)₂ (gamma) -5.313 -2.97 -1.267 -2.410 Zn(OH)₂ (gamma) -5.113 -2.597 -1.067 -2.210 Zn(OH)₂ (gamma) -4.3613 -2.977 -1.267 -2.410 Zn(OH)₂ (gamma) -4.368 -6.692 -5.536 -6.156 Cd(OH)₂ (acti	Fe ₂ (SeO ₃) _{3.} 6H ₂ O	-42.067	-46.442	-57.261	-79.591		
ZnSeO₃ -4.520 -4.398 -6.279 -13.55 ZnSeO₂ -12.925 -15.320 -18.731 -24.86 Al(OH)₃ (am) -0.141 -0.771 -1.302 -3.548 BOEHMITE 2.082 1.452 0.921 -1.326 BOEHMITE 2.082 1.452 0.921 -1.326 GIBSSITE 2.368 1.738 1.207 -1.032 Zn(OH)₂ (am) -6.053 -3.537 -2.007 -3.150 Zn(OH)₂ (am) -6.053 -3.537 -2.007 -3.150 Zn(OH)₂ (am) -6.053 -3.537 -2.007 -3.150 Zn(OH)₂ (am) -5.333 -2.817 -1.287 -2.430 Zn(OH)₂ (psilon) -5.113 -2.797 -1.267 -2.410 ZnO (active) -4.767 -2.250 -0.721 -1.864 ZiNCITE -4.913 -2.396 -0.867 -2.010 Zd(OH)₂ -8.282 -6.606 -5.450 -6.072 MONTEPONITE <td< td=""><td>∕lgSeO₃</td><td>-4.301</td><td>-3.112</td><td>-5.153</td><td>-12.464</td></td<>	∕lgSeO₃	-4.301	-3.112	-5.153	-12.464		
ZnSeO₂ -12.925 -15.320 -18.731 -24.86 AI(OH)₃ (am) -0.141 -0.771 -13.02 -3.548 BOEHMITE 2.082 1.452 0.921 -1.326 DIASPORE 3.787 3.157 2.626 0.379 GIBBSITE 2.368 1.738 1.207 -1.033 Zn(OH)₂ (am) -6.053 -3.537 -2.007 -3.150 Zn(OH)₂ (beta) -5.333 -2.817 -1.287 -2.430 Zn(OH)₂ (psilon) -5.313 -2.797 -1.267 -2.410 ZnO(H)₂ (gamma) -5.313 -2.797 -1.267 -2.410 ZnO (active) -4.767 -2.250 -0.721 -1.864 ZINCITE -4.913 -2.396 -0.867 -2.010 Cd(OH)₂ (am) -8.368 -6.692 -5.536 -6.156 Cd(OH)₂ (am) -8.368 -6.692 -5.536 -6.156 Cd(OH)₂ (am) -8.368 -6.692 -5.536 -6.156 Cd(OH)₂ (am)<	Na ₂ SeO ₃	-9.280	-7.992	-7.738	-17.832		
ZnSeO₂ -12.925 -15.320 -18.731 -24.86 AI(OH)₃ (am) -0.141 -0.771 -13.02 -3.548 BOEHMITE 2.082 1.452 0.921 -1.326 DIASPORE 3.787 3.157 2.626 0.379 GIBBSITE 2.368 1.738 1.207 -1.033 Zn(OH)₂ (am) -6.053 -3.537 -2.007 -3.150 Zn(OH)₂ (beta) -5.333 -2.817 -1.287 -2.430 Zn(OH)₂ (psilon) -5.313 -2.797 -1.267 -2.410 ZnO(H)₂ (gamma) -5.313 -2.797 -1.267 -2.410 ZnO (active) -4.767 -2.250 -0.721 -1.864 ZINCITE -4.913 -2.396 -0.867 -2.010 Cd(OH)₂ (am) -8.368 -6.692 -5.536 -6.156 Cd(OH)₂ (am) -8.368 -6.692 -5.536 -6.156 Cd(OH)₂ (am) -8.368 -6.692 -5.536 -6.156 Cd(OH)₂ (am)<		-4.520	-4.398	-6.279	-13.554		
SeO₂ -12.925 -15.320 -18.731 -24.86 AI(OH)₃ (am) -0.141 -0.771 -1.302 -3.548 BOEHMITE 2.082 1.452 0.921 -1.326 DIASPORE 3.787 3.157 2.626 0.379 GIBBSITE 2.368 1.738 1.207 -1.035 Zn(OH)₂ (am) -6.053 -3.537 -2.007 -3.150 Zn(OH)₂ (beta) -5.333 -2.817 -1.287 -2.430 Zn(OH)₂ (apmma) -5.313 -2.797 -1.267 -2.410 Zn(OH)₂ (apision) -5.113 -2.597 -1.067 -2.210 ZnO (active) -4.767 -2.250 -0.721 -1.864 ZiNCITE -4.913 -2.396 -0.867 -2.010 Cd(OH)₂ (am) -8.368 -6.692 -5.536 -6.158 Cd(OH)₂ (am) -8.388 -6.692 -5.536 -6.158 Cd(OH)₂ (am) -8.282 -6.606 -5.450 -6.072 MONTEPONITE <td></td> <td></td> <td></td> <td></td> <td></td>							
AI(OH)₃ (am)							
DIASPORE 3.787 3.157 2.626 0.379	_						
DIASPORE 3.787 3.157 2.626 0.379 GIBBSITE 2.368 1.738 1.207 -1.038 Zn(OH)₂ (am) -6.053 -3.537 -2.007 -3.156 Zn(OH)₂ (beta) -5.333 -2.817 -1.287 -2.430 Zn(OH)₂ (gamma) -5.313 -2.797 -1.267 -2.410 Zn(OH)₂ (pesiton) -5.113 -2.597 -1.067 -2.210 ZnO (active) -4.767 -2.250 -0.721 -1.864 ZiNCITE -4.913 -2.396 -0.867 -2.010 Cd(OH)₂ (am) -8.368 -6.692 -5.536 -6.158 Cd(OH)₂ (am) -8.388 -6.692 -5.536 -6.158 Cd(OH)₂ (am) -8.282 -6.606 -5.450 -6.072 MONTEPONITE -9.741 -8.065 -6.999 -7.531 Cu(OH)₂ -3.750 -1.276 -0.988 -3.093 ERRIHYDRITE 0.628 2.033 1.739 -0.225 Cr(OH)₃ (am)	(/- (/						
GIBBSITE 2.368 1.738 1.207 -1.038 Zn(OH)₂ (am) -6.053 -3.537 -2.007 -3.150 Zn(OH)₂ (beta) -5.779 -3.263 -1.733 -2.876 Zn(OH)₂ (gamma) -5.313 -2.877 -1.267 -2.430 Zn(OH)₂ (epsilon) -5.113 -2.597 -1.067 -2.210 ZnO (active) -4.767 -2.250 -0.721 -1.864 ZiNCITE -4.913 -2.396 -0.867 -2.010 ZiNCIE -4.913 -2.396 -0.867 -2.010 ZiNCIE -4.913 -2.396 -0.867 -2.016 ZiNCIE -4.913 -2.396 -0.867 -2.016 Cd(OH)₂ (am) -8.368 -6.692 -5.536 -6.152 MONTEPONITE -9.741 -8.065 -6.909 -7.531 Cu(OH)₂ -3.750 -1.276 -0.988 -3.093 TENRITE -0.628 2.033 1.739 -0.225 GOETHITE <t< td=""><td></td><td></td><td></td><td></td><td></td></t<>							
Zn(OH) ₂ (am)					0.379		
Zn(OH)₂ -5.779 -3.263 -1.733 -2.876 Zn(OH)₂ (beta) -5.333 -2.817 -1.287 -2.430 Zn(OH)₂ (gamma) -5.313 -2.797 -1.267 -2.410 ZnO (active) -4.767 -2.259 -1.067 -2.210 ZnO (active) -4.767 -2.250 -0.721 -1.864 ZINCITE -4.913 -2.396 -0.867 -2.010 Cd(OH)₂ (am) -8.368 -6.692 -5.536 -6.158 Cd(OH)₂ (am) -8.282 -6.606 -5.450 -6.072 MONTEPONITE -9.741 -8.065 -6.909 -7.531 Cu(OH)₂ -3.750 -1.276 -0.988 -3.032 TENORITE -2.719 -0.245 0.042 -2.062 FERRIHYDRITE 0.628 2.033 1.739 -0.225 GOETHITE -3.328 4.733 4.439 2.472 Cr(OH)₃ (am) -1.968 0.154 -0.245 -2.681 ERRIHYDRITE	SIBBSITE	2.368	1.738	1.207	-1.039		
Zn(OH) ₂ (beta) -5.333 -2.817 -1.287 -2.430 Zn(OH) ₂ (agmma) -5.313 -2.797 -1.267 -2.410 Zn(OH) ₂ (epsilon) -5.113 -2.597 -1.067 -2.210 ZnO (active) -4.767 -2.250 -0.721 -1.864 Zn(OH) ₂ (am) -4.767 -2.250 -0.721 -1.864 Zn(OH) ₂ (am) -8.368 -6.692 -5.536 -6.158 Cd(OH) ₂ -8.282 -6.606 -5.450 -6.072 MONTEPONITE -9.741 -8.065 -6.909 -7.531 Cu(OH) ₂ -3.750 -1.276 -0.988 -3.093 TENORITE -2.719 -0.245 -0.404 -2.062 FERRIHYDRITE 0.628 2.033 1.739 -0.225 GOETHITE 3.328 4.733 4.439 2.472 Cr(OH) ₃ (am) -1.968 0.154 -0.245 -2.681 Cr(OH) ₃ (am) -1.968 0.154 -0.245 -2.681 Cr(OH) ₃ (am) -1.968 0.154 -0.245 -2.681 Cr(OH) ₂ (active) -9.455 -5.870 -4.501 -5.680 LIME -22.705 -19.075 -16.213 -17.555 PORTLANDITE -12.811 -9.180 -6.319 -7.657 Ba(OH) ₂ .8H ₂ O -18.944 -15.287 -11.415 -11.60 As ₂ O ₅ -3.9.942 -37.925 -44.322 -53.400 As ₂ O ₅ -3.077 -1.668 0.408 -0.654 -5.148 As ₂ O ₅ -3.077 -1.668 0.408 -0.654 -5.148 As ₂ O ₅ -3.077 -1.167 0.370 -4.503 As ₂ O ₅ -3.083 -3.077 -1.167 0.370 -4.503 As ₂ O ₅ -3.083 -3.077 -1.167 0.37	'n(OH) ₂ (am)	-6.053	-3.537	-2.007	-3.150		
Zn(OH) ₂ (beta) -5.333 -2.817 -1.287 -2.430 Zn(OH) ₂ (agmma) -5.313 -2.797 -1.267 -2.410 Zn(OH) ₂ (epsilon) -5.113 -2.597 -1.067 -2.210 Zn(OH) ₂ (epsilon) -5.113 -2.597 -1.067 -2.210 ZnO (active) -4.767 -2.250 -0.721 -1.864 Zn(OH) ₂ (am) -8.368 -6.692 -5.536 -6.158 Cd(OH) ₂ -8.282 -6.606 -5.450 -6.072 MONTEPONITE -9.741 -8.065 -6.909 -7.531 Cu(OH) ₂ -3.750 -1.276 -0.988 -3.093 TENORITE -2.719 -0.245 -0.042 -2.062 EFRRIHYDRITE 0.628 2.033 1.739 -0.225 GOETHITE 3.328 4.733 4.439 2.472 Cr(OH) ₃ (am) -1.968 0.154 -0.245 -2.681 Cr(OH) ₃ (am) -1.968 0.154 -0.245 -2.681 Cr(OH) ₃ (am) -7.505 -3.920 -2.551 -3.730 -4.766 BRUCITE -7.505 -3.920 -2.551 -3.730 -4.766 Mg(OH) ₂ (active) -9.455 -5.870 -4.501 -5.680 LIME -22.705 -19.075 -16.213 -17.55 PORTLANDITE -12.811 -9.180 -6.319 -7.657 Ba(OH) ₂ .8H ₂ O -18.944 -15.287 -11.415 -11.60 As ₂ O ₅ -3.9.942 -37.925 -44.322 -53.400 As ₂ O ₅ -3.9.942 -37.925 -44.322 -53.40 As ₂ O ₅ -3.9.942 -7.657 -11.867 11.279 7.344 AsGHEMITE 1.253 4.063 3.475 -0.460 As ₂ O ₅ -3.077 1.167 0.370 -4.503 Asgual -1.668 0.408 -0.654 -5.148 Asgual -1.668 -0.408 -0.654 -5.148 Asgual -1.253 -4.603 -7.294 -2.263 -7.294	'n(OH) ₂	-5.779	-3.263	-1.733	-2.876		
Zn(OH) ₂ (gamma) -5.313 -2.797 -1.267 -2.410 Zn(OH) ₂ (epsilon) -5.113 -2.597 -1.067 -2.210 ZnO (active) -4.767 -2.250 -0.721 -1.864 ZINCITE -4.913 -2.396 -0.867 -2.010 Cd(OH) ₂ (am) -8.368 -6.692 -5.536 -6.158 Cd(OH) ₂ (am) -8.282 -6.606 -5.450 -6.052 MONTEPONITE -9.741 -8.065 -6.909 -7.531 Cu(OH) ₂ (am) -3.750 -1.276 -0.988 -3.093 TENORITE -9.741 -8.065 -6.909 -7.531 Cu(OH) ₂ (am) -3.750 -1.276 -0.988 -3.093 TENORITE -2.719 -0.245 -0.042 -2.062 FERRIHYDRITE 0.628 2.033 1.739 -0.228 GOETHITE 3.328 4.733 4.439 2.472 Cr(OH) ₃ (am) -1.968 0.154 -0.245 -2.681					-2.430		
Zn(OH)₂ (epsilon) -5.113 -2.597 -1.067 -2.210 ZnO (active) -4.767 -2.250 -0.721 -1.864 ZiNCITE -4.913 -2.396 -0.867 -2.010 Cd(OH)₂ (am) -8.368 -6.692 -5.536 -6.150 Cd(OH)₂ -8.282 -6.606 -5.450 -6.072 MONTEPONITE -9.741 -8.065 -6.909 -7.531 Cu(OH)₂ -3.750 -1.276 -0.988 -3.093 TENORITE -2.719 -0.245 0.042 -2.062 FERRIHYDRITE 0.628 2.033 1.739 -0.226 GOETHITE 3.328 4.733 4.439 2.472 Cr(OH)₃ (am) -1.968 0.154 -0.245 -2.681 Cr(OH)₃ (am) -1.968 0.154 -0.245 -2.681 Cr(OH)₃ -4.054 -1.931 -2.330 -4.766 BRUCITE -7.505 -3.920 -2.551 -3.730 PERICLASE -12.							
ZnO (active) -4.767 -2.250 -0.721 -1.864 ZINCITE -4.913 -2.396 -0.867 -2.010 Cd(OH)₂ (am) -8.368 -6.692 -5.536 -6.156 Cd(OH)₂ -8.282 -6.606 -5.450 -6.072 MONTEPONITE -9.741 -8.065 -6.909 -7.531 Cu(OH)₂ -3.750 -1.276 -0.988 -3.093 TENORITE -2.719 -0.245 0.042 -2.062 FERRIHYDRITE 0.628 2.033 1.739 -0.228 GOETHITE 3.328 4.733 4.439 2.472 Cr(OH)₃ (am) -1.968 0.154 -0.245 -2.681 Cr(OH)₃ (am) -1.968 0.154 -0.245 -2.681 Cr(OH)₃ (am) -4.054 -1.931 -2.330 -4.766 BRUCITE -7.505 -3.920 -2.551 -3.730 PERICLASE -12.244 -8.660 -7.291 -8.470 Mg(OH)₂ (active) <td< td=""><td></td><td></td><td></td><td></td><td></td></td<>							
ZINCITE -4.913 -2.396 -0.867 -2.010 Cd(OH)₂ (am) -8.368 -6.692 -5.536 -6.158 Cd(OH)₂ -8.282 -6.606 -5.450 -6.072 MONTEPONITE -9.741 -8.065 -6.909 -7.531 Cu(OH)₂ -3.750 -1.276 -0.988 -3.093 TENORITE -2.719 -0.245 0.042 -2.062 FERRIHYDRITE 0.628 2.033 1.739 -0.228 GOETHITE 3.328 4.733 4.439 2.472 Cr(OH)₃ (am) -1.968 0.154 -0.245 -2.681 Cr(OH)₃ (am) -1.968 0.154 -0.245 -2.681 Cr(OH)₃ (am) -1.968 0.154 -0.245 -2.681 Cr(OH)₃ -4.054 -1.931 -2.330 -4.766 BRUCITE -7.505 -3.920 -2.551 -3.730 PERICLASE -12.244 -8.660 -7.291 -8.470 Mg(OH)₂ (active) -9.45							
Cd(OH)₂ (am) -8.368 -6.692 -5.536 -6.158 Cd(OH)₂ -8.282 -6.606 -5.450 -6.072 MONTEPONITE -9.741 -8.065 -6.909 -7.531 Cu(OH)₂ -3.750 -1.276 -0.988 -3.093 TENORITE -2.719 -0.245 0.042 -2.062 FERRIHYDRITE 0.628 2.033 1.739 -0.225 GOETHITE 3.328 4.733 4.439 2.472 Cr(OH)₃ (am) -1.968 0.154 -0.245 -2.681 Cr(OH)₃ (am) -1.968 0.154 -0.245 -2.681 Cr(OH)₃ (am) -4.054 -1.931 -2.330 -4.766 BRUCITE -7.505 -3.920 -2.551 -3.730 PERICLASE -12.244 -8.660 -7.291 -8.470 Mg(OH)₂ (active) -9.455 -5.870 -4.501 -5.680 LIME -22.705 -19.075 -16.213 -17.55 PORTLANDITE	, ,						
Cd(OH)₂ -8.282 -6.606 -5.450 -6.072 MONTEPONITE -9.741 -8.065 -6.909 -7.531 Cu(OH)₂ -3.750 -1.276 -0.988 -3.093 TENORITE -2.719 -0.245 0.042 -2.062 FERRIHYDRITE 0.628 2.033 1.739 -0.228 GOETHITE 3.328 4.733 4.439 2.472 Cr(OH)₃ (am) -1.968 0.154 -0.245 -2.681 Cr(OH)₃ -4.054 -1.931 -2.330 4.768 BRUCITE -7.505 -3.920 -2.551 -3.73 PERICLASE -12.244 -8.660 -7.291 -8.470 Mg(OH)₂ (active) -9.455 -5.870 -4.501 -5.680 LIME -22.705 -19.075 -16.213 -17.55 PORTLANDITE -12.811 -9.180 -6.319 -7.657 Ba(OH)₂.8H₂O -18.944 -15.287 -11.415 -11.60 As₂O₅ -39.942 </td <td></td> <td></td> <td></td> <td></td> <td></td>							
MONTEPONITE -9.741 -8.065 -6.909 -7.531 Cu(OH)₂ -3.750 -1.276 -0.988 -3.093 TENORITE -2.719 -0.245 0.042 -2.062 FERRIHYDRITE 0.628 2.033 1.739 -0.226 GOETHITE 3.328 4.733 4.439 2.472 Cr(OH)₃ (am) -1.968 0.154 -0.245 -2.681 Cr(OH)₃ -4.054 -1.931 -2.330 -4.766 BRUCITE -7.505 -3.920 -2.551 -3.730 PERICLASE -12.244 -8.660 -7.291 -8.470 Mg(OH)₂ (active) -9.455 -5.870 -4.501 -5.680 LIME -22.705 -19.075 -16.213 -17.55 PORTLANDITE -1	Cd(OH) ₂ (am)		-6.692		-6.158		
Cu(OH)₂ -3.750 -1.276 -0.988 -3.093 TENORITE -2.719 -0.245 0.042 -2.062 FERRIHYDRITE 0.628 2.033 1.739 -0.226 GOETHITE 3.328 4.733 4.439 2.472 Cr(OH)₃ (am) -1.968 0.154 -0.245 -2.681 Cr(OH)₃ (am) -4.054 -1.931 -2.330 -4.766 BRUGITE -7.505 -3.920 -2.551 -3.730 PERICLASE -12.244 -8.660 -7.291 -8.470 Mg(OH)₂ (active) -9.455 -5.870 -4.501 -5.680 LIME -22.705 -19.075 -16.213 -17.55 PORTLANDITE -12.811 -9.180 -6.319 -7.657 Ba(OH)₂.8H₂0	Cd(OH) ₂	-8.282	-6.606	-5.450	-6.072		
TENORITE	MONTEPONITE	-9.741	-8.065	-6.909	-7.531		
TENORITE	Cu(OH) ₂	-3.750	-1.276	-0.988	-3.093		
FERRIHYDRITE 0.628 2.033 1.739 -0.228 GOETHITE 3.328 4.733 4.439 2.472 Cr(OH)3 (am) -1.968 0.154 -0.245 -2.681 Cr(OH)3 -4.054 -1.931 -2.330 -4.766 BRUCITE -7.505 -3.920 -2.551 -3.730 PERICLASE -12.244 -8.660 -7.291 -8.470 Mg(OH)2 (active) -9.455 -5.870 -4.501 -5.680 LIME -22.705 -19.075 -16.213 -17.55. PORTLANDITE -12.811 -9.180 -6.319 -7.657 Ba(OH)2.8H2O -18.944 -15.287 -11.415 -11.607 As ₂ O ₅ -39.942 -37.925 -44.322 -53.40 Al ₂ O ₃ 1.668 0.408 -0.654 -5.148 HEMATITE 9.057 11.867 11.279 7.344 MAGHEMITE 1.253 4.063 3.475 -0.460 LEPIDOCROCITE <td< td=""><td>ENORITE</td><td>-2.719</td><td>-0.245</td><td>0.042</td><td>-2.062</td></td<>	ENORITE	-2.719	-0.245	0.042	-2.062		
GOETHITE 3.328 4.733 4.439 2.472 Cr(OH)₃ (am) -1.968 0.154 -0.245 -2.681 Cr(OH)₃ -4.054 -1.931 -2.330 -4.766 BRUCITE -7.505 -3.920 -2.551 -3.730 PERICLASE -12.244 -8.660 -7.291 -8.470 Mg(OH)₂ (active) -9.455 -5.870 -4.501 -5.680 LIME -22.705 -19.075 -16.213 -17.55 PORTLANDITE -12.811 -9.180 -6.319 -7.657 Ba(OH)₂.8H₂O -18.944 -15.287 -11.415 -11.60 As₂O₅ -39.942 -37.925 -44.322 -53.40 Ak₂O₃ 1.668 0.408 -0.654 -5.148 HEMATITE 9.057 11.867 11.279 -3.34 MAGHEMITE 1.253 4.063 3.475 -0.460 LEPIDOCROCITE 2.448 3.853 3.559 1.592 Gr₂O₃ -3.077							
Cr(OH)₃ (am) -1.968 0.154 -0.245 -2.681 Cr(OH)₃ -4.054 -1.931 -2.330 -4.766 BRUCITE -7.505 -3.920 -2.551 -3.730 PERICLASE -12.244 -8.660 -7.291 -8.470 Mg(OH)₂ (active) -9.455 -5.870 -4.501 -5.680 LIME -22.705 -19.075 -16.213 -17.55 PORTLANDITE -12.811 -9.180 -6.319 -7.657 Ba(OH)₂.8H₂O -18.944 -15.287 -11.415 -11.60 As₂O₅ -39.942 -37.925 -44.322 -53.40 As₂O₅ -39.942 -37.925 -44.322 -53.40 As₂O₅ -39.942 -37.925 -44.322 -53.40 As₂O₃ 1.668 0.408 -0.654 -5.148 HEMATITE 9.057 11.867 11.279 7.344 MAGHEMITE 1.253 4.063 3.475 -0.460 LEPIDOCROCITE 2.448							
Cr(OH)₃ -4.054 -1.931 -2.330 -4.766 BRUCITE -7.505 -3.920 -2.551 -3.730 PERICLASE -12.244 -8.660 -7.291 -8.470 Mg(OH)₂ (active) -9.455 -5.870 -4.501 -5.680 LIME -22.705 -19.075 -16.213 -17.55 PORTLANDITE -12.811 -9.180 -6.319 -7.657 Ba(OH)₂.8H₂O -18.944 -15.287 -11.415 -11.60 As₂O₅ -39.942 -37.925 -44.322 -53.40 Ak₂O₃ 1.668 0.408 -0.654 -5.148 HEMATITE 9.057 11.867 11.279 7.344 MAGHEMITE 1.253 4.063 3.475 -0.460 LEPIDOCROCITE 2.448 3.853 3.559 1.592 Cr₂O₃ -3.077 1.167 0.370 -4.503 SPINEL -6.188 -3.863 -3.556 -9.225 MAGNESIOFERRITE 0.118							
BRUCITE -7.505 -3.920 -2.551 -3.730 PERICLASE -12.244 -8.660 -7.291 -8.470 Mg(OH)₂ (active) -9.455 -5.870 -4.501 -5.680 LIME -22.705 -19.075 -16.213 -17.55 PORTLANDITE -12.811 -9.180 -6.319 -7.657 Ba(OH)₂.8H₂O -18.944 -15.287 -11.415 -11.60 As₂O₅ -39.942 -37.925 -44.322 -53.40 Al₂O₃ 1.668 0.408 -0.654 -5.148 HEMATITE 9.057 11.867 11.279 7.344 HEMATITE 1.253 4.063 3.475 -0.460 ABCHEMITE 1.253 4.063 3.475 -0.460 LEPIDOCROCITE 2.448 3.853 3.559 1.592 Cr₂O₃ -3.077 1.167 0.370 -4.503 SPINEL -6.188 -3.863 -3.556 -9.225 MAGNESIOFERRITE 0.118 6.513 7.294 2.181 NATRON -11.930 -8.248 -4.583 -8.543 CUPRIC FERRITE 6.575 11.859 11.559 5.520 MgCr₂O₄ -12.296 -4.467 -3.895 -9.946 Zncl2 -16.872 -17.988 -20.309 -26.68 Zn₂(OH)₃Cl -10.471 -7.254 -6.121 -11.02 Zn₅(OH)₃Cl -10.471 -7.254 -6.121 -11.02 Zn₅(OH)₃Cl -10.221 -12.178 -14.873 -20.72 CdCl₂.H₂O -9.187 -11.144 -13.839 -19.69 CdCl₂.2.5H₂O -8.968 -10.925 -13.620 -19.47 CdOHCl -6.296 -6.437 -7.206 -10.44 MELANOTHALLITE -7.576 -18.734 -22.297 -29.63 ATACAMITE -5.664 -2.532 -3.883 -10.70 Fe(OH)₂.7Cl₀₃ 4.422 5.282 4.4411 1.659	` /- ` /						
PERICLASE -12.244 -8.660 -7.291 -8.470 Mg(OH) ₂ (active) -9.455 -5.870 -4.501 -5.680 LIME -22.705 -19.075 -16.213 -17.55 PORTLANDITE -12.811 -9.180 -6.319 -7.657 Ba(OH) ₂ .8H ₂ O -18.944 -15.287 -11.415 -11.60 As ₂ O ₅ -39.942 -37.925 -44.322 -53.40 Al ₂ O ₃ 1.668 0.408 -0.654 -5.148 HEMATITE 9.057 11.867 11.279 7.344 HEMATITE 9.057 11.867 11.279 7.346 HEPIDOCROCITE 2.448 3.853 3.559 1.592 Cr ₂ O ₃ -3.077 1.167 0.370 -4.503 SPINEL -6.188 -3.863 -3.556 -9.225 MAGNESIOFERRITE 0.118 6.513 7.294 2.181 NATRON -11.930 -8.248 -4.583 -8.543 CUPRIC FERRITE							
Mg(OH)₂ (active) -9.455 -5.870 -4.501 -5.680 LIME -22.705 -19.075 -16.213 -17.55. PORTLANDITE -12.811 -9.180 -6.319 -7.657 Ba(OH)₂.8H₂O -18.944 -15.287 -11.415 -11.60 As₂O₅ -39.942 -37.925 -44.322 -53.40 Al₂O₃ 1.668 0.408 -0.654 -5.148 HEMATITE 9.057 11.867 11.279 7.344 MAGHEMITE 1.253 4.063 3.475 -0.460 LEPIDOCROCITE 2.448 3.853 3.559 1.592 Cr₂O₃ -3.077 1.167 0.370 -4.503 SPINEL -6.188 -3.863 -3.556 -9.225 MAGNESIOFERRITE 0.118 6.513 7.294 2.181 NATRON -11.930 -8.248 -4.583 -8.543 CUPRIC FERRITE 6.575 11.859 11.559 5.520 MgCr₂O₄ -12.296			-3.920		-3.730		
LIME -22.705 -19.075 -16.213 -17.55. PORTLANDITE -12.811 -9.180 -6.319 -7.657 Ba(OH)₂.8H₂O -18.944 -15.287 -11.415 -11.60 As₂O₅ -39.942 -37.925 -44.322 -53.40 Al₂O₃ 1.668 0.408 -0.654 -5.148 HEMATITE 9.057 11.867 11.279 7.344 MAGHEMITE 1.253 4.063 3.475 -0.460 LEPIDOCROCITE 2.448 3.853 3.559 1.592 Cr₂O₃ -3.077 1.167 0.370 -4.503 SPINEL -6.188 -3.863 -3.556 -9.229 MAGNESIOFERRITE 0.118 6.513 7.294 2.181 NATRON -11.930 -8.248 -4.583 -8.543 CUPRIC FERRITE 6.575 11.859 11.559 5.520 MgCr₂O₄ -12.296 -4.467 -3.895 -9.946 Zn₂(OH)₃Cl -10.471	PERICLASE	-12.244	-8.660	-7.291	-8.470		
PORTLANDITE -12.811 -9.180 -6.319 -7.657 Ba(OH)₂.8H₂O -18.944 -15.287 -11.415 -11.60 As₂O₅ -39.942 -37.925 -44.322 -53.40 Al₂O₃ 1.668 0.408 -0.654 -5.14€ HEMATITE 9.057 11.867 11.279 7.344 MAGHEMITE 1.253 4.063 3.475 -0.460 LEPIDOCROCITE 2.448 3.853 3.559 1.592 Cr₂O₃ -3.077 1.167 0.370 -4.503 SPINEL -6.188 -3.863 -3.556 -9.229 MAGNESIOFERRITE 0.118 6.513 7.294 2.181 NATRON -11.930 -8.248 -4.583 -8.543 CUPRIC FERRITE 6.575 11.859 11.559 5.520 MgCr₂O₄ -12.296 -4.467 -3.895 -9.946 Zn₂(OH)₃Cl -10.471 -7.254 -6.121 -11.02 Zn₅(OH)₅Cl₂ -22.639	Mg(OH) ₂ (active)	-9.455	-5.870	-4.501	-5.680		
PORTLANDITE -12.811 -9.180 -6.319 -7.657 Ba(OH) ₂ .8H ₂ O -18.944 -15.287 -11.415 -11.60 As ₂ O ₅ -39.942 -37.925 -44.322 -53.40 Al ₂ O ₃ 1.668 0.408 -0.654 -5.148 HEMATITE 9.057 11.867 11.279 7.344 MAGHEMITE 1.253 4.063 3.475 -0.460 LEPIDOCROCITE 2.448 3.853 3.559 1.592 Cr ₂ O ₃ -3.077 1.167 0.370 -4.503 SPINEL -6.188 -3.863 -3.556 -9.225 MAGNESIOFERRITE 0.118 6.513 7.294 2.181 NATRON -11.930 -8.248 -4.583 -8.543 CUPRIC FERRITE 6.575 11.859 11.559 5.520 MgCr ₂ O ₄ -12.296 -4.467 -3.895 -9.946 Zn ₂ COH) ₃ CI -10.471 -7.254 -6.121 -11.02 Zn ₅ (OH) ₃ CI -10.471 -7.254 -6.121 -11.02 Zn ₅ (OH) ₈ Cl ₂ -22.639 -13.688 -9.893 -20.83 CdCl ₂ -10.221 -12.178 -14.873 -20.72 CdCl ₂ .H ₂ O -9.187 -11.144 -13.839 -19.69 CdCl ₂ .2.5H ₂ O -8.968 -10.925 -13.620 -19.47 CdOHCI -6.296 -6.437 -7.206 -10.44 MELANOTHALLITE -17.576 -18.734 -22.297 -29.63 ATACAMITE -5.664 -2.532 -3.883 -10.70 Fe(OH) _{2.7} Cl _{0.3} 4.422 5.282 4.4411 1.659		-22.705	-19.075	-16.213	-17.552		
Ba(OH)₂.8H₂O -18.944 -15.287 -11.415 -11.60 As₂O₅ -39.942 -37.925 -44.322 -53.40 Al₂O₃ 1.668 0.408 -0.654 -5.148 HEMATITE 9.057 11.867 11.279 7.344 MAGHEMITE 1.253 4.063 3.475 -0.460 LEPIDOCROCITE 2.448 3.853 3.559 1.592 Cr₂O₃ -3.077 1.167 0.370 -4.503 SPINEL -6.188 -3.863 -3.556 -9.229 MAGNESIOFERRITE 0.118 6.513 7.294 2.181 NATRON -11.930 -8.248 -4.583 -8.543 CUPRIC FERRITE 6.575 11.859 11.559 5.520 MgCr₂O₄ -12.296 -4.467 -3.895 -9.946 ZnclQ -16.872 -17.988 -20.309 -26.68 Zn₂(OH)₃Cl₂ -22.639 -13.688 -9.893 -20.83 CdCl₂ -10.221 <	PORTLANDITE	-12.811	-9.180	-6.319	-7.657		
As₂O₅ -39.942 -37.925 -44.322 -53.40 Al₂O₃ 1.668 0.408 -0.654 -5.148 HEMATITE 9.057 11.867 11.279 7.344 MAGHEMITE 1.253 4.063 3.475 -0.460 LEPIDOCROCITE 2.448 3.853 3.559 1.592 Cr₂O₃ -3.077 1.167 0.370 -4.503 SPINEL -6.188 -3.863 -3.556 -9.225 MAGNESIOFERRITE 0.118 6.513 7.294 2.181 NATRON -11.930 -8.248 -4.583 -8.543 CUPRIC FERRITE 6.575 11.859 11.559 5.520 MgCr₂O₄ -12.296 -4.467 -3.895 -9.946 ZnclOH)₃CI -10.471 -7.254 -6.121 -11.02 Zn₅(OH)₃CI₂ -22.639 -13.688 -9.893 -20.83 CdCl₂ -10.221 -12.178 -14.873 -20.72 CdCl₂.5H₂O -9.187 <		-18 944	-15 287	-11 415	-11 601		
Al₂O₃ 1.668 0.408 -0.654 -5.148 HEMATITE 9.057 11.867 11.279 7.344 MAGHEMITE 1.253 4.063 3.475 -0.460 LEPIDOCROCITE 2.448 3.853 3.559 1.592 Cr₂O₃ -3.077 1.167 0.370 -4.503 SPINEL -6.188 -3.863 -3.556 -9.225 MAGNESIOFERRITE 0.118 6.513 7.294 2.181 NATRON -11.930 -8.248 -4.583 -8.543 CUPRIC FERRITE 6.575 11.859 11.559 5.520 MgCr₂O₄ -12.296 -4.467 -3.895 -9.946 Znc(OH)₃CI -10.471 -7.254 -6.121 -11.02 Zn₂(OH)₃CI -10.471 -7.254 -6.121 -11.02 Zn₅(OH)₃Cl₂ -22.639 -13.688 -9.893 -20.83 CdCl₂.H₂O -9.187 -11.144 -13.839 -19.69 CdCl₂.5H₂O -8.968	` '						
HEMATITE 9.057 11.867 11.279 7.344 MAGHEMITE 1.253 4.063 3.475 -0.460 LEPIDOCROCITE 2.448 3.853 3.559 1.592 Cr₂O₃ -3.077 1.167 0.370 -4.503 SPINEL -6.188 -3.863 -3.556 -9.225 MAGNESIOFERRITE 0.118 6.513 7.294 2.181 NATRON -11.930 -8.248 -4.583 -8.543 CUPRIC FERRITE 6.575 11.859 11.559 5.520 MgCr₂O₄ -12.296 -4.467 -3.895 -9.946 Zn₂(OH)₃CI -10.471 -7.254 -6.121 -11.02 Zn₅(OH)₃CI -22.639 -13.688 -9.893 -20.83 CdCl₂ -10.221 -12.178 -14.873 -20.72 CdCl₂.42O -9.187 -11.144 -13.839 -19.69 CdCl₂.2.5H₂O -9.896 -10.925 -13.620 -19.47 CdOHCI -6.296							
MAGHEMITE 1.253 4.063 3.475 -0.460 LEPIDOCROCITE 2.448 3.853 3.559 1.592 Cr₂O₃ -3.077 1.167 0.370 -4.503 SPINEL -6.188 -3.863 -3.556 -9.225 MAGNESIOFERRITE 0.118 6.513 7.294 2.181 NATRON -11.930 -8.248 -4.583 -8.543 CUPRIC FERRITE 6.575 11.859 11.559 5.520 MgCr₂O₄ -12.296 -4.467 -3.895 -9.946 Znc(2) -16.872 -17.988 -20.309 -26.68 Zn₂(OH)₃Cl -10.471 -7.254 -6.121 -11.02 Zn₅(OH)₀Cl₂ -22.639 -13.688 -9.893 -20.83 CdCl₂ -10.221 -12.178 -14.873 -20.72 CdCl₂.42O -9.187 -11.144 -13.839 -19.69 CdCl₂.2.5H₂O -8.968 -10.925 -13.620 -19.47 CdOHCl -6.296 </td <td></td> <td></td> <td></td> <td></td> <td></td>							
LEPIDOCROCITE 2.448 3.853 3.559 1.592 Cr₂O₃ -3.077 1.167 0.370 -4.503 SPINEL -6.188 -3.863 -3.556 -9.229 MAGNESIOFERRITE 0.118 6.513 7.294 2.181 NATRON -11.930 -8.248 -4.583 -8.543 CUPRIC FERRITE 6.575 11.859 11.559 5.520 MgCr₂O₄ -12.296 -4.467 -3.895 -9.946 Znc(2 -16.872 -17.988 -20.309 -26.68 Zn₂(OH)₃Cl -10.471 -7.254 -6.121 -11.02 Zn₅(OH)₀Cl₂ -22.639 -13.688 -9.893 -20.83 CdCl₂ -10.221 -12.178 -14.873 -20.72 CdCl₂.H₂O -9.187 -11.144 -13.839 -19.69 CdCl₂.2.5H₂O -8.968 -10.925 -13.620 -19.47 CdOHCl -6.296 -6.437 -7.206 -10.44 MELANOTHALLITE -							
Cr₂O₃ -3.077 1.167 0.370 -4.503 SPINEL -6.188 -3.863 -3.556 -9.229 MAGNESIOFERRITE 0.118 6.513 7.294 2.181 NATRON -11.930 -8.248 -4.583 -8.543 CUPRIC FERRITE 6.575 11.859 11.559 5.520 MgCr₂O₄ -12.296 -4.467 -3.895 -9.946 Zncl2 -16.872 -17.988 -20.309 -26.68 Zn₂(OH)₃Cl -10.471 -7.254 -6.121 -11.02 Zn₅(OH)₀Cl₂ -22.639 -13.688 -9.893 -20.83 CdCl₂ -10.221 -12.178 -14.873 -20.72 CdCl₂.H₂O -9.187 -11.144 -13.839 -19.69 CdCl₂.2.5H₂O -8.968 -10.925 -13.620 -19.47 CdOHCl -6.296 -6.437 -7.206 -10.44 MELANOTHALLITE -17.576 -18.734 -22.297 -29.63 ATACAMITE <t< td=""><td></td><td></td><td></td><td></td><td>-0.460</td></t<>					-0.460		
SPINEL -6.188 -3.863 -3.556 -9.225 MAGNESIOFERRITE 0.118 6.513 7.294 2.181 NATRON -11.930 -8.248 -4.583 -8.543 CUPRIC FERRITE 6.575 11.859 11.559 5.520 MgCr₂O₄ -12.296 -4.467 -3.895 -9.946 Zncl2 -16.872 -17.988 -20.309 -26.68 Zn₂(OH)₃Cl -10.471 -7.254 -6.121 -11.02 Zn₅(OH)₅Cl₂ -22.639 -13.688 -9.893 -20.83 CdCl₂ -10.221 -12.178 -14.873 -20.72 CdCl₂.H₂O -9.187 -11.144 -13.839 -19.69 CdCl₂.2.5H₂O -8.968 -10.925 -13.620 -19.47 CdOHCl -6.296 -6.437 -7.206 -10.44 MELANOTHALLITE -17.576 -18.734 -22.297 -29.63 ATACAMITE -5.664 -2.532 -3.883 -10.70 Fe(OH)₂.rCl₀.3					1.592		
MAGNESIOFERRITE 0.118 6.513 7.294 2.181 NATRON -11.930 -8.248 -4.583 -8.543 CUPRIC FERRITE 6.575 11.859 11.559 5.520 MgCr ₂ O ₄ -12.296 -4.467 -3.895 -9.946 ZnCl2 -16.872 -17.988 -20.309 -26.68 Zn ₂ (OH) ₃ Cl -10.471 -7.254 -6.121 -11.02 Zn ₅ (OH) ₈ Cl ₂ -22.639 -13.688 -9.893 -20.83 CdCl ₂ -10.221 -12.178 -14.873 -20.72 CdCl ₂ .H ₂ O -9.187 -11.144 -13.839 -19.69 CdCl ₂ .2.5H ₂ O -8.968 -10.925 -13.620 -19.47 CdOHCI -6.296 -6.437 -7.206 -10.44 MELANOTHALLITE -17.576 -18.734 -22.297 -29.63 ATACAMITE -5.664 -2.532 -3.883 -10.70 Fe(OH) _{2.7} Cl _{0.3} 4.422 5.282 4.411 1.659	Cr ₂ O ₃	-3.077	1.167	0.370	-4.503		
MAGNESIOFERRITE 0.118 6.513 7.294 2.181 NATRON -11.930 -8.248 -4.583 -8.543 CUPRIC FERRITE 6.575 11.859 11.559 5.520 MgCr ₂ O ₄ -12.296 -4.467 -3.895 -9.946 ZnCl2 -16.872 -17.988 -20.309 -26.68 Zn ₂ (OH) ₃ Cl -10.471 -7.254 -6.121 -11.02 Zn ₅ (OH) ₈ Cl ₂ -22.639 -13.688 -9.893 -20.83 CdCl ₂ -10.221 -12.178 -14.873 -20.72 CdCl ₂ .H ₂ O -9.187 -11.144 -13.839 -19.69 CdCl ₂ .2.5H ₂ O -8.968 -10.925 -13.620 -19.47 CdOHCI -6.296 -6.437 -7.206 -10.44 MELANOTHALLITE -17.576 -18.734 -22.297 -29.63 ATACAMITE -5.664 -2.532 -3.883 -10.70 Fe(OH) _{2.7} Cl _{0.3} 4.422 5.282 4.411 1.659	SPINEL	-6.188	-3.863	-3.556	-9.229		
NATRON -11.930 -8.248 -4.583 -8.543 CUPRIC FERRITE 6.575 11.859 11.559 5.520 MgCr₂O₄ -12.296 -4.467 -3.895 -9.946 ZnCl2 -16.872 -17.988 -20.309 -26.68 Zn₂(OH)₃Cl -10.471 -7.254 -6.121 -11.02 Zn₅(OH)₅Cl₂ -22.639 -13.688 -9.893 -20.83 CdCl₂ -10.221 -12.178 -14.873 -20.72 CdCl₂.H₂O -9.187 -11.144 -13.839 -19.69 CdCl₂.2.5H₂O -8.968 -10.925 -13.620 -19.47 CdOHCI -6.296 -6.437 -7.206 -10.44 MELANOTHALLITE -17.576 -18.734 -22.297 -29.63 ATACAMITE -5.664 -2.532 -3.883 -10.70 Fe(OH)₂.7Cl₀.3 4.422 5.282 4.411 1.659	MAGNESIOFERRITE				2.181		
CUPRIC FERRITE 6.575 11.859 11.559 5.520 MgCr ₂ O ₄ -12.296 -4.467 -3.895 -9.946 ZnCl2 -16.872 -17.988 -20.309 -26.68 Zn ₂ (OH) ₃ Cl -10.471 -7.254 -6.121 -11.02 Zn ₅ (OH) ₈ Cl ₂ -22.639 -13.688 -9.893 -20.83 CdCl ₂ -10.221 -12.178 -14.873 -20.72 CdCl ₂ .H ₂ O -9.187 -11.144 -13.839 -19.69 CdCl ₂ .2.5H ₂ O -8.968 -10.925 -13.620 -19.47 CdOHCI -6.296 -6.437 -7.206 -10.44 MELANOTHALLITE -17.576 -18.734 -22.297 -29.63 ATACAMITE -5.664 -2.532 -3.883 -10.70 Fe(OH) _{2.7} Cl _{0.3} 4.422 5.282 4.411 1.659					-8.543		
MgCr₂O₄ -12.296 -4.467 -3.895 -9.946 ZnCl2 -16.872 -17.988 -20.309 -26.68 Zn₂(OH)₃Cl -10.471 -7.254 -6.121 -11.02 Zn₅(OH)₅Cl₂ -22.639 -13.688 -9.893 -20.83 CdCl₂ -10.221 -12.178 -14.873 -20.72 CdCl₂.H₂O -9.187 -11.144 -13.839 -19.69 CdCl₂.2.5H₂O -8.968 -10.925 -13.620 -19.47 CdOHCI -6.296 -6.437 -7.206 -10.44 MELANOTHALLITE -17.576 -18.734 -22.297 -29.63 ATACAMITE -5.664 -2.532 -3.883 -10.70 Fe(OH)₂.7Cl₀.3 4.422 5.282 4.411 1.659							
$ \begin{array}{c ccccccccccccccccccccccccccccccccccc$							
$\begin{array}{c ccccccccccccccccccccccccccccccccccc$							
Zn ₅ (OH) ₈ Cl ₂ -22.639 -13.688 -9.893 -20.83 CdCl ₂ -10.221 -12.178 -14.873 -20.72 CdCl ₂ .H ₂ O -9.187 -11.144 -13.839 -19.69 CdCl ₂ .2.5H ₂ O -8.968 -10.925 -13.620 -19.47 CdOHCI -6.296 -6.437 -7.206 -10.44 MELANOTHALLITE -17.576 -18.734 -22.297 -29.63 ATACAMITE -5.664 -2.532 -3.883 -10.70 Fe(OH) _{2.7} Cl _{0.3} 4.422 5.282 4.411 1.659							
CdCl2 -10.221 -12.178 -14.873 -20.72 CdCl2.H2O -9.187 -11.144 -13.839 -19.69 CdCl2.2.5H2O -8.968 -10.925 -13.620 -19.47 CdOHCI -6.296 -6.437 -7.206 -10.44 MELANOTHALLITE -17.576 -18.734 -22.297 -29.63 ATACAMITE -5.664 -2.532 -3.883 -10.70 Fe(OH)2.7Cl0.3 4.422 5.282 4.411 1.659					-11.022		
CdCl ₂ .H ₂ O -9.187 -11.144 -13.839 -19.69 CdCl ₂ .2.5H ₂ O -8.968 -10.925 -13.620 -19.47 CdOHCI -6.296 -6.437 -7.206 -10.44 MELANOTHALLITE -17.576 -18.734 -22.297 -29.63 ATACAMITE -5.664 -2.532 -3.883 -10.70 Fe(OH) _{2.7} Cl _{0.3} 4.422 5.282 4.411 1.659					-20.838		
CdCl ₂ .2.5H ₂ O -8.968 -10.925 -13.620 -19.47 CdOHCI -6.296 -6.437 -7.206 -10.44 MELANOTHALLITE -17.576 -18.734 -22.297 -29.63 ATACAMITE -5.664 -2.532 -3.883 -10.70 Fe(OH) _{2.7} Cl _{0.3} 4.422 5.282 4.411 1.659		-10.221	-12.178	-14.873	-20.727		
CdCl ₂ .2.5H ₂ O -8.968 -10.925 -13.620 -19.47 CdOHCI -6.296 -6.437 -7.206 -10.44 MELANOTHALLITE -17.576 -18.734 -22.297 -29.63 ATACAMITE -5.664 -2.532 -3.883 -10.70 Fe(OH) _{2.7} Cl _{0.3} 4.422 5.282 4.411 1.659	CdCl ₂ .H ₂ O	-9.187	-11.144	-13.839	-19.693		
CdOHCI -6.296 -6.437 -7.206 -10.44 MELANOTHALLITE -17.576 -18.734 -22.297 -29.63 ATACAMITE -5.664 -2.532 -3.883 -10.70 Fe(OH) _{2.7} Cl _{0.3} 4.422 5.282 4.411 1.659					-19.474		
MELANOTHALLITE -17.576 -18.734 -22.297 -29.63 ATACAMITE -5.664 -2.532 -3.883 -10.70 Fe(OH) _{2.7} Cl _{0.3} 4.422 5.282 4.411 1.659							
ATACAMITE -5.664 -2.532 -3.883 -10.70 Fe(OH) _{2.7} Cl _{0.3} 4.422 5.282 4.411 1.659							
Fe(OH) _{2.7} Cl _{0.3} 4.422 5.282 4.411 1.659							
· / · · · ·							
CrCl ₃ -42.196 -45.523 -51.697 -61.98					1.659		
	CrCl ₃	-42.196	-45.523	-51.697	-61.982		
HALITE -5.518 -5.494 -5.586 -10.18	HALITE	-5.518	-5.494	-5.586	-10.183		
SMITHSONITE -5.226 -2.709 -1.180 -2.323	SMITHSONITE	-5.226	-2.709	-1.180	-2.323		
ZnCO ₃ .H ₂ O -4.967 -2.450 -0.921 -2.063	'nCO _{3.} H ₂ O	-4.967	-2.450	-0.921	-2.063		
					-2.075		
					-4.566		
					-5.178		

ed using MINTEQA2: Dewey-sand.						
	Saturation Index					
Solid/Mineral	DS-1	DS-2	DS-3	DS-4		
AZURITE	pH 6.17	pH 8.00 -4.193	pH 9.94 -3.331	pH 12.43		
ARTINITE	-11.616 -12.570	-4.193 -5.401	-2.663	-9.644 -5.020		
HYDROMAGNESITE	-31.128	-13.205	-6.360	-12.253		
MAGNESITE	-4.848	-1.263	0.106	-1.073		
NESQUEHONITE	-7.639	-4.055	-2.686	-3.864		
ARAGONITE	-3.317	0.313	3.174	1.836		
CALCITE	-3.179	0.452	3.313	1.975		
DOLOMITE (ordered)	-6.871	0.344	4.574	2.057		
DOLOMITE (disordered) HUNTITE	-7.421	-0.206	4.024 2.744	1.507		
STRONTIANITE	-18.608 -4.503	-4.224 -0.890	2.432	-2.131 2.185		
WITHERITE	-7.622	-3.965	-0.094	-0.282		
THERMONATRITE	-13.874	-10.191	-6.526	-10.488		
AIOHSO ₄	-0.709	-4.932	-9.315	-16.612		
$AI_4(OH)_{10}SO_4$	5.339	-0.774	-6.750	-20.786		
Zn ₂ (OH ₎₂ SO ₄	-9.257	-7.817	-8.610	-15.946		
Zn ₄ (OH) ₆ SO ₄	-17.316	-10.842	-8.577	-18.198		
Zn ₃ O(SO ₄) ₂	-28.848	-28.483	-31.600	-45.129		
ZINCOSITE ZnSO ₄ .H ₂ O	-12.107 -7.540	-13.184 -8.616	-15.507 -10.939	-21.700 -17.132		
BIANCHITE	-6.416	-7.492	-9.815	-17.132		
GOSLARITE	-6.170	-7.246	-9.569	-15.761		
Cd ₃ (OH) ₄ SO ₄	-21.071	-19.637	-20.022	-26.938		
$Cd_3OH_2(SO_4)_2$	-19.819	-21.978	-26.215	-38.182		
Cd ₄ (OH) ₆ SO ₄	-21.549	-18.438	-17.668	-25.206		
CdSO ₄	-9.064	-10.981	-13.677	-19.350		
CdSO ₄ .H ₂ O	-7.510	-9.428	-12.124	-17.796		
CdSO ₄ .2.67H ₂ O ANTLERITE	-7.364 -8.614	-9.282 -4.785	-11.978 -7.775	-17.650 -19.138		
BROCHANTITE	-10.124	-3.821	-6.523	-19.990		
LANGITE	-12.391	-6.088	-8.790	-22.257		
CuOCuSO ₄	-15.053	-13.698	-16.975	-26.234		
CuSO ₄	-12.614	-13.733	-17.297	-24.452		
CHALCANTHITE	-7.037	-8.156	-11.720	-18.874		
Fe ₂ (SO ₄) ₃	-32.423	-40.393	-52.536	-71.622		
H-JAROSITE	-5.642	-8.613	-17.198	-33.201		
Na-JAROSITE EPSOMITE	-2.336 -3.136	-3.466 -3.145	-10.218 -5.628	-28.202 -11.855		
ANHYDRITE	-0.245	-0.207	-1.198	-7.587		
GYPSUM	0.004	0.041	-0.949	-7.337		
CELESTITE	-0.104	-0.084	-0.614	-5.912		
BARITE	0.836	0.900	0.919	-4.318		
MIRABILITE	-5.079	-4.990	-5.176	-14.187		
THENARDITE	-6.510	-6.420	-6.607	-15.620		
CuSeO ₃ .2H ₂ O	-8.389	-8.310	-11.433	-19.669		
Fe ₂ (SeO ₃) ₃ .2H ₂ O Fe ₂ (OH) ₄ SeO ₃	-10.139 -6.717	-14.514 -6.302	-25.333 -10.300	-47.663 -20.367		
MgSeO ₃ .6H ₂ O	-6.520	-5.330	-7.372	-14.681		
CaSeO ₃ .2H ₂ O	-5.622	-4.386	-4.936	-12.405		
SrSeO ₃	-7.227	-6.008	-6.097	-12.476		
BaSeO ₃	-9.176	-7.914	-7.453	-13.772		
Na ₂ SeO ₃ .5H ₂ O	-14.693	-13.405	-13.150	-23.243		
Zn ₃ (PO ₄) ₂ .4H ₂ O	-7.501	-6.168	-10.733	-23.158		
Cu (PO ₄) ₂	-13.493	-14.683	-20.369	-31.233		
Cu ₃ (PO ₄) ₂ Cu ₃ (PO ₄) ₂ .3H ₂ O	-10.558 -12.290	-9.354 -11.085	-17.644 -19.376	-32.955 -34.686		
STRENGITE	-0.873	-2.577	-7.447	-13.913		
Mg ₃ (PO ₄) ₂	-10.883	-6.347	-11.393	-23.927		
MgHPO ₄ .3H ₂ O	-3.578	-3.102	-6.310	-11.987		
HYDROXYLAPATITE	1.030	9.856	10.434	-9.754		
CaHPO ₄ .2H ₂ O	-2.103	-1.582	-3.297	-9.133		
CaHPO ₄	-1.822	-1.301	-3.016	-8.853		
Ca ₃ (PO ₄) ₂ (beta)	-3.280	1.394	0.825	-12.187		
Ca ₄ H(PO ₄) ₃ .3H ₂ O	-6.219 -3.922	-1.023 -3.417	-3.307 -4.672	-22.156 -9.418		
SrHPO ₄ BaHPO ₄	-3.922 -5.861	-3.417 -5.313	-4.672 -6.018	-9.418 -10.704		
AIAsO ₄ .2H ₂ O	-10.759	-10.380	-14.110	-10.704		
Zn ₃ (AsO ₄) ₂ .2.5H ₂ O	-27.624	-18.057	-19.866	-32.377		
Cu ₃ (AsO ₄) ₂ .2H ₂ O	-24.563	-15.124	-20.659	-36.055		
FeAsO ₄ .2H ₂ O	-13.200	-10.786	-14.278	-20.787		
Ca ₃ (AsO ₄) ₂ .4H ₂ O	-25.556	-12.648	-10.461	-23.558		
Ba ₃ (AsO ₄) ₂	-7.961	5.027	10.244	0.598		

Table H-7. Saturation indices for all minerals calculated using MINTEQA2: Presque Isle.

Table II I. Catal	Saturation Index					
Solid/Mineral	P-1	P-2	P-3	P-4		
30IIU/WIIIIerai	pH 5.87		pH 9.82	pH 11.68		
O-N-A-O 75110	•	pH 7.90	•	•		
CaNaAsO _{4.} 7.5H ₂ O	-12.836	-6.916	-7.636	-12.534		
Ca ₅ (AsO ₄) ₃ OH	-29.16	-9.254	-10.912	-22.283		
Ca ₄ (OH) ₂ (AsO ₄) ₂ :4H ₂ O	-30.962	-15.025	-14.219	-22.102		
Mg ₃ (AsO4) ₂	-20.754	-8.961	-14.326	-27.716		
FeAsO ₄	-10.682	-8.967	-14.799	-19.439		
Cd ₃ (AsO ₄) ₂	-22.677	-13.661	-19.757	-27.207		
Cu ₃ (AsO ₄) ₂	-19.416	-9.703	-20.111	-25.974		
Al ₂ (SeO ₃) ₃	-7.527	-17.096	-26.314	-41.017		
CaSeO ₃	-2.633	-1.354	-1.632	-5.670		
CaSeO ₃ :H ₂ O	-3.443	-2.164	-2.442	-6.481		
CdSeO ₃	-6.747	-6.443	-8.065	-12.147		
CuSeO₃	-6.860	-6.323	-9.384	-12.936		
Fe ₂ (SeO ₃) ₃	-11.499	-16.170	-26.607	-40.682		
Fe ₂ (SeO ₃) _{3.} 6H ₂ O	-39.180	-43.851	-54.288	-68.362		
MgSeO ₃	-3.320	-2.089	-3.469	-9.530		
Na ₂ SeO ₃	-10.548	-9.367	-9.026	-15.540		
ZnSeO ₃	-4.243	-3.574	-5.539	-9.765		
•		-6.134		-12.325		
ZnSeO ₃ .H ₂ O	-6.803		-8.099			
SeO ₂	-11.599	-14.319	-17.464	-21.047		
AI(OH) ₃ (am)	-0.986	-1.692	-1.583	-3.560		
BOEHMITE	1.236	0.530	0.639	-1.338		
DIASPORE	2.941	2.235	2.344	0.367		
GIBBSITE	1.523	0.817	0.926	-1.051		
Zn(OH) ₂ (am)	-7.102	-3.714	-2.534	-3.177		
Zn(OH) ₂ (dill)	-6.828	-3.440	-2.260	-2.903		
Zn(OH) ₂ (beta)	-6.382	-2.994	-1.814	-2.457		
Zn(OH) ₂ (gamma)	-6.362	-2.974	-1.794	-2.437		
Zn(OH) ₂ (epsilon)	-6.162	-2.774	-1.594	-2.237		
ZnO (active)	-5.817	-2.429	-1.248	-1.891		
ZINCITE	-5.962	-2.574	-1.394	-2.037		
Cd(OH) ₂ (am)	-9.443	-6.419	-4.896	-5.395		
Cd(OH) ₂	-9.357	-6.333	-4.810	-5.309		
· /-						
MONTEPONITE	-10.816	-7.792	-6.270	-6.768		
Cu(OH) ₂	-4.080	-0.823	-0.739	-0.708		
TENORITE	-3.050	0.207	0.292	0.322		
FERRIHYDRITE	0.081	1.825	1.324	-0.339		
GOETHITE	2.782	4.525	4.024	2.362		
Cr(OH) ₃ (am)	-1.812	0.912	1.901	0.159		
Cr(OH) ₃	-3.897	-1.174	-0.185	-1.926		
BRUCITE	-7.849	-3.899	-2.134	-4.612		
PERICLASE	-12.589	-8.639	-6.873	-9.352		
Mg(OH) ₂ (active)	-9.799	-5.849	-4.084	-6.562		
LIME	-23.107	-19.109	-16.242	-16.698		
PORTLANDITE	-13.212	-9.214	-6.347	-6.802		
Ba(OH) ₂ .8H ₂ O	-18.819	-14.963	-10.676	-10.630		
As ₂ O ₅	-34.135	-34.192	-44.854	-50.808		
Al ₂ O ₃	-0.025	-1.436	-1.218	-5.173		
HEMATITE	7.963	11.450	10.449	7.123		
MAGHEMITE	0.159	3.646	2.645	-0.681		
LEPIDOCROCITE	1.902	3.645	3.144	1.482		
Cr ₂ O ₃	-2.765	2.682	4.660	1.176		
SPINEL	-8.225	-5.686	-3.703	-10.136		
MAGNESIOFERRITE	-1.319	6.118	6.882	1.077		
NATRON	-14.522	-10.622	-7.135	-10.065		
CUPRIC FERRITE	5.152	11.895	10.978	7.683		
MgCr ₂ O ₄	-12.329	-2.931	0.812	-5.150		
ZnCl2	-19.333	-20.165	-23.022	-28.234		
Zn ₂ (OH) ₃ Cl	-13.275	-8.609	-8.267	-11.837		
Zn ₅ (OH) ₈ Cl ₂	-29.297	-16.576	-14.711	-22.495		
CdCl ₂	-12.708	-13.905	-16.419	-21.487		
CdCl ₂ .H ₂ O	-11.674	-12.871	-15.385	-20.453		
CdCl ₂ .2.5H ₂ O	-11.455	-12.651	-15.166	-20.233		
CdOHCI	-8.077	-7.163	-7.660	-10.443		
MELANOTHALLITE	-19.317	-20.281	-24.234	-28.772		
ATACAMITE	-7.030	-2.627	-4.476	-6.699		
Fe(OH) _{2.7} Cl _{0.3}	3.664	4.775	3.668	1.320		
CrCl ₃	-44.158	-47.765	-52.831	-61.426		
HALITE	-7.521	-7.682	-7.957	-11.707		
SMITHSONITE	-6.275	-2.887	-1.707	-2.350		
ZnCO _{3.} H ₂ O	-6.016	-2.628	-1.447	-2.090		
OTAVITE	-5.360	-2.336	-0.814	-1.312		
CuCO ₃	-5.553	-2.296	-2.212	-2.181		
- u		-0.639	-0.470	-0.409		
MALACHITE	-7.153					

Saturation Index						
Solid/Mineral	P-1	P-2	P-3	D-4		
	pH 5.87	pH 7.90	pH 9.82	pH 11.68		
AZURITE	-12.606	-2.836	-2.582	-2.490		
ARTINITE	-13.258	-5.358	-1.827	-6.784		
HYDROMAGNESITE	-32.848	-13.099	-4.271	-16.664		
MAGNESITE NESQUEHONITE	-5.192 -7.983	-1.242 -4.033	0.523 -2.267	-1.955 -4.746		
ARAGONITE	-3.719	0.279	3.146	2.690		
CALCITE	-3.580	0.418	3.285	2.829		
DOLOMITE (ordered)	-7.617	0.331	4.964	2.029		
DOLOMITE (disordered)	-8.167	-0.219	4.414	1.479		
HUNTITE	-20.043	-4.196	3.968	-3.923		
STRONTIANITE	-4.655	-0.717	2.429	2.275		
WITHERITE	-7.500	-3.644	0.642	0.688		
THERMONATRITE AIOHSO₄	-16.468 -1.462	-12.568 -6.236	-9.081 -9.846	-12.013 -15.511		
Al ₄ (OH) ₁₀ SO ₄	2.049	-4.842	-8.125	-19.722		
Zn ₂ (OH ₎₂ SO ₄	-11.262	-8.554	-9.912	-14.887		
Zn ₄ (OH) ₆ SO ₄	-21.419	-11.935	-10.932	-17.192		
$Zn_3O(SO_4)_2$	-31.810	-29.781	-33.678	-42.984		
ZINCOSITE	-13.064	-13.744	-16.282	-20.613		
ZnSO ₄ .H ₂ O	-8.496	-9.176	-11.714	-16.046		
BIANCHITE	-7.370	-8.050	-10.588	-14.919		
GOSLARITE Cd ₃ (OH) ₄ SO ₄	-7.124 -24.204	-7.804	-10.342	-14.673		
Cd ₃ (OH) ₄ SO ₄ Cd ₃ OH ₂ (SO ₄) ₂	-24.204	-19.200 -21.923	-18.352 -24.794	-23.536 -33.667		
Cd ₄ (OH) ₆ SO ₄	-25.756	-17.728	-15.358	-21.041		
CdSO ₄	-10.046	-11.090	-13.287	-17.474		
CdSO ₄ .H ₂ O	-8.492	-9.536	-11.733	-15.920		
CdSO ₄ .2.67H ₂ O	-8.346	-9.390	-11.586	-15.773		
ANTLERITE	-9.511	-3.809	-7.274	-10.871		
BROCHANTITE	-11.351	-2.392	-5.772	-9.339		
LANGITE CuOCuSO ₄	-13.618 -15.620	-4.659 -13.175	-8.039 -16.725	-11.605 -20.352		
CuSO ₄	-13.820	-13.175	-17.296	-20.352		
CHALCANTHITE	-7.273	-8.084	-11.718	-15.375		
Fe ₂ (SO ₄) ₃	-33.238	-41.955	-54.113	-68.503		
H-JAROSITE	-7.095	-10.000	-18.940	-31.304		
Na-JAROSITE	-5.086	-6.041	-13.238	-27.068		
EPSOMITE	-3.386	-3.504	-5.456	-11.623		
ANHYDRITE	-0.554	-0.623	-1.475	-5.619		
GYPSUM CELESTITE	-0.304 -0.163	-0.374 -0.293	-1.225 -0.867	-5.369 -4.709		
BARITE	1.052	0.839	1.407	-2.236		
MIRABILITE	-7.577	-7.745	-7.977	-14.596		
THENARDITE	-9.011	-9.179	-9.411	-16.031		
CuSeO ₃ .2H ₂ O	-7.392	-6.855	-9.915	-13.468		
Fe ₂ (SeO ₃) ₃ .2H ₂ O	-7.253	-11.924	-22.361	-36.436		
Fe ₂ (OH) ₄ SeO ₃	-6.484	-5.716	-9.863	-16.771		
MgSeO ₃ .6H ₂ O	-5.536	-4.306	-5.685	-11.746		
CaSeO ₃ .2H ₂ O SrSeO ₃	-4.697 -6.052	-3.418 -4.834	-3.696 -4.833	-7.734 -8.570		
BaSeO ₃	-7.727	-6.591	-5.449	-8.987		
Na ₂ SeO ₃ .5H ₂ O	-15.959	-14.778	-14.437	-20.951		
Zn ₃ (PO ₄) ₂ .4H ₂ O	-7.693	-5.410	-12.071	-20.444		
Cd ₃ (PO ₄) ₂	-13.765	-12.574	-18.210	-26.150		
Cu ₃ (PO ₄) ₂	-8.594	-6.705	-16.655	-23.007		
Cu ₃ (PO ₄) ₂ .3H ₂ O	-10.325	-8.436	-18.385	-24.737		
STRENGITE M= (DO.)	0.058	-2.138	-7.741	-12.625		
Mg ₃ (PO ₄) ₂ MgHPO ₄ .3H ₂ O	-8.962 -2.444	-4.993 -2.435	-9.900 -5.771	-23.779 -11.471		
HYDROXYLAPATITE	3.452	11.622	10.653	-1.290		
CaHPO ₄ .2H ₂ O	-1.027	-0.969	-3.204	-6.881		
CaHPO ₄	-0.747	-0.689	-2.923	-6.601		
Ca ₃ (PO ₄) ₂ (beta)	-1.531	2.583	0.981	-6.829		
$Ca_4H(PO_4)_3.3H_2O$	-3.393	0.778	-3.058	-14.545		
SrHPO ₄	-2.596	-2.599	-4.555	-7.930		
BaHPO ₄	-4.261	-4.346	-5.161	-8.337		
AIAsO ₄ .2H ₂ O	-8.701 24.065	-9.435	-14.657	-19.611		
Zn ₃ (AsO ₄) ₂ .2.5H ₂ O Cu ₃ (AsO ₄) ₂ .2H ₂ O	-24.965 -19.747	-14.857 -10.033	-21.978 -20.442	-29.861 -26.304		
FeAsO ₄ ,2H ₂ O	-19.747	-9.127	-14.959	-19.599		
Ca ₃ (AsO ₄) ₂ .4H ₂ O	-20.954	-9.015	-11.076	-18.397		
Ba ₃ (AsO ₄) ₂	-1.787	9.723	11.921	6.103		
				_		

Table H-8. Saturation indices for all minerals calculated using MINTEQA2:Presque Isle-Lawson.

		Saturation I		
Solid/Mineral	PL-1	PL-2	PL-3	PL-4
	pH 6.70	pH 8.02	pH 8.92	pH 10.98
CaNaAsO _{4.} 7.5H ₂ O	-12.794	-8.866	-8.017	-10.540
Ca ₅ (AsO ₄) ₃ OH	-27.014	-14.054	-11.485	-18.943
Ca ₄ (OH) ₂ (AsO ₄) ₂ :4H ₂ O	-28.537	-18.554	-16.035	-20.607
Mg ₃ (AsO4) ₂	-18.830	-10.812	-10.234	-14.129
FeAsO ₄	-11.056	-8.786	-8.499	-12.552
$Cd_3(AsO_4)_2$	-23.631	-18.864	-17.310	-23.796
$Cu_3(AsO_4)_2$	-18.545	-13.366	-14.005	-17.314
$Al_2(SeO_3)_3$	-11.012	-18.531	-22.174	-35.628
CaSeO ₃	-2.732	-2.453	-2.490	-5.744
CaSeO ₃ :H ₂ O	-3.542	-3.263	-3.300	-6.554
CdSeO ₃	-7.476	-8.264	-8.220	-11.914
CuSeO ₃	-6.981	-7.631	-8.318	-10.953
Fe ₂ (SeO ₃) ₃	-13.479	-16.071	-16.917	-29.621
Fe ₂ (SeO ₃) _{3.} 6H ₂ O	-41.160	-43.752	-44.597	-57.301
MgSeO ₃	-3.089	-2.794	-3.074	-5.905
Na ₂ SeO ₃	-11.499	-11.334	-10.982	-14.119
ZnSeO ₃	-3.396	-3.561	-3.735	
				-6.934
ZnSeO ₃ .H ₂ O	-5.956	-6.121	-6.295	-9.494
SeO ₂	-13.190	-14.923	-16.170	-20.024
Al(OH) ₃ (am)	-0.343	-1.503	-1.454	-2.400
BOEHMITE	1.879	0.719	0.768	-0.178
DIASPORE	3.584	2.424	2.473	1.527
GIBBSITE	2.166	1.006	1.055	0.109
Zn(OH) ₂ (am)	-4.665	-3.096	-2.024	-1.369
Zn(OH) ₂	-4.391	-2.822	-1.750	-1.095
Zn(OH) ₂ (beta)	-3.945	-2.376	-1.304	-0.649
Zn(OH) ₂ (gamma)	-3.925	-2.356	-1.284	-0.629
Zn(OH) ₂ (epsilon)	-3.725	-2.156	-1.084	-0.429
ZnO (active)	-3.380	-1.811	-0.738	-0.084
ZINCITE	-3.525	-1.956	-0.736	-0.004
Cd(OH) ₂ (am)	-8.581	-7.636	-6.344	-6.185
Cd(OH) ₂	-8.495	-7.550	-6.258	-6.099
MONTEPONITE	-9.955	-9.009	-7.718	-7.558
Cu(OH) ₂	-2.610	-1.527	-0.967	0.252
TENORITE	-1.580	-0.497	0.063	1.282
FERRIHYDRITE	1.477	2.781	4.229	3.658
GOETHITE	4.177	5.481	6.929	6.358
Cr(OH) ₃ (am)	-0.418	0.710	1.439	0.699
Cr(OH) ₃	-2.503	-1.375	-0.646	-1.387
BRUCITE	-6.028	-3.999	-3.033	-2.010
PERICLASE	-10.768	-8.739	-7.773	-6.750
Mg(OH) ₂ (active)	-7.978	-5.949	-4.983	-3.960
LIME	-21.616	-19.604	-18.394	-17.794
PORTI ANDITE	-11.721	-9.708	-8.498	-7.898
Ba(OH) ₂ .8H ₂ O	-16.563	-14.649	-13.149	-11.149
As ₂ O ₅	-37.674	-35.743	-38.064	-45.028
Al ₂ O ₃	1.261	-1.058	-0.961	-2.852
HEMATITE	10.754	13.362	16.258	15.115
MAGHEMITE	2.950	5.558	8.454	7.311
LEPIDOCROCITE	3.297	4.601	6.049	5.478
Cr ₂ O ₃	0.023	2.279	3.736	2.255
SPINEL	-5.118	-5.408	-4.345	-5.213
MAGNESIOFERRITE	3.292	7.929	11.791	11.672
NATRON	-13.881	-11.982	-10.383	-9.666
CUPRIC FERRITE	9.412	13.103	16.559	16.635
MgCr ₂ O ₄	-7.720	-3.435	-1.011	-1.469
ZnCl2	-19.584	-21.395	-22.320	-26.002
Zn ₂ (OH) ₃ CI	-9.745	-8.297	-7.150	-8.010
Zn ₅ (OH) ₈ Cl ₂	-19.800	-15.335	-11.968	-13.032
CdCl ₂	-14.535	-16.970	-17.676	-21.852
CdCl ₂ .H ₂ O		-15.936		
	-13.501		-16.641	-20.818
CdCl ₂ .2.5H ₂ O	-13.281	-15.716	-16.421	-20.598
CdOHCI	-8.560	-9.304	-9.012	-11.020
MELANOTHALLITE	-20.536	-22.833	-24.270	-27.388
ATACAMITE	-5.434	-4.959	-4.836	-4.567
Fe(OH) _{2.7} Cl _{0.3}	4.657	5.453	6.602	5.380
CrCl ₃	-46.796	-50.739	-53.005	-60.251
HALITE	-8.546	-9.287	-9.486	-11.296
SMITHSONITE	-3.839	-2.270	-1.197	-0.542
ZnCO _{3.} H ₂ O	-3.579	-2.010	-0.937	-0.282
OTAVITE	-4.499	-3.553	-2.262	-2.102
-				-1.221
CuCO₃	-4.083	-3.000	-2.440	=1 //1

d using MINTEQA2:Presque Isle-Lawson.						
.	Saturation Index					
Solid/Mineral	PL-1	PL-2	PL-3	PL-4		
AZURITE	pH 6.70 -8.196	pH 8.02 -4.948	pH 8.92 -3.266	pH 10.98 0.390		
ARTINITE	-9.616	-5.558	-3.625	-1.579		
HYDROMAGNESITE	-23.744	-13.599	-8.768	-3.652		
MAGNESITE	-3.371	-1.343	-0.376	0.647		
NESQUEHONITE	-6.162	-4.133	-3.166	-2.143		
ARAGONITE	-2.228	-0.216	0.994	1.594		
CALCITE (-2.090	-0.077	1.133	1.733		
DOLOMITE (ordered) DOLOMITE (disordered)	-4.306 -4.856	-0.264 -0.814	1.912 1.362	3.535 2.985		
HUNTITE	-13.090	-4.991	-0.882	2.787		
STRONTIANITE	-3.740	-1.694	-0.508	0.526		
WITHERITE	-5.245	-3.333	-1.832	0.168		
THERMONATRITE	-15.828	-13.930	-12.331	-11.614		
AIOHSO ₄	-3.602	-6.914	-8.586	-13.662		
Al ₄ (OH) ₁₀ SO ₄	1.838	-4.953	-6.478	-14.392		
Zn ₂ (OH) ₂ SO ₄	-9.171	-8.186	-7.761	-10.583		
$Zn_4(OH)_6SO_4$ $Zn_3O(SO_4)_2$	-14.454 -30.065	-10.331 -29.664	-7.760 -29.885	-9.273 -36.184		
ZINCOSITE	-13.410	-13.994	-14.641	-18.117		
ZnSO ₄ .H ₂ O	-8.842	-9.426	-10.073	-13.550		
BIANCHITE	-7.716	-8.299	-8.946	-12.423		
GOSLARITE	-7.470	-8.053	-8.700	-12.176		
Cd ₃ (OH) ₄ SO ₄	-24.403	-23.718	-21.564	-25.216		
Cd ₃ OH ₂ (SO ₄) ₂	-25.841	-27.310	-26.876	-34.659		
Cd ₄ (OH) ₆ SO ₄	-25.094	-23.464	-20.018	-23.511		
CdSO ₄ CdSO ₄ .H ₂ O	-11.968 -10.414	-13.175 -11.621	-13.603 -12.050	-17.575 -16.021		
CdSO ₄ .2.67H ₂ O	-10.267	-11.474	-11.903	-15.874		
ANTLERITE	-7.885	-6.789	-6.827	-7.302		
BROCHANTITE	-8.255	-6.076	-5.554	-4.810		
LANGITE	-10.521	-8.342	-7.820	-7.077		
CuOCuSO ₄	-15.464	-15.451	-16.050	-17.743		
CuSO ₄	-14.164	-15.234	-16.393	-19.306		
CHALCANTHITE	-8.585	-9.655 42.647	-10.814	-13.726		
Fe ₂ (SO ₄) ₃ H-JAROSITE	-38.796 -8.474	-42.647 -8.867	-44.910 -7.964	-58.446 -17.939		
Na-JAROSITE	-6.145	-5.590	-3.887	-13.504		
EPSOMITE	-4.347	-4.470	-5.224	-8.332		
ANHYDRITE	-1.846	-1.986	-2.496	-6.027		
GYPSUM	-1.596	-1.736	-2.246	-5.777		
CELESTITE	-2.031	-2.139	-2.672	-5.769		
BARITE	0.524	0.283	0.064	-2.067		
MIRABILITE	-9.720	-9.973	-10.095	-13.508		
THENARDITE CuSeO ₃ .2H ₂ O	-11.154 -7.513	-11.409 -8.163	-11.530 -8.850	-14.944 -11.485		
Fe ₂ (SeO ₃) ₃ .2H ₂ O	-9.233	-11.825	-12.670	-25.375		
Fe ₂ (OH) ₄ SeO ₃	-5.283	-4.408	-2.760	-7.756		
MgSeO ₃ .6H ₂ O	-5.305	-5.009	-5.290	-8.121		
CaSeO ₃ .2H ₂ O	-4.796	-4.517	-4.554	-7.808		
SrSeO ₃	-6.727	-6.416	-6.476	-9.296		
BaSeO ₃	-7.063	-6.884	-6.630	-8.484		
Na ₂ SeO ₃ .5H ₂ O	-16.909	-16.744	-16.392	-19.529		
Zn ₃ (PO ₄) ₂ .4H ₂ O Cd ₃ (PO ₄) ₂	-3.432 -14.232	-2.904 -15.574	-2.783 -14.797	-8.604 -22.103		
Cu ₃ (PO ₄) ₂	-7.236	-8.166	-9.582	-13.711		
Cu ₃ (PO ₄) ₂ .3H ₂ O	-8.966	-9.896	-11.312	-15.441		
STRENGITE	-0.071	-0.857	-0.958	-5.421		
$Mg_3(PO_4)_2$	-6.550	-4.643	-4.841	-9.556		
MgHPO ₄ .3H ₂ O	-2.149	-2.209	-2.791	-5.660		
HYDROXYLAPATITE	6.330	10.126	11.529	2.853		
CaHPO ₄ .2H ₂ O	-1.062	-1.138	-1.477	-4.769		
CaHPO ₄ Ca ₃ (PO ₄) ₂ (beta)	-0.781 -0.110	-0.858 1.750	-1.197 2.282	-4.489 -3.702		
Ca ₃ (PO ₄₎₂ (beta) Ca ₄ H(PO ₄) ₃ .3H ₂ O	-2.006	-0.223	-0.030	-9.306		
SrHPO ₄	-3.207	-3.251	-3.613	-6.471		
BaHPO ₄	-3.532	-3.709	-3.757	-5.649		
AIAsO ₄ .2H ₂ O	-9.827	-10.021	-11.133	-15.561		
Zn ₃ (AsO ₄) ₂ .2.5H ₂ O	-21.192	-14.554	-13.656	-18.657		
Cu ₃ (AsO ₄) ₂ .2H ₂ O	-18.875	-13.696	-14.335	-17.644		
FeAsO ₄ .2H ₂ O	-11.216	-8.947	-8.659	-12.712		
Ca ₃ (AsO ₄) ₂ .4H ₂ O	-20.019	-12.050	-10.741	-15.905		
Ba ₃ (AsO ₄) ₂	1.439	9.108	11.288	10.324		

Table H-9. Saturation indices for all minerals calculated using MINTEQA2: Presque Isle-Kamm.

Table 11-9. Salui		Saturation		alo odiod
Solid/Mineral	PK-1	PK-2	PK-3	PK-4
Conaminoral	pH 6.72	pH 7.90	pH 9.34	pH 11.72
CaNaAsO _{4.} 7.5H ₂ O	-13.978	-9.562	-8.079	-13.601
Ca ₅ (AsO ₄) ₃ OH	-30.716	-16.467	-12.095	-26.755
Ca ₄ (OH) ₂ (AsO ₄) ₂ :4H ₂ O	-31.088	-20.418	-16.154	-25.965
Mg ₃ (AsO4) ₂				
U-1 /-	-21.167	-12.687	-12.653	-26.317
FeAsO ₄	-12.293	-8.677	-10.267	-18.051
Cd ₃ (AsO ₄) ₂	-30.820	-19.850	-18.772	-28.260
Cu ₃ (AsO ₄) ₂	-21.250	-16.606	-19.942	-30.064
$Al_2(SeO_3)_3$	-11.304	-17.373	-26.787	-42.069
CaSeO ₃	-3.026	-2.678	-3.096	-7.471
CaSeO ₃ :H ₂ O	-3.836	-3.488	-3.906	-8.281
CdSeO ₃	-9.358	-8.325	-9.129	-13.416
CuSeO ₃	-7.368	-8.443	-10.719	-15.217
Fe ₂ (SeO ₃) ₃	-14.409	-15.048	-21.719	-40.659
Fe ₂ (SeO ₃) ₃ .6H ₂ O	-42.090	-42.728	-49.399	-68.339
MgSeO ₃	-3.353	-3.151	-4.303	-9.981
Na ₂ SeO ₃	-11.736	-11.470	-11.163	-16.828
ZnSeO ₃	-4.414	-3.546	-4.795	-9.846
ZnSeO ₃ .H ₂ O	-6.974	-6.106	-7.355	-12.406
SeO ₂	-13.359	-14.767	-17.207	-21.525
Al(OH) ₃ (am)	-0.236	-1.159	-2.205	-3.369
BOEHMITE	1.986	1.063	0.017	-1.147
DIASPORE	3.691	2.768	1.722	0.558
GIBBSITE	2.273	1.350	0.304	-0.860
Zn(OH) ₂ (am)	-5.514	-3.238	-2.047	-2.780
, ,- , ,				
Zn(OH) ₂	-5.240	-2.964	-1.773	-2.506
Zn(OH) ₂ (beta)	-4.794	-2.518	-1.327	-2.060
Zn(OH) ₂ (gamma)	-4.774	-2.498	-1.307	-2.040
Zn(OH) ₂ (epsilon)	-4.574	-2.298	-1.107	-1.840
ZnO (active)	-4.229	-1.952	-0.761	-1.494
ZINCITE	-4.374	-2.098	-0.907	-1.640
Cd(OH) ₂ (am)	-10.294	-7.853	-6.217	-6.185
Cd(OH) ₂	-10.208	-7.767	-6.131	-6.099
MONTEPONITE	-11.667	-9.226	-7.590	-7.558
Cu(OH) ₂		-2.495	-2.331	-2.510
	-2.828			
TENORITE	-1.798	-1.465	-1.301	-1.480
FERRIHYDRITE	1.265	3.058	3.383	0.391
GOETHITE	3.965	5.758	6.083	3.091
Cr(OH) ₃ (am)	-1.056	0.911	1.197	-0.754
Cr(OH) ₃	-3.142	-1.175	-0.888	-2.840
BRUCITE	-6.123	-4.513	-3.225	-4.585
PERICLASE	-10.863	-9.253	-7.965	-9.325
Mg(OH) ₂ (active)	-8.073	-6.463	-5.175	-6.535
LIME	-21.741	-19.986	-17.962	-18.019
PORTI ANDITE			-8.067	
	-11.846	-10.091		-8.124
Ba(OH) ₂ .8H ₂ O	-16.594	-14.953	-12.753	-12.041
As ₂ O ₅	-39.725	-36.078	-39.908	-49.491
Al ₂ O ₃	1.476	-0.370	-2.462	-4.790
HEMATITE	10.331	13.916	14.566	8.581
MAGHEMITE	2.527	6.112	6.762	0.777
LEPIDOCROCITE	3.085	4.878	5.203	2.211
Cr ₂ O ₃	-1.254	2.680	3.252	-0.651
SPINEL	-4.998	-5.234	-6.038	-9.726
MAGNESIOFERRITE	2.774	7.970	9.908	2.563
NATRON	-13.949	-12.275	-9.527	-10.874
CUPRIC FERRITE	8.771	12.688	13.503	7.339
MgCr ₂ O ₄	-9.092	-3.547	-1.687	-6.950
ZnCl2	-20.581	-21.349	-23.149	-28.646
Zn ₂ (OH) ₃ CI	-11.517	-8.486	-7.600	-11.448
Zn ₅ (OH) ₈ Cl ₂	-24.192	-15.854	-12.890	-21.319
CdCl ₂	-16.395	-17.000	-18.355	-23.087
CdCl ₂ .H ₂ O	-15.361	-15.965	-17.320	-22.053
CdCl ₂ .1. ₂ O	-15.141			
		-15.746	-17.100	-21.833
CdOHCI	-10.346	-9.428	-9.287	-11.638
MELANOTHALLITE	-20.901	-23.614	-26.441	-31.384
ATACAMITE	-5.943	-6.802	-7.968	-10.709
Fe(OH) _{2.7} Cl _{0.3}	4.423	5.759	5.635	1.928
CrCl ₃	-47.656	-50.257	-54.457	-63.555
HALITE	-8.654	-9.340	-9.461	-12.517
SMITHSONITE	-4.688	-2.411	-1.220	-1.953
ZnCO _{3.} H ₂ O	-4.428	-2.151	-0.960	-1.693
OTAVITE	-6.211	-3.770	-2.134	-2.102
CuCO ₃	-4.301	-3.969	-3.804	-3.984
MALACHITE		-3.984	-3.655	-4.014

ed using MINTEQA2: Presque Isle-Kamm.						
	Saturation Index					
Solid/Mineral	PK-1	PK-2	PK-3	PK-4		
	pH 6.72	pH 7.90	pH 9.34	pH 11.72		
AZURITE	-8.849	-7.853	-7.359	-7.898		
ARTINITE	-9.806	-6.585	-4.008	-6.729		
HYDROMAGNESITE	-24.220	-16.166	-9.726	-16.527		
MAGNESITE NESQUEHONITE	-3.467 -6.257	-1.856 -4.646	-0.568 -3.358	-1.928 -4.718		
ARAGONITE	-2.353	-0.598	1.425	1.369		
CALCITE	-2.215	-0.459	1.564	1.508		
DOLOMITE (ordered)	-4.526	-1.160	2.152	0.735		
DOLOMITE (disordered)	-5.076	-1.710	1.602	0.185		
HUNTITE	-13.501	-6.913	-1.026	-5.164		
STRONTIANITE	-3.562	-1.803	0.306	0.727		
WITHERITE	-5.277	-3.636	-1.436	-0.725		
THERMONATRITE	-15.896	-14.223	-11.475	-12.822		
AIOHSO ₄	-3.278	-6.275	-10.206	-16.067		
$AI_4(OH)_{10}SO_4$	2.484	-3.281	-10.351	-19.703		
Zn ₂ (OH ₎₂ SO ₄	-10.653	-8.173	-8.677	-14.839		
Zn ₄ (OH) ₆ SO ₄	-17.634	-10.601	-8.722	-16.350		
Zn ₃ O(SO ₄) ₂	-32.179	-29.496	-31.694	-43.286		
ZINCOSITE	-14.042	-13.839	-15.534	-20.963		
ZnSO ₄ .H ₂ O	-9.475	-9.272	-10.966	-16.395		
BIANCHITE	-8.348	-8.145	-9.839	-15.269		
GOSLARITE Cd ₃ (OH) ₄ SO ₄	-8.102	-7.899 -24.074	-9.593	-15.022		
Cd ₃ (OH) ₄ SO ₄ Cd ₃ OH ₂ (SO ₄) ₂	-29.323 -30.545	-24.074	-22.052 -28.233	-26.653 -37.531		
Cd ₄ (OH) ₆ SO ₄	-31.727	-24.037	-20.233	-24.948		
CdSO ₄	-13.464	-13.097	-14.346	-19.011		
CdSO ₄ .H ₂ O	-11.910	-11.543	-12.792	-17.457		
CdSO ₄ .2.67H ₂ O	-11.763	-11.396	-12.645	-17.310		
ANTLERITE	-8.321	-9.398	-11.790	-17.025		
BROCHANTITE	-8.908	-9.654	-11.881	-17.295		
LANGITE	-11.175	-11.920	-14.148	-19.562		
CuOCuSO ₄	-15.682	-17.092	-19.648	-24.704		
CuSO ₄	-14.165	-15.907	-18.628	-23.504		
CHALCANTHITE	-8.586	-10.327	-13.048	-17.924		
$Fe_2(SO_4)_3$	-38.570	-41.206	-49.212	-69.286		
H-JAROSITE	-8.676	-7.445	-12.241	-30.611		
Na-JAROSITE	-6.381	-4.314	-7.736	-26.780		
EPSOMITE	-4.226	-4.688	-6.286	-12.342		
ANHYDRITE	-1.754	-2.072	-2.935	-7.688		
GYPSUM	-1.505	-1.823	-2.685	-7.438		
CELESTITE	-1.637	-1.952	-2.728	-7.003		
BARITE	0.708	0.275	-0.410	-4.395		
MIRABILITE THENARDITE	-9.571 -11.006	-9.970 -11.406	-10.108 -11.544	-16.152 -17.587		
CuSeO ₃ .2H ₂ O	-7.899	-8.975	-11.251	-17.387		
Fe ₂ (SeO ₃) ₃ .2H ₂ O	-10.163	-10.802	-17.473	-36.413		
Fe ₂ (OH) ₄ SeO ₃	-5.875	-3.698	-5.488	-15.791		
MgSeO ₃ .6H ₂ O	-5.569	-5.366	-6.518	-12.197		
CaSeO ₃ .2H ₂ O	-5.090	-4.742	-5.159	-9.534		
SrSeO ₃	-6.719	-6.368	-6.699	-10.596		
BaSeO ₃	-7.264	-7.031	-7.271	-10.878		
Na ₂ SeO ₃ .5H ₂ O	-17.146	-16.880	-16.573	-22.238		
Zn ₃ (PO ₄) ₂ .4H ₂ O	-6.590	-2.816	-4.872	-17.658		
Cd ₃ (PO ₄) ₂	-19.979	-15.713	-16.434	-26.927		
Cu ₃ (PO ₄) ₂	-8.499	-10.559	-15.694	-26.821		
Cu ₃ (PO ₄) ₂ .3H ₂ O	-10.229	-12.289	-17.424	-28.551		
STRENGITE	-0.588	-0.323	-2.813	-11.099		
Mg ₃ (PO ₄) ₂	-7.447	-5.670	-7.435	-22.104		
MgHPO ₄ .3H ₂ O	-2.549	-2.466	-3.992	-10.647		
HYDROXYLAPATITE	4.789	8.984	10.657	-5.509 7.406		
CaHPO ₄ .2H ₂ O	-1.492	-1.264	-2.055	-7.406 7.406		
CaHPO ₄ Ca ₃ (PO ₄) ₂ (beta)	-1.212 -1.095	-0.984 1.116	-1.775 1.557	-7.126 -9.201		
Ca ₃ (PO ₄) ₂ (beta) Ca ₄ H(PO ₄) ₃ .3H ₂ O	-3.422	-0.983	-1.333	-9.201		
SrHPO ₄	-3.422	-3.103	-3.809	-8.681		
BaHPO ₄	-3.869	-3.756	-4.370	-8.953		
AlAsO ₄ .2H ₂ O	-10.745	-9.845	-12.806	-18.761		
Zn ₃ (AsO ₄) ₂ .2.5H ₂ O	-25.790	-15.313	-15.570	-27.352		
Cu ₃ (AsO ₄) ₂ .2H ₂ O	-21.580	-16.936	-20.272	-30.394		
FeAsO ₄ .2H ₂ O	-12.453	-8.837	-10.427	-18.211		
Ca ₃ (AsO ₄) ₂ .4H ₂ O	-22.446	-13.531	-11.291	-21.045		
Ba ₃ (AsO ₄) ₂	-0.708	7.862	10.633	3.183		

Table H-10. Saturation indices for all minerals calculated using MINTEQA2: Presque Isle-Red Wing.

		Saturatio		
Solid/Mineral	PR-1	PR-2	DR-3	DR-4
	pH 6.07	pH 8.37	pH 10.78	pH 11.85
CaNaAsO _{4.} 7.5H ₂ O	-14.163	-7.407		-13.646
Ca ₅ (AsO ₄) ₃ OH	-32.153	-9.934		-26.186
Ca ₄ (OH) ₂ (AsO ₄) ₂ :4H ₂ O	-32.555	-15.121		-25.071
Mg ₃ (AsO4) ₂	-23.528	-10.386		-28.808
FeAsO ₄	-10.067	-9.689		-19.855
Cd ₃ (AsO ₄) ₂	-26.737	-17.725		-30.452
Cu ₃ (AsO ₄) ₂	-22.030	-12.450		-30.434
Al ₂ (SeO ₃) ₃	-9.599	-22.810		-44.721
CaSeO₃	-3.205	-2.364		-7.327
CaSeO ₃ :H ₂ O	-4.015	-3.174		-8.138
CdSeO ₃	-7.941	-8.597		-14.044
CuSeO ₃	-7.572	-8.038		-15.238
Fe ₂ (SeO ₃) ₃	-9.789	-20.012		-43.960
Fe ₂ (SeO ₃) _{3.} 6H ₂ O	-37.471	-47.693		-71.640
MgSeO ₃	-4.084	-3.364		-10.709
Na ₂ SeO ₃	-11.578	-10.730		-16.895
ZnSeO ₃	-5.164	-4.924		-11.637
ZnSeO ₃ .H ₂ O	-7.725	-7.484		-14.198
SeO ₂	-12.775	-15.865		-22.154
Al(OH) ₃ (am)	-0.260	-2.230		-3.751
BOEHMITE	1.962	-0.008		-1.529
DIASPORE	3.667	1.697		0.176
GIBBSITE	2.249	0.279		-1.242
Zn(OH) ₂ (am)	-6.849	-3.518		-3.942
Zn(OH) ₂	-6.575	-3.244		-3.668
Zn(OH) ₂ (beta)	-6.129	-2.798		-3.222
Zn(OH) ₂ (gamma)	-6.109	-2.778		-3.202
Zn(OH) ₂ (epsilon)	-5.909	-2.578		-3.002
ZnO (active)	-5.563	-2.232		-2.656
ZINCITE	-5.708	-2.378		-2.802
Cd(OH) ₂ (am)	-9.461	-7.027		-6.184
Cd(OH) ₂	-9.375	-6.941		-6.098
MONTEPONITE	-10.834	-8.400		-7.558
Cu(OH) ₂	-3.616	-0.992		-1.902
TENORITE	-2.586	0.038		-0.872
FERRIHYDRITE	2.699	2.223		-0.317
GOETHITE	5.399	4.923		2.383
Cr(OH) ₃ (am)	-0.573	1.474		-0.836
Cr(OH) ₃ (am)	-2.658	-0.612		-2.921
BRUCITE	-7.439	-3.628		-4.684
PERICLASE	-12.179	-8.368		-9.424
		-5.578		
Mg(OH) ₂ (active)	-9.389 -22.504			-6.634 -17.247
LIME DORTH AND ITE		-18.573		
PORTLANDITE	-12.609	-8.678		-7.352
Ba(OH) ₂ .8H ₂ O	-17.573	-13.502		-11.352
As ₂ O ₅	-38.140	-36.431		-51.685
Al ₂ O ₃	1.429	-2.512		-5.554
HEMATITE	13.199	12.246		7.167
MAGHEMITE	5.395	4.442		-0.637
LEPIDOCROCITE	4.519	4.043		1.503
Cr ₂ O ₃	-0.287	3.806		-0.814
SPINEL	-6.361	-6.491		-10.589
MAGNESIOFERRITE	4.327	7.184		1.049
NATRON	-14.377	-10.437		-10.312
CHIDDIC ECODITE	10.851	12.521		6.532
CUPRIC FERRITE				-7.212
MgCr ₂ O ₄	-9.440	-1.537		
MgCr ₂ O ₄ ZnCl2	-19.742	-21.671		-29.247
MgCr ₂ O ₄ ZnCl2 Zn ₂ (OH) ₃ Cl	-19.742 -13.099	-21.671 -9.067		-13.492
MgCr ₂ O ₄ ZnCl2 Zn ₂ (OH) ₃ Cl Zn ₅ (OH) ₈ Cl ₂	-19.742 -13.099 -28.691	-21.671 -9.067 -17.295		-13.492 -26.569
MgCr ₂ O ₄ ZnCl2 Zn ₂ (OH) ₃ Cl Zn ₅ (OH) ₈ Cl ₂ CdCl ₂	-19.742 -13.099 -28.691 -13.390	-21.671 -9.067 -17.295 -16.215		-13.492 -26.569 -22.525
MgCr ₂ O ₄ ZnCl2 Zn ₂ (OH) ₃ Cl Zn ₅ (OH) ₈ Cl ₂ CdCl ₂ CdCl ₂ .H ₂ O	-19.742 -13.099 -28.691 -13.390 -12.356	-21.671 -9.067 -17.295 -16.215 -15.181		-13.492 -26.569 -22.525 -21.490
MgCr ₂ O ₄ ZnCl2 Zn ₂ (OH) ₃ Cl Zn ₅ (OH) ₈ Cl ₂ CdCl ₂ CdCl ₂ .H ₂ O CdCl ₂ .2.5H ₂ O	-19.742 -13.099 -28.691 -13.390 -12.356 -12.136	-21.671 -9.067 -17.295 -16.215		-13.492 -26.569 -22.525 -21.490 -21.271
MgCr ₂ O ₄ ZnCl2 Zn ₂ (OH) ₃ Cl Zn ₅ (OH) ₈ Cl ₂ CdCl ₂ CdCl ₂ .H ₂ O	-19.742 -13.099 -28.691 -13.390 -12.356	-21.671 -9.067 -17.295 -16.215 -15.181		-13.492 -26.569 -22.525 -21.490
MgCr ₂ O ₄ ZnCl2 Zn ₂ (OH) ₃ Cl Zn ₅ (OH) ₈ Cl ₂ CdCl ₂ CdCl ₂ .H ₂ O CdCl ₂ .2.5H ₂ O	-19.742 -13.099 -28.691 -13.390 -12.356 -12.136	-21.671 -9.067 -17.295 -16.215 -15.181 -14.961		-13.492 -26.569 -22.525 -21.490 -21.271
MgCr ₂ O ₄ ZnCl2 Zn ₂ (OH) ₃ Cl Zn ₅ (OH) ₈ Cl ₂ CdCl ₂ CdCl ₂ .H ₂ O CdCl ₂ .2.5H ₂ O CdOHCl	-19.742 -13.099 -28.691 -13.390 -12.356 -12.136 -8.427	-21.671 -9.067 -17.295 -16.215 -15.181 -14.961 -8.623		-13.492 -26.569 -22.525 -21.490 -21.271 -11.356
MgCr ₂ O ₄ ZnCl2 Zn ₂ (OH) ₃ Cl Zn ₅ (OH) ₈ Cl ₂ CdCl ₂ CdCl ₂ .H ₂ O CdCl ₂ .5H ₂ O CdOHCl MELANOTHALLITE	-19.742 -13.099 -28.691 -13.390 -12.356 -12.136 -8.427 -19.517	-21.671 -9.067 -17.295 -16.215 -15.181 -14.961 -8.623 -22.153		-13.492 -26.569 -22.525 -21.490 -21.271 -11.356 -30.215
MgCr ₂ O ₄ ZnCl2 Zn ₂ (OH) ₃ Cl Zn ₅ (OH) ₈ Cl ₂ CdCl ₂ CdCl ₂ CdCl ₂ .H ₂ O CdCl ₂ .2.5H ₂ O CdOHCl MELANOTHALLITE ATACAMITE	-19.742 -13.099 -28.691 -13.390 -12.356 -12.136 -8.427 -19.517 -6.434	-21.671 -9.067 -17.295 -16.215 -15.181 -14.961 -8.623 -22.153 -3.816		-13.492 -26.569 -22.525 -21.490 -21.271 -11.356 -30.215 -9.212
MgCr ₂ O ₄ ZnCl2 Zn ₂ (OH) ₃ Cl Zn ₅ (OH) ₈ Cl ₂ CdCl ₂ CdCl ₂ CdCl ₂ .4 ₂ O CdCl ₂ .2.5H ₂ O CdOHCl MELANOTHALLITE ATACAMITE Fe(OH) _{2,7} Cl _{0,3}	-19.742 -13.099 -28.691 -13.390 -12.356 -12.136 -8.427 -19.517 -6.434 6.182	-21.671 -9.067 -17.295 -16.215 -15.181 -14.961 -8.623 -22.153 -3.816 4.917		-13.492 -26.569 -22.525 -21.490 -21.271 -11.356 -30.215 -9.212 1.305
MgCr ₂ O ₄ ZnCl2 Zn ₂ (OH) ₃ Cl Zn ₅ (OH) ₈ Cl ₂ CdCl ₂ CdCl ₂ CdCl ₂ .H ₂ O CdOHCl MELANOTHALLITE ATACAMITE Fe(OH) _{2,7} Cl _{0,3} CrCl ₃	-19.742 -13.099 -28.691 -13.390 -12.356 -12.136 -8.427 -19.517 -6.434 6.182 -43.914	-21.671 -9.067 -17.295 -16.215 -15.181 -14.961 -8.623 -22.153 -3.816 4.917 -49.757		-13.492 -26.569 -22.525 -21.490 -21.271 -11.356 -30.215 -9.212 1.305 -62.794
MgCr ₂ O ₄ ZnCl2 Zn ₂ (OH) ₃ Cl Zn ₅ (OH) ₆ Cl ₂ CdCl ₂ CdCl ₂ CdCl ₂ .4 ₂ O CdCl ₂ .2.5H ₂ O CdOHCl MELANOTHALLITE ATACAMITE Fe(OH) _{2.7} Cl _{0.3} CrCl ₃ HALITE SMITHSONITE	-19.742 -13.099 -28.691 -13.390 -12.356 -12.136 -8.427 -19.517 -6.434 6.182 -43.914 -7.781	-21.671 -9.067 -17.295 -16.215 -15.181 -14.961 -8.623 -22.153 -3.816 4.917 -49.757 -8.441		-13.492 -26.569 -22.525 -21.490 -21.271 -11.356 -30.215 -9.212 1.305 -62.794 -11.955
MgCr ₂ O ₄ ZnCl2 Zn ₂ (OH) ₃ Cl Zn ₅ (OH) ₈ Cl ₂ CdCl ₂ CdCl ₂ .H ₂ O CdCl ₂ .2.5H ₂ O CdOHCl MELANOTHALLITE ATACAMITE Fe(OH) _{2.7} Cl _{0.3} CrCl ₃ HALITE	-19.742 -13.099 -28.691 -13.390 -12.356 -12.136 -8.427 -19.517 -6.434 6.182 -43.914 -7.781 -6.022	-21.671 -9.067 -17.295 -16.215 -15.181 -14.961 -8.623 -22.153 -3.816 4.917 -49.757 -8.441 -2.691		-13.492 -26.569 -22.525 -21.490 -21.271 -11.356 -30.215 -9.212 1.305 -62.794 -11.955 -3.115
MgCr ₂ O ₄ ZnCl2 Zn ₂ (OH) ₃ Cl Zn ₅ (OH) ₈ Cl ₂ CdCl ₂ CdCl ₂ CdCl ₂ .4-2O CdOHCl MELANOTHALLITE ATACAMITE Fe(OH) _{2.7} Cl _{0.3} CrCl ₃ HALITE SMITHSONITE ZnCO ₃ ,H ₂ O	-19.742 -13.099 -28.691 -13.390 -12.356 -12.136 -8.427 -19.517 -6.434 6.182 -43.914 -7.781 -6.022 -5.762	-21.671 -9.067 -17.295 -16.215 -15.181 -14.961 -8.623 -22.153 -3.816 -4.917 -49.757 -8.441 -2.691 -2.431		-13.492 -26.569 -22.525 -21.490 -21.271 -11.356 -30.215 -9.212 1.305 -62.794 -11.955 -3.115 -2.855

ted using MINTEQA2: Presque Isle-Red Wing.						
		Saturatio				
Solid/Mineral	PR-1	PR-2	PR-3	PR-4		
AZUDITE	pH 6.07 -11.214	pH 8.37	pH 10.78	pH 11.85		
AZURITE ARTINITE	-11.214	-3.344 -4.815		-6.074 -6.926		
HYDROMAGNESITE	-30.797	-11.743		-17.021		
MAGNESITE	-4.782	-0.971		-2.027		
NESQUEHONITE	-7.573	-3.761		-4.817		
ARAGONITE	-3.116	0.815		2.141		
CALCITE	-2.977	0.954		2.280		
DOLOMITE (ordered)	-6.604	1.138		1.408		
DOLOMITE (disordered) HUNTITE	-7.154	0.588 -2.847		0.858 -4.688		
STRONTIANITE	-18.209 -4.773	-0.398		1.522		
WITHERITE	-6.254	-2.184		-0.035		
THERMONATRITE	-16.323	-12.384		-12.260		
AIOHSO ₄	-2.572	-8.408		-16.801		
$AI_4(OH)_{10}SO_4$	3.118	-8.628		-21.584		
Zn ₂ (OH ₎₂ SO ₄	-12.592	-9.795		-17.516		
Zn ₄ (OH) ₆ SO ₄	-22.241	-12.782		-21.352		
Zn ₃ O(SO ₄) ₂	-34.723	-32.460		-47.477		
ZINCOSITE	-14.647	-15.181 10.614		-22.478 -17.910		
ZnSO ₄ .H ₂ O BIANCHITE	-10.080 -8.954	-10.614 -9.487		-16.783		
GOSLARITE	-8.708	-9.241		-16.537		
Cd ₃ (OH) ₄ SO ₄	-26.096	-22.658		-27.002		
Cd ₃ OH ₂ (SO ₄) ₂	-26.589	-27.016		-38.232		
Cd ₄ (OH) ₆ SO ₄	-27.667	-21.795		-25.297		
CdSO ₄	-11.902	-13.332		-19.362		
CdSO ₄ .H ₂ O	-10.348	-11.779		-17.808		
CdSO ₄ .2.67H ₂ O	-10.201	-11.632		-17.661		
ANTLERITE	-9.957	-5.951		-15.553		
BROCHANTITE	-11.333	-4.703		-15.215		
LANGITE CuOCuSO ₄	-13.600	-6.970 15.149		-17.482 -23.840		
CuSO ₄	-16.530 -14.224	-15.148 -15.466		-23.248		
CHALCANTHITE	-8.646	-9.887		-17.668		
Fe ₂ (SO ₄) ₃	-33.513	-46.062		-71.757		
H-JAROSITE	-2.916	-12.075		-33.437		
Na-JAROSITE	-0.835	-8.025		-29.325		
EPSOMITE	-4.813	-4.866		-12.793		
ANHYDRITE	-1.788	-1.722		-7.268		
GYPSUM	-1.538	-1.472		-7.018		
CELESTITE	-2.119	-1.608		-6.561		
BARITE MIRABILITE	0.461 -9.270	0.665 -9.194		-4.057 -15.942		
THENARDITE	-10.703	-10.630		-17.377		
CuSeO ₃ .2H ₂ O	-8.104	-8.570		-15.770		
Fe ₂ (SeO ₃) ₃ .2H ₂ O	-5.543	-15.766		-39.714		
Fe ₂ (OH) ₄ SeO ₃	-2.424	-6.466		-17.835		
MgSeO ₃ .6H ₂ O	-6.301	-5.579		-12.925		
CaSeO ₃ .2H ₂ O	-5.269	-4.428		-9.391		
SrSeO ₃	-7.346	-6.060		-10.430		
BaSeO ₃	-7.656	-6.677		-10.817		
Na ₂ SeO ₃ .5H ₂ O	-16.990	-16.140		-22.305		
Zn ₃ (PO ₄) ₂ .4H ₂ O Cd ₃ (PO ₄) ₂	-8.130 -15.018	-5.623 -15.202		-22.133 -27.912		
Cu ₃ (PO ₄) ₂	-8.401	-8.017		-25.985		
Cu ₃ (PO ₄) ₂ .3H ₂ O	-10.132	-9.747		-27.715		
STRENGITE	2.077	-2.142		-12.300		
$Mg_3(PO_4)_2$	-8.929	-4.983		-23.388		
MgHPO ₄ .3H ₂ O	-2.633	-2.565		-11.239		
HYDROXYLAPATITE	4.671	13.095		-3.131		
CaHPO ₄ .2H ₂ O	-1.023	-0.835		-7.128		
CaHPO ₄	-0.743	-0.555		-6.848		
Ca ₃ (PO ₄) ₂ (beta)	-0.920 -2.778	3.386		-7.873 -15.836		
Ca ₄ H(PO ₄) ₃ .3H ₂ O SrHPO ₄	-2.778 -3.313	1.716 -2.681		-15.836 -8.380		
BaHPO ₄	-3.614	-3.288		-8.757		
AlAsO ₄ .2H ₂ O	-9.977	-11.093		-20.241		
Zn ₃ (AsO ₄) ₂ .2.5H ₂ O	-28.208	-16.506		-33.033		
Cu ₃ (AsO ₄) ₂ .2H ₂ O	-22.360	-12.780		-30.764		
FeAsO ₄ .2H ₂ O	-10.227	-9.849	_	-20.015		
Ca ₃ (AsO ₄) ₂ .4H ₂ O	-23.150	-9.647		-20.923		
Ba ₃ (AsO ₄) ₂	-2.053	11.864		3.058		

Table H-11. Saturation indices for all minerals calculated using MINTEQA2: Presque Isle-MnRoad.

rabic II II. Gate		Saturatio		i alo oaic
Solid/Mineral	PM-1	PM-2	PM-3	PM-4
Jona/Willieral	pH 6.17	pH 8.34	pH 9.66	pH 11.96
CoNoAcO 75H O	-13.521	-7.755	-7.887	-13.864
CaNaAsO _{4.} 7.5H ₂ O				
Ca ₅ (AsO ₄) ₃ OH	-29.777	-10.134	-11.517	-26.496
Ca ₄ (OH) ₂ (AsO ₄) ₂ :4H ₂ O	-30.852	-15.279	-15.406	-25.597
Mg ₃ (AsO4) ₂	-21.703	-9.942	-14.266	-26.985
FeAsO ₄	-12.913	-10.894	-13.897	-18.916
$Cd_3(AsO_4)_2$	-25.567	-17.892	-20.128	-29.025
Cu ₃ (AsO ₄) ₂	-20.424	-12.631	-18.794	-28.306
Al ₂ (SeO ₃) ₃	-9.958	-23.016	-31.628	-46.446
CaSeO ₃	-3.007	-2.341	-3.325	-7.759
CaSeO ₃ :H ₂ O	-3.817	-3.151	-4.135	-8.569
CdSeO ₃	-7.861	-8.589	-9.878	-13.997
CuSeO ₃	-7.347	-8.035	-10.634	-14.957
Fe ₂ (SeO ₃) ₃	-16.412	-22.233	-29.871	-43.368
Fe ₂ (SeO ₃) _{3.} 6H ₂ O	-44.094	-49.913	-57.551	-71.048
MgSeO ₃	-3.786	-3.152	-5.137	-10.530
Na ₂ SeO ₃	-11.621	-11.283	-11.211	-17.755
ZnSeO ₃	-5.006	-6.220	-7.678	-11.870
ZnSeO ₃ .H ₂ O	-7.566	-8.780	-10.238	-14.430
SeO ₂	-12.755	-15.804	-17.980	-22.106
Al(OH) ₃ (am)	-0.469	-2.424	-3.466	-4.686
BOEHMITE	1.753	-0.202	-1.244	-2.464
DIASPORE	3.458	1.503	0.461	-0.759
GIBBSITE	2.040	0.085	-0.957	-2.177
Zn(OH) ₂ (am)	-6.710	-4.874	-4.156	-4.222
Zn(OH) ₂	-6.436	-4.600	-3.882	-3.948
Zn(OH) ₂ (beta)	-5.990	-4.154	-3.436	-3.502
Zn(OH) ₂ (gamma)	-5.970	-4.134	-3.416	-3.482
Zn(OH) ₂ (epsilon)	-5.770	-3.934	-3.216	-3.282
ZnO (active)	-5.424	-3.589	-2.871	-2.936
ZINCITE	-5.570	-3.734	-3.016	-3.082
Cd(OH) ₂ (am)	-9.401	-7.079	-6.193	-6.185
Cd(OH) ₂	-9.315	-6.993	-6.107	-6.099
MONTEPONITE	-10.775	-8.452	-7.566	-7.558
Cu(OH) ₂	-3.411	-1.049	-1.472	-1.669
TENORITE	-2.381	-0.019	-0.442	-0.639
FERRIHYDRITE	-0.643	1.022	0.467	-0.092
GOETHITE	2.058	3.722	3.167	2.608
Cr(OH) ₃ (am)	-1.855	0.873	0.716	-1.357
Cr(OH) ₃	-3.940	-1.212	-1.370	-3.443
BRUCITE	-7.161	-3.477	-3.286	-4.552
PERICLASE	-11.901	-8.217	-8.026	-9.292
Mg(OH) ₂ (active)	-9.111	-5.427	-5.236	-6.502
LIME	-22.326	-18.610	-17.418	-17.727
PORTLANDITE	-12.431	-8.715	-7.523	-7.831
Ba(OH) ₂ .8H ₂ O	-17.552	-13.831	-12.038	-11.952
As_2O_5	-37.150	-36.441	-41.336	-50.256
Al ₂ O ₃	1.010	-2.900	-4.984	-7.424
HEMATITE	6.516	9.844	8.734	7.616
MAGHEMITE	-1.288	2.040	0.930	-0.188
LEPIDOCROCITE	1.178	2.842	2.287	1.728
Cr ₂ O ₃				
- 2 - 0	-2.851	2.604	2.289	-1.857
SPINEL	-6.502	-6.728	-8.622	-12.327
MAGNESIOFERRITE	-2.078	4.934	4.014	1.629
NATRON	-14.440	-11.050	-8.802	-11.220
CUPRIC FERRITE	4.373	10.063	8.529	7.214
MgCr ₂ O ₄	-11.725	-2.587	-2.712	-8.124
ZnCl2	-20.066	-23.521	-25.755	-30.435
Zn ₂ (OH) ₃ CI	-13.053	-12.027	-12.067	-14.506
Zn ₅ (OH) ₈ Cl ₂	-28.459	-24.572	-23.934	-28.877
CdCl ₂				
	-13.793	-16.761	-18.827	-23.434
CdCl ₂ .H ₂ O	-12.759	-15.727	-17.792	-22.399
CdCl ₂ .2.5H ₂ O	-12.539	-15.507	-17.573	-22.179
CdOHCI	-8.599	-8.922	-9.512	-11.811
MELANOTHALLITE	-19.774	-22.704	-26.078	-30.890
ATACAMITE	-6.255	-4.177	-6.499	-9.200
Fe(OH) _{2,7} Cl _{0,3}	2.771	3.642	2.644	1.393
CrCl.	-45.889	-51.098	-55.683	-64.678
CrCl ₃	0.040		-9.347	-12.863
HALITE	-8.043	-8.995		
HALITE SMITHSONITE	-5.883	-4.047	-3.330	-3.395
HALITE SMITHSONITE ZnCO ₃ .H ₂ O	-5.883 -5.623	-4.047 -3.787	-3.330 -3.070	-3.135
HALITE SMITHSONITE	-5.883	-4.047	-3.330	
HALITE SMITHSONITE ZnCO ₃ .H ₂ O	-5.883 -5.623	-4.047 -3.787	-3.330 -3.070	-3.135

ted using MINTEQA2: Presque Isle-MnRoad.						
		Saturatio				
Solid/Mineral	PM-1	PM-2	PM-3	PM-4		
AZUDITE	pH 6.17	pH 8.34	pH 9.66	pH 11.96		
AZURITE ARTINITE	-10.599 -11.881	-3.515 -4.513	-4.784 -4.131	-5.374 -6.664		
HYDROMAGNESITE	-29.407	-10.986	-10.034	-16.365		
MAGNESITE	-4.504	-0.82	-0.629	-1.896		
NESQUEHONITE	-7.294	-3.61	-3.419	-4.686		
ARAGONITE	-2.938	0.778	1.969	1.661		
CALCITE	-2.799	0.917	2.108	1.8		
DOLOMITE (disameter)	-6.148	1.252	2.634	1.06		
DOLOMITE (disordered) HUNTITE	-6.698 -17.197	0.702 -2.43	2.084 -0.667	0.51 -4.773		
STRONTIANITE	-4.619	-0.583	0.979	0.973		
WITHERITE	-6.233	-2.514	-0.722	-0.636		
THERMONATRITE	-16.386	-12.998	-10.75	-13.168		
AIOHSO ₄	-2.95	-8.536	-12.171	-17.857		
$AI_4(OH)_{10}SO_4$	2.113	-9.337	-16.099	-25.444		
Zn ₂ (OH ₎₂ SO ₄	-12.482	-12.442	-13.599	-18.197		
Zn ₄ (OH) ₆ SO ₄	-21.853	-18.143	-17.864	-22.593		
Zn ₃ O(SO ₄) ₂	-34.641	-36.398	-39.43 -18.347	-48.56		
ZINCOSITE ZnSO ₄ .H ₂ O	-14.676 -10.108	-16.472 -11.904	-13.779	-22.879 -18.311		
BIANCHITE	-8.983	-10.777	-12.652	-17.184		
GOSLARITE	-8.737	-10.531	-12.406	-16.938		
Cd ₃ (OH) ₄ SO ₄	-26.084	-22.749	-22.683	-27.126		
$Cd_3OH_2(SO_4)_2$	-26.745	-27.041	-29.568	-38.478		
Cd ₄ (OH) ₆ SO ₄	-27.596	-21.938	-20.986	-25.421		
CdSO ₄	-12.01	-13.319	-15.026	-19.484		
CdSO ₄ .H ₂ O	-10.456	-11.765	-13.472	-17.93		
CdSO₄.2.67H₂O ANTLERITE	-10.309 -9.509	-11.618 -6.056	-13.325 -9.918	-17.783 -14.975		
BROCHANTITE	-10.681	-4.865	-9.15	-14.404		
LANGITE	-12.947	-7.132	-11.417	-16.671		
CuOCuSO ₄	-16.287	-15.196	-18.635	-23.495		
CuSO ₄	-14.187	-15.457	-18.473	-23.136		
CHALCANTHITE	-8.609	-9.877	-12.893	-17.557		
Fe ₂ (SO ₄) ₃	-40.7	-48.265	-57.155	-71.672		
H-JAROSITE	-13.276	-15.545	-22.396	-33.006		
Na-JAROSITE EPSOMITE	-11.226 -4.702	-11.801 -4.648	-17.529 7.051	-29.348 12.793		
ANHYDRITE	-1.778	-1.693	-7.051 -3.094	-12.783 -7.869		
GYPSUM	-1.528	-1.443	-2.844	-7.619		
CELESTITE	-2.132	-1.728	-2.758	-7.232		
BARITE	0.313	0.402	-0.399	-4.78		
MIRABILITE	-9.5	-9.742	-10.087	-16.971		
THENARDITE	-10.933	-11.177	-11.522	-18.407		
CuSeO ₃ .2H ₂ O	-7.879	-8.567	-11.165	-15.489		
Fe ₂ (SeO ₃) ₃ .2H ₂ O	-12.167 -9.087	-17.986 -8.807	-25.624 -12.094	-39.121 -17.338		
Fe ₂ (OH) ₄ SeO ₃ MgSeO ₃ .6H ₂ O	-6.003	-5.368	-7.353	-17.336		
CaSeO ₃ .2H ₂ O	-5.071	-4.405	-5.388	-9.823		
SrSeO₃	-7.172	-6.185	-6.799	-10.932		
BaSeO ₃	-7.616	-6.946	-7.33	-11.37		
Na ₂ SeO ₃ .5H ₂ O	-17.032	-16.693	-16.621	-23.165		
Zn ₃ (PO ₄) ₂ .4H ₂ O	-7.454	-9.387	-14.101	-23.726		
Cd ₃ (PO ₄) ₂	-14.58	-15.054	-19.262	-28.667		
Cu ₃ (PO ₄) ₂	-7.527	-7.882	-16.019	-26.038		
Cu ₃ (PO ₄) ₂ .3H ₂ O STRENGITE	-9.258 -1.135	-9.612 -3.19	-17.749 -7.179	-27.768 -12.452		
Mg ₃ (PO ₄) ₂	-7.836	-4.224	-10.52	-23.747		
MgHPO ₄ .3H ₂ O	-2.226	-2.261	-5.504	-11.484		
HYDROXYLAPATITE	5.948	13.369	9.026	-6.656		
CaHPO ₄ .2H ₂ O	-0.716	-0.719	-2.961	-7.983		
CaHPO ₄	-0.435	-0.439	-2.681	-7.703		
Ca ₃ (PO ₄) ₂ (beta)	-0.128	3.581	0.289	-10.064		
Ca ₄ H(PO ₄) ₃ .3H ₂ O	-1.679	2.027	-3.508	-18.882		
SrHPO ₄	-3.03	-2.714	-4.585 5.406	-9.306		
BaHPO ₄	-3.465	-3.465 11.201	-5.106	-9.734 20.461		
AlAsO ₄ .2H ₂ O Zn ₃ (AsO ₄) ₂ .2.5H ₂ O	-9.691 -26.801	-11.291 -20.585	-14.781 -23.326	-20.461 -32.444		
Cu ₃ (AsO ₄) ₂ .2H ₂ O	-20.754	-12.961	-19.124	-32.444		
FeAsO ₄ .2H ₂ O	-13.073	-11.054	-14.057	-19.076		
Ca ₃ (AsO ₄) ₂ .4H ₂ O	-21.625	-9.768	-11.087	-20.932		
Ba ₃ (AsO ₄) ₂	-1.002	10.866	11.348	2.686		

Table H-12. Saturation indices for all minerals calculated using MINTEQA2: Presque Isle-sand.

		Seturation		alo oalo
Solid/Mineral	PS-1	Saturatio PS-2	PS-3	PS-4
30IIQ/WIIIlerai	pH 6.98	pH 9.22	pH 11.03	pH 12.07
CoNoAoO 75H O	-12.844	-8.251	-11.373	-15.337
CaNaAsO _{4.} 7.5H ₂ O				
Ca ₅ (AsO ₄) ₃ OH	-26.607	-11.069	-19.963	-29.396
Ca ₄ (OH) ₂ (AsO ₄) ₂ :4H ₂ O	-28.243	-15.18	-20.891	-27.381
Mg ₃ (AsO4) ₂	-19.791	-11.295	-21.075	-31.717
FeAsO ₄	-11.319	-11.927	-17.088	-20.599
Cd ₃ (AsO ₄) ₂	-20.007	-19.598	-26.464	-31.749
Cu ₃ (AsO ₄) ₂	-21.080	-20.714	-27.853	-34.127
Al ₂ (SeO ₃) ₃	-12.244	-24.000	-37.385	-45.100
CaSeO₃	-2.933	-2.236	-5.422	-7.712
CaSeO ₃ :H ₂ O	-3.743	-3.046	-6.232	-8.522
CdSeO ₃	-6.556	-8.725	-12.186	-14.175
CuSeO ₃	-8.114	-10.297	-13.849	-16.168
Fe ₂ (SeO ₃) ₃	-14.868	-22.999	-36.841	-44.545
Fe ₂ (SeO ₃) _{3.} 6H ₂ O	-42.549	-50.679	-64.521	-72.225
MgSeO ₃	-3.697	-3.170	-7.603	-11.378
Na ₂ SeO ₃	-12.061	-11.186	-14.576	-18.607
ZnSeO ₃	-3.716	-4.487	-8.135	-10.886
ZnSeO ₃ .H ₂ O	-6.276	-7.048	-10.695	-13.446
SeO ₂	-13.424	-16.783	-20.296	-22.285
Al(OH) ₃ (am)	-0.608	-1.448	-2.871	-3.745
BOEHMITE	1.614	0.774	-0.648	-1.523
DIASPORE	3.319	2.479	1.057	0.182
GIBBSITE	1.901	1.061	-0.362	-1.236
Zn(OH) ₂ (am)	-4.751	-2.163	-2.298	-3.060
Zn(OH) ₂	-4.477	-1.889	-2.024	-2.786
Zn(OH) ₂ (beta)	-4.031	-1.443	-1.578	-2.340
Zn(OH) ₂ (gamma)	-4.011	-1.423	-1.558	-2.320
Zn(OH) ₂ (epsilon)	-3.811	-1.223	-1.358	-2.120
ZnO (active)	-3.465	-0.878	-1.012	-1.774
ZINCITE	-3.403	-1.023	-1.158	-1.920
Cd(OH) ₂ (am)	-7.427	-6.236	-6.185	-6.185
Cd(OH) ₂	-7.341	-6.150	-6.099	-6.099
MONTEPONITE	-8.800	-7.610	-7.558	-7.559
Cu(OH) ₂	-3.509	-2.332	-2.372	-2.702
TENORITE	-2.479	-1.302	-1.342	-1.672
FERRIHYDRITE	1.133	2.106	0.455	-0.414
GOETHITE	3.833	4.806	3.155	2.286
Cr(OH) ₃ (am)	-0.733	1.084	-0.256	-1.230
Cr(OH) ₃	-2.819	-1.002	-2.341	-3.315
BRUCITE	-6.402	-2.516	-3.436	-5.222
PERICLASE	-11.142	-7.256	-8.176	-9.962
Mg(OH) ₂ (active)	-8.352	-4.466	-5.386	-7.172
LIME	-21.583			
PORTI ANDITE		-17.527 -7.632	-17.200 -7.305	-17.501 -7.606
	-11.688	7.002		
Ba(OH) ₂ .8H ₂ O	-16.187	-11.859	-10.925	-10.782
As ₂ O ₅	-37.512	-40.675	-47.696	-52.980
Al ₂ O ₃	0.731	-0.948	-3.793	-5.542
HEMATITE	10.067	12.013	8.711	6.973
MAGHEMITE	2.263	4.209	0.907	-0.831
LEPIDOCROCITE	2.953	3.926	2.275	1.406
Cr ₂ O ₃	-0.608	3.025	0.347	-1.602
SPINEL	-6.023	-3.816	-7.580	-11.115
MAGNESIOFERRITE	2.231	8.063	3.841	0.317
NATRON	-14.209	-9.975	-9.851	-11.894
CUPRIC FERRITE	7.826	10.948	7.607	5.539
MgCr ₂ O ₄	-8.725	-1.205	-4.803	-8.538
ZnCl2	-21.118	-23.242	-27.120	-29.947
Zn ₂ (OH) ₃ Cl	-10.640	-7.821	-9.962 17.866	-12.518
Zn ₅ (OH) ₈ Cl ₂	-21.675	-13.450	-17.866	-23.740
CdCl ₂	-14.829	-18.350	-22.042	-24.108
CdCl ₂ .H ₂ O	-13.794	-17.316	-21.008	-23.073
CdCl ₂ .2.5H ₂ O	-13.575	-17.096	-20.788	-22.853
CdOHCI	-8.129	-9.295	-11.115	-12.148
MELANOTHALLITE	-22.883	-26.418	-30.201	-32.596
ATACAMITE	-7.956	-7.959	-9.910	-11.603
Fe(OH) _{2.7} Cl _{0.3}	4.096	4.362	2.149	0.971
CrCl ₃	-49.283	-54.535	-61.489	-65.561
HALITE	-9.434	-9.673	-11.483	-13.537
SMITHSONITE	-3.924			
		-1.337	-1.471	-2.233
ZnCO _{3.} H ₂ O	-3.664	-1.077	-1.211	-1.973
OTAVITE	-3.344	-2.154	-2.102	-2.102
CuCO ₃	-4.982	-3.806	-3.845	-4.175
MALACHITE	-6.011	-3.658	-3.737	-4.397

ed using MINTEQA2: Presque Isle-sand.					
Solid/Mineral	PS-1	Saturatio PS-2	n Index PS-3	PS-4	
Solid/Milleral	pH 6.98	pH 9.22	pH 11.03	pH 12.07	
AZURITE	-10.893	-7.364	-7.482	-8.473	
ARTINITE	-10.364	-2.591	-4.431	-8.003	
HYDROMAGNESITE	-25.615	-6.184	-10.782	-19.713	
MAGNESITE	-3.746	0.141	-0.779	-2.565	
NESQUEHONITE ARAGONITE	-6.536 -2.195	-2.649 1.861	-3.569 2.188	-5.355 1.887	
CALCITE	-2.193	2.000	2.327	2.026	
DOLOMITE (ordered)	-4.647	3.295	2.703	0.615	
DOLOMITE (disordered)	-5.197	2.745	2.153	0.065	
HUNTITE	-14.180	1.535	-0.897	-6.557	
STRONTIANITE	-3.071	1.111	1.805	1.757	
WITHERITE	-4.870	-0.542	0.391	0.535	
THERMONATRITE	-16.157	-11.922	-11.799	-13.841	
AIOHSO ₄ AI ₄ (OH) ₁₀ SO ₄	-3.996 0.648	-9.228 -7.102	-14.266 -16.407	-17.287 -22.051	
Zn ₂ (OH ₎₂ SO ₄	-9.472	-8.689	-10.407	-16.244	
Zn ₄ (OH) ₆ SO ₄	-14.926	-8.968	-13.121	-18.316	
$Zn_3O(SO_4)_2$	-30.580	-31.602	-39.236	-45.816	
ZINCOSITE	-13.625	-15.430	-19.179	-22.088	
ZnSO ₄ .H ₂ O	-9.057	-10.862	-14.611	-17.520	
BIANCHITE	-7.930	-9.735	-13.484	-16.394	
GOSLARITE	-7.684	-9.489	-13.238	-16.147	
Cd ₃ (OH) ₄ SO ₄	-21.068	-21.890	-25.350	-27.498	
Cd ₃ OH ₂ (SO ₄) ₂ Cd ₄ (OH) ₆ SO ₄	-22.636 -20.605	-27.850 -20.236	-34.925 -23.644	-39.221 -25.793	
CdSO ₄	-10.943	-14.145	-17.708	-19.856	
CdSO ₄ .H ₂ O	-9.389	-12.591	-16.154	-18.302	
CdSO ₄ .2.67H ₂ O	-9.242	-12.444	-16.007	-18.155	
ANTLERITE	-10.710	-11.574	-15.307	-18.445	
BROCHANTITE	-11.979	-11.666	-15.439	-18.907	
LANGITE	-14.245	-13.933	-17.705	-21.173	
CuOCuSO ₄	-17.391	-19.430	-23.124	-25.932	
CuSO ₄ CHALCANTHITE	-15.192 -9.613	-18.408 -12.829	-22.063 -16.483	-24.540 -18.961	
Fe ₂ (SO ₄) ₃	-39.871	-51.102	-65.248	-73.429	
H-JAROSITE	-9.763	-15.629	-27.811	-34.713	
Na-JAROSITE	-7.599	-11.348	-23.468	-31.392	
EPSOMITE	-4.850	-5.356	-9.890	-13.824	
ANHYDRITE	-1.942	-2.278	-5.566	-8.015	
GYPSUM	-1.692	-2.028	-5.316	-7.765	
BARITE	-1.491	-1.702	-4.623 1.076	-6.818	
MIRABILITE	0.769 -10.177	0.704 -10.335	-1.976 -13.825	-3.981 -18.016	
THENARDITE	-11.612	-11.770	-15.261	-19.452	
CuSeO ₃ .2H ₂ O	-8.645	-10.828	-14.381	-16.700	
Fe ₂ (SeO ₃) ₃ .2H ₂ O	-10.622	-18.753	-32.595	-40.299	
Fe ₂ (OH) ₄ SeO ₃	-6.204	-7.617	-14.433	-18.159	
MgSeO ₃ .6H ₂ O	-5.913	-5.386	-9.819	-13.593	
CaSeO ₃ .2H ₂ O	-4.997	-4.300	-7.486	-9.776	
SrSeO ₃	-6.293	-5.470	-8.290	-10.326	
BaSeO ₃ Na ₂ SeO ₃ .5H ₂ O	-6.922 -17.472	-5.953 -16.596	-8.533 -19.986	-10.378 -24.017	
Zn ₃ (PO ₄) ₂ .4H ₂ O	-5.240	-6.970	-14.639	-21.465	
Cd ₃ (PO ₄) ₂	-12.320	-18.241	-25.351	-29.893	
Cu ₃ (PO ₄) ₂	-11.483	-17.447	-24.831	-30.362	
Cu ₃ (PO ₄) ₂ .3H ₂ O	-13.213	-19.177	-26.561	-32.092	
STRENGITE	-1.190	-4.963	-10.247	-13.386	
Mg ₃ (PO ₄) ₂	-9.224	-7.058	-17.082	-26.981	
MgHPO₄.3H₂O HYDROXYLAPATITE	-3.298	-4.158 10.211	-8.710	-12.767	
CaHPO ₄ .2H ₂ O	4.168 -1.804	10.211 -2.494	0.949 -5.799	-7.369 -8.371	
CaHPO ₄ .2H ₂ O	-1.524	-2.494	-5.799 -5.519	-8.091	
Ca ₃ (PO ₄) ₂ (beta)	-1.562	1.114	-5.169	-10.614	
Ca ₄ H(PO ₄) ₃ .3H ₂ O	-4.201	-2.215	-11.804	-19.820	
SrHPO ₄	-3.313	-3.878	-6.817	-9.134	
BaHPO ₄	-3.933	-4.351	-7.050	-9.177	
AlAsO ₄ .2H ₂ O	-10.012	-12.432	-17.365	-20.881	
Zn ₃ (AsO ₄) ₂ .2.5H ₂ O	-21.287	-16.687	-24.112	-31.681	
Cu ₃ (AsO ₄) ₂ .2H ₂ O	-21.410	-21.044 -12.087	-28.183 -17.248	-34.457 -20.759	
FeAsO ₄ .2H ₂ O Ca ₃ (AsO ₄) ₂ .4H ₂ O	-11.479 -19.759	-12.087 -10.752	-16.792	-20.759 -22.980	
Ba ₃ (AsO ₄) ₂ .411 ₂ O	2.725	12.546	8.327	3.472	

Table H-13. Saturation indices for all minerals calculated using MINTEQA2: Columbia.

CaNaAsO ₄ 7.5H ₂ O 9.882 -5.467 -7.921 -1. Cag(AsO ₄) ₃ OH -21.524 -6.053 -12.453 -2.1 Ca ₄ (OH) ₂ (AsO ₄) ₂ ·H ₂ O -24.35 -11.206 -14.909 -22 Mg ₃ (AsO4) ₂ -15.546 -10.363 -21.727 -3 FeAsO ₄ -10.812 -12.338 -17.496 -2 Cd ₃ (AsO ₄) ₂ -17.185 -15.020 -22.692 -36 Al ₂ (SeO ₃) ₃ -8.971 -22.363 -36.987 -55 CaSeO ₃ -1.398 -1.084 -4.291 -9 CaSeO ₃ -1.398 -1.084 -4.291 -9 CaSeO ₃ -1.398 -1.084 -4.291 -9 CaSeO ₃ -6.748 -6.631 -10.477 -14 CuSeO ₃ -6.525 -8.255 -12.560 -18 Fe ₂ (SeO ₃) ₃ 6H ₂ O -40.072 -51.076 -66.632 -7 MgSeO ₃ -7.715 -7.479 -11.222 -18 <td< th=""><th>C-4 pH 12.55 -14.215 -28.532 -26.249 -31.813 -21.759 -28.825 -36.127 -52.831 -9.078 -9.888 -14.665 -18.299 -51.258 -78.939 -12.875 -18.023 -14.335 -16.895 -24.486 -4.309 -2.087 -0.382 -1.800 -4.308 -4.308 -4.344 -3.588 -3.568 -3.368 -3.022 -3.168 -4.474 -4.388 -5.847 -2.632 -1.602 -0.468 2.232 -2.362 -4.447 -4.518 -9.257 -6.468 -16.666 -6.771 -9.246 -55.190 -6.670</th></td<>	C-4 pH 12.55 -14.215 -28.532 -26.249 -31.813 -21.759 -28.825 -36.127 -52.831 -9.078 -9.888 -14.665 -18.299 -51.258 -78.939 -12.875 -18.023 -14.335 -16.895 -24.486 -4.309 -2.087 -0.382 -1.800 -4.308 -4.308 -4.344 -3.588 -3.568 -3.368 -3.022 -3.168 -4.474 -4.388 -5.847 -2.632 -1.602 -0.468 2.232 -2.362 -4.447 -4.518 -9.257 -6.468 -16.666 -6.771 -9.246 -55.190 -6.670
CaNaAsO₄ 7.5H₂O -9.882 -5.467 -7.921 -1.453 -21 -24 -6.053 -12.453 -26 Ca₄(OH)₂(AsO₄)₂·2H₂O -24.35 -11.206 -14.909 -26 Mg3(AsO₄)₂ -15.546 -10.363 -21.727 -3 FeAsO₄ -10.812 -12.338 -17.496 -2 Cd₃(AsO₄)₂ -22.053 -13.747 -20.042 -22 Cd₃(AsO₄)₂ -17.185 -15.020 -22.693 -36 A₂(SeO₃)₃ -8.971 -22.363 -36.987 -52 CaSeO₃ -1.398 -1.084 -4.291 -9 CaSeO₃ -6.748 -6.631 -10.477 -14 CuSeO₃ -6.748 -6.631 -10.477 -14 CuSeO₃ -6.748 -6.631 -10.477 -14 CuSeO₃ -6.748 -6.631 -10.477 -12 Fe₂(SeO₃)₃ -1.792 -2.176 -8.251 -12 MgSeO₃ -1.7792 -12.22 -11 <th>-14.215 -28.532 -26.249 -31.813 -21.759 -28.825 -36.127 -52.831 -9.078 -9.888 -14.665 -18.299 -51.258 -78.939 -12.875 -18.023 -14.335 -16.895 -24.486 -4.309 -2.087 -0.382 -1.800 -4.308 -4.034 -3.588 -3.568 -3.368 -3.368 -3.022 -3.168 -4.474 -4.388 -5.847 -2.632 -1.602 -0.468 2.232 -2.362 -4.447 -4.518 -9.257 -6.468 -16.666 -6.771 -9.246 -55.190</th>	-14.215 -28.532 -26.249 -31.813 -21.759 -28.825 -36.127 -52.831 -9.078 -9.888 -14.665 -18.299 -51.258 -78.939 -12.875 -18.023 -14.335 -16.895 -24.486 -4.309 -2.087 -0.382 -1.800 -4.308 -4.034 -3.588 -3.568 -3.368 -3.368 -3.022 -3.168 -4.474 -4.388 -5.847 -2.632 -1.602 -0.468 2.232 -2.362 -4.447 -4.518 -9.257 -6.468 -16.666 -6.771 -9.246 -55.190
Ca ₈ (ASO ₄) ₃ OH -21.524 -6.053 -12.453 -26 Ca ₄ (OH) ₂ (ASO ₄) ₂ :4H ₂ O -24.35 -11.206 -14.909 -26 Mg ₃ (ASO4) ₂ -15.546 -10.363 -21.727 -3 FeASO ₄ -10.812 -12.338 -17.496 -2 Cd ₃ (ASO ₄) ₂ -22.053 -13.747 -20.042 -28 Cu ₃ (ASO ₄) ₂ -17.185 -15.020 -22.692 -36 A½(SeO ₃) ₃ -8.971 -22.363 -36.987 -5 CaSeO ₃ -1.398 -1.084 -4.291 -9 CaSeO ₃ -1.398 -1.084 -4.291 -9 CdSeO ₃ -6.748 -6.631 -10.477 -14 CuSeO ₃ -6.325 -8.255 -12.560 -18 Fe ₂ (SeO ₃) ₃ -12.384 -23.390 -38.949 -5 Fe ₂ (SeO ₃) ₃ -17.284 -4.216 -8.251 -12 MgSeO ₃ -7.715 -7.479 -11.222 -11	-28.532 -26.249 -31.813 -21.759 -28.825 -36.127 -52.831 -9.078 -9.888 -14.665 -18.299 -51.258 -78.939 -12.875 -18.023 -14.335 -16.895 -24.486 -4.309 -2.087 -0.382 -1.800 -4.308 -4.034 -3.588 -3.568 -3.368 -3.368 -3.022 -3.168 -4.474 -4.388 -5.847 -2.632 -1.602 -0.468 2.232 -2.362 -4.447 -4.518 -9.257 -6.468 -16.666 -6.771 -9.246 -55.190
Ca ₄ (OH) ₂ (AsO ₄) ₂ :4H ₂ O -24.35 -11.206 -14.909 -26 Mg ₃ (AsO4) ₂ -15.546 -10.363 -21.727 -3 FeAsO ₄ -10.812 -12.338 -17.496 -2 Cd ₃ (AsO ₄) ₂ -22.053 -13.747 -20.042 -2 Cu ₃ (AsO ₄) ₂ -17.185 -15.020 -22.692 -3 Al ₂ (SeO ₃) ₃ -8.971 -22.363 -36.987 -52 CaSeO ₃ -1.398 -1.084 -4.291 -9 CaSeO ₃ ·H ₂ O -2.210 -1.894 -5.101 -9 CdSeO ₃ -6.748 -6.631 -10.477 -1 CuSeO ₃ -6.325 -8.255 -12.560 -18 Fe ₂ (SeO ₃) ₃ 6H ₂ O -40.072 -51.076 -66.632 -7 MgSeO ₃ -7.715 -7.479 -11.222 -14 Na ₂ SeO ₃ -7.715 -7.479 -11.222 -14 ZnSeO ₃ + H ₂ O -6.819 -7.478 -11.245 -14	-26.249 -31.813 -21.759 -28.825 -36.127 -52.831 -9.078 -9.888 -14.665 -18.299 -51.258 -78.939 -12.875 -18.023 -14.335 -16.895 -24.486 -4.309 -2.087 -0.382 -1.800 -4.308 -4.034 -3.588 -3.368 -3.022 -3.168 -4.474 -4.388 -5.847 -2.632 -1.602 -0.468 2.232 -2.362 -4.447 -4.518 -9.257 -6.468 -6.771 -9.246 -55.190
Mg ₃ (AsO4) ₂ -15.546 -10.363 -21.727 -3 FeASO ₄ -10.812 -12.338 -17.496 -2 Cd ₃ (AsO ₄) ₂ -22.053 -13.747 -20.042 -2 Cu ₃ (AsO ₄) ₂ -17.185 -15.020 -22.692 -36 A ₂ (SeO ₃) ₃ -8.971 -22.363 -36.987 -5. CaSeO ₃ -1.398 -1.084 -4.291 -9 CaSeO ₃ -6.748 -6.631 -10.477 -14 CuSeO ₃ -6.748 -6.631 -10.477 -14 CuSeO ₃ -6.325 -8.255 -12.560 -18 Fe ₂ (SeO ₃) ₃ 6H ₂ O -40.072 -51.076 -66.632 -78 MgSeO ₃ -1.792 -2.716 -8.251 -12 Na ₂ SeO ₃ -7.715 -7.479 -11.222 -18 ZnSeO ₃ -4.258 -4.917 -8.885 -14 Na ₂ SeO ₃ -7.276 -6.819 -7.478 -11.445 -16 <t< td=""><td>-31.813 -21.759 -28.825 -36.127 -52.831 -9.078 -9.888 -14.665 -18.299 -51.258 -78.939 -12.875 -18.023 -14.335 -16.895 -24.486 -4.309 -2.087 -0.382 -1.800 -4.308 -4.034 -3.588 -3.568 -3.368 -3.368 -3.4474 -4.388 -5.847 -2.632 -1.602 -0.468 2.232 -2.4447 -4.518 -9.257 -6.468 -6.771 -9.246 -55.190</td></t<>	-31.813 -21.759 -28.825 -36.127 -52.831 -9.078 -9.888 -14.665 -18.299 -51.258 -78.939 -12.875 -18.023 -14.335 -16.895 -24.486 -4.309 -2.087 -0.382 -1.800 -4.308 -4.034 -3.588 -3.568 -3.368 -3.368 -3.4474 -4.388 -5.847 -2.632 -1.602 -0.468 2.232 -2.4447 -4.518 -9.257 -6.468 -6.771 -9.246 -55.190
FeASO ₄ -10.812 -12.338 -17.496 -2. Cd ₃ (ASO ₄) ₂ -22.053 -13.747 -20.042 -22 Cu ₃ (ASO ₄) ₂ -17.185 -15.020 -22.692 -36 Al ₂ (SeO ₃) ₃ -8.971 -22.363 -36.987 -52 CaSeO ₃ -1.398 -1.084 -4.291 -9 CaSeO ₃ -6.748 -6.631 -10.477 -14 CuSeO ₃ -6.325 -8.255 -12.560 -18 Fe ₂ (SeO ₃) ₃ -12.384 -23.390 -38.949 -57 Fe ₂ (SeO ₃) ₃ -12.384 -23.390 -38.949 -57 MgSeO ₃ -1.792 -2.716 -8.251 -12 MgSeO ₃ -1.792 -2.716 -8.251 -12 ZnSeO ₃ , B-I ₂ O -6.819 -7.479 -11.222 -18 ZnSeO ₃ , H ₂ O -6.819 -7.478 -11.445 -16 SeO ₂ -12.655 -16.582 -20.614 -22 ZnSeO ₃ , H ₂	-21.759 -28.825 -36.127 -52.831 -9.078 -9.888 -14.665 -18.299 -51.258 -78.939 -12.875 -18.023 -14.335 -16.895 -24.486 -4.309 -2.087 -0.382 -1.800 -4.308 -4.034 -3.588 -3.568 -3.022 -3.168 -4.474 -4.388 -5.847 -2.632 -1.602 -0.468 2.232 -2.362 -4.447 -4.518 -9.257 -6.468 -16.666 -6.771 -9.246 -55.190
Cd₃(AsO₄)₂ -22.053 -13.747 -20.042 -28 Cu₃(AsO₄)₂ -17.185 -15.020 -22.692 -36 Al₂(SeO₃)₃ -8.971 -22.363 -36.987 -52 CaSeO₃ -1.398 -1.084 -4.291 -9 CaSeO₃:H₂O -2.210 -1.894 -5.101 -9 CdSeO₃:H₂O -2.210 -1.894 -5.101 -9 CdSeO₃ -6.748 -6.631 -10.477 -1 CuSeO₃ -6.325 -8.255 -12.560 -18 Fe₂(SeO₃)₃ -12.384 -23.390 -38.949 -5 Fe₂(SeO₃)₃ -17.292 -2.716 -8.251 -12 MgSeO₃ -7.715 -7.479 -11.222 -18 ZnSeO₃ -4.258 -4.917 -8.885 -14 ZnSeO₃ -12.655 -16.582 -20.614 -22 Al(OH)₃ -1.27 -0.931 -2.194 -2 Al(OH)₃ -1.296 1.291 0.028	-28.825 -36.127 -52.831 -9.078 -9.888 -14.665 -18.299 -51.258 -78.939 -12.875 -18.023 -14.335 -16.895 -24.486 -4.309 -2.087 -0.382 -1.800 -4.308 -4.034 -3.588 -3.568 -3.368 -3.368 -3.368 -3.4474 -4.388 -5.847 -2.632 -1.602 -0.468 2.232 -2.362 -4.447 -4.518 -9.257 -6.468 -6.771 -9.246 -55.190
Cu₃(AsO₄)₂ -17.185 -15.020 -22.692 -36 Al₂(SeO₃)₃ -8.971 -22.363 -36.987 -5. CaSeO₃ -1.398 -1.084 -4.291 -9 CaSeO₃:H₂O -2.210 -1.894 -5.101 -9 CdSeO₃ -6.748 -6.631 -10.477 -1 CuSeO₃ -6.325 -8.255 -12.560 -18 Fe₂(SeO₃)₃ -12.384 -23.390 38.949 -5. Fe₂(SeO₃)₃ -12.384 -23.390 38.949 -5. Fe₂(SeO₃)₃ -12.384 -23.390 38.949 -5. Fe₂(SeO₃)₃ -17.792 -2.716 -8.251 -12 MgSeO₃ -7.715 -7.479 -11.222 -12 ZnSeO₃ -7.715 -7.479 -11.222 -12 ZnSeO₃ -12.655 -16.582 -20.614 -22 Al(OH)₃ (am) -0.127 -0.931 -2.194 -4 Al(OH)₃ (am) -0.1	-36.127 -52.831 -9.078 -9.888 -14.665 -18.299 -51.258 -78.939 -12.875 -18.023 -14.335 -16.895 -24.486 -4.309 -2.087 -0.382 -1.800 -4.308 -4.034 -3.588 -3.568 -3.368 -3.022 -3.168 -4.474 -4.388 -5.847 -2.632 -1.602 -0.468 2.232 -2.362 -4.447 -4.518 -9.257 -6.468 -16.666 -6.771 -9.246 -55.190
Al₂(SeO₃)₃ -8.971 -22.363 -36.987 -52 CaSeO₃ -1.398 -1.084 -4.291 -9 CaSeO₃ -1.398 -1.084 -4.291 -9 CaSeO₃ -6.748 -6.631 -10.477 -14 CuSeO₃ -6.325 -8.255 -12.560 -14 Ee₂(SeO₃)₃ -12.384 -23.390 -38.949 -5 Fe₂(SeO₃)₃ -17.715 -7.476 -66.632 -78 MgSeO₃ -1.792 -2.716 -8.251 -12 Na₂SeO₃ -7.715 -7.479 -11.222 -18 ZnSeO₃ -7.715 -7.479 -11.222 -18 ZnSeO₃ -7.258 -4.917 -8.885 -14 SeO₂ -12.655 -16.582 -20.614 -22 Al(OH)₃ (am) -0.127 -0.931 -2.194 -4 BOEHMITE 2.096 1.291 0.028 -2 Zlo(OH)₃ 4.063 2.794 -2.730 <	-52.831 -9.078 -9.888 -14.665 -18.299 -51.258 -78.939 -12.875 -18.023 -14.335 -16.895 -24.486 -4.309 -2.087 -0.382 -1.800 -4.308 -4.034 -3.588 -3.588 -3.368 -3.368 -3.368 -3.4474 -4.388 -5.847 -2.632 -1.602 -0.468 2.232 -2.362 -4.447 -4.518 -9.257 -6.468 -6.771 -9.246 -55.190
CaSeO₃ -1.398 -1.084 -4.291 -9 CaSeO₃:H₂O -2.210 -1.894 -5.101 -9 CdSeO₃ -6.748 -6.631 -10.477 -1 CuSeO₃₃ -6.325 -8.255 -12.560 -18 Fe₂(SeO₃)₃ -12.384 -23.390 -38.949 -5.7 MgSeO₃ -1.792 -51.076 -66.632 -7 MgSeO₃ -1.792 -2.716 -8.251 -12 Na₂SeO₃ -7.715 -7.479 -11.222 -18 ZnSeO₃ -4.258 -4.917 -8.885 -14 ZnSeO₃ -4.258 -4.917 -8.885 -14 ZnSeO₃-H₂O -6.819 -7.478 -11.445 -16 SeO₂ -12.655 -16.582 -20.614 -2 Al(OH)₃ -0.127 -0.931 -2.194 -4 BOEHMITE 2.096 1.291 0.028 -2 DIASPORE 3.801 2.996 1.733 -0 <td>-9.078 -9.888 -14.665 -18.299 -51.258 -78.939 -12.875 -18.023 -14.335 -16.895 -24.486 -4.309 -2.087 -0.382 -1.800 -4.308 -4.034 -3.588 -3.368 -3.368 -3.022 -3.168 -4.474 -4.388 -5.847 -2.632 -1.602 -0.468 2.232 -2.362 -4.447 -4.518 -9.257 -6.468 -6.771 -9.246 -55.190</td>	-9.078 -9.888 -14.665 -18.299 -51.258 -78.939 -12.875 -18.023 -14.335 -16.895 -24.486 -4.309 -2.087 -0.382 -1.800 -4.308 -4.034 -3.588 -3.368 -3.368 -3.022 -3.168 -4.474 -4.388 -5.847 -2.632 -1.602 -0.468 2.232 -2.362 -4.447 -4.518 -9.257 -6.468 -6.771 -9.246 -55.190
CaSeO₃:H₂O -2.210 -1.894 -5.101 -9 CdSeO₃ -6.748 -6.631 -10.477 -14 CuSeO₃ -6.325 -8.255 -12.560 -18 Fe₂(SeO₃)₃ -12.384 -23.390 -38.949 -5 Fe₂(SeO₃)₃ -17.92 -5.1076 -66.632 -7 MgSeO₃ -1.792 -2.716 -8.251 -1 Na₂SeO₃ -7.715 -7.479 -11.222 -18 ZnSeO₃ -4.258 -4.917 -8.885 -1 ZnSeO₃ -7.265 -16.582 -20.614 -2 Al(OH)₃ (am) -0.127 -0.931 -2.194 -4 SeO₂ -12.655 -16.582 -20.614 -2 Al(OH)₃ (am) -0.127 -0.931 -2.194 -4 BOEHMITE 2.096 1.291 0.028 -2 DIASPORE 3.801 2.996 1.733 -0 GIBBSITE 2.382 1.578 0.315	-9.888 -14.665 -18.299 -51.258 -78.939 -12.875 -18.023 -14.335 -16.895 -24.486 -4.309 -2.087 -0.382 -1.800 -4.308 -4.034 -3.588 -3.368 -3.368 -3.022 -3.168 -4.474 -4.388 -5.847 -2.632 -1.602 -0.468 2.232 -2.362 -4.447 -4.518 -9.257 -6.468 -16.666 -6.771 -9.246 -55.190
CdSeO₃ -6.748 -6.631 -10.477 -14 CuSeO₃ -6.325 -8.255 -12.560 -18 Fe₂(SeO₃)₃ -12.384 -23.390 -38.949 -5 Fe₂(SeO₃)₃ 6H₂O -40.072 -51.076 -66.632 -78 MgSeO₃ -1.792 -2.716 -8.251 -18 MgSeO₃ -7.715 -7.479 -11.222 -18 ZnSeO₃ -4.258 -4.917 -8.885 -14 ZnSeO₃ -4.258 -4.917 -8.885 -14 ZnSeO₃ -7.478 -11.445 -16 SeO₂ -12.655 -16.582 -20.614 -22 Al(OH)₃ (am) -0.127 -0.931 -2.194 -4 BOEHMITE 2.096 1.291 0.028 -2 DIASPORE 3.801 2.996 1.733 -0 GIBBSITE 2.382 1.578 0.315 -1 Zn(OH)₂ (am) -6.063 -2.794 -2.730 -4	-14.665 -18.299 -51.258 -78.939 -12.875 -18.023 -14.335 -16.895 -24.486 -4.309 -2.087 -0.382 -1.800 -4.308 -4.034 -3.588 -3.568 -3.368 -3.022 -3.168 -4.474 -4.388 -5.847 -2.632 -1.602 -0.468 2.232 -2.362 -4.447 -4.518 -9.257 -6.468 -6.771 -9.246 -55.190
CuSeO₃ -6.325 -8.255 -12.560 -18 Fe₂(SeO₃)₃ -12.384 -23.390 -38.949 -57 Fe₂(SeO₃)₃ 6H₂O -40.072 -51.076 -66.632 -78 MgSeO₃ -1.792 -2.716 -8.251 -12 Na₂SeO₃ -7.715 -7.479 -11.222 -18 ZnSeO₃ -4.258 -4.917 -8.885 -12 ZnSeO₃ -4.258 -4.917 -8.885 -12 ZnSeO₃ -4.258 -4.917 -8.885 -12 ZnSeO₃ -12.655 -16.582 -20.614 -22 Al(OH)₃ (am) -0.127 -0.931 -2.194 -4 BOEHMITE 2.096 1.291 0.028 -2 DIASPORE 3.801 2.996 1.733 -0 GIBBSITE 2.382 1.578 0.315 -1 Zn(OH)₂ (am) -6.063 -2.794 -2.730 -4 Zn(OH)₂ (beta) -5.343 -2.574 -2.210 <td>-18.299 -51.258 -78.939 -12.875 -18.023 -14.335 -16.895 -24.486 -4.309 -2.087 -0.382 -1.800 -4.308 -4.034 -3.588 -3.568 -3.368 -3.022 -3.168 -4.474 -4.388 -5.847 -2.632 -1.602 -0.468 2.232 -2.362 -4.447 -4.518 -9.257 -6.468 -16.666 -6.771 -9.246 -55.190</td>	-18.299 -51.258 -78.939 -12.875 -18.023 -14.335 -16.895 -24.486 -4.309 -2.087 -0.382 -1.800 -4.308 -4.034 -3.588 -3.568 -3.368 -3.022 -3.168 -4.474 -4.388 -5.847 -2.632 -1.602 -0.468 2.232 -2.362 -4.447 -4.518 -9.257 -6.468 -16.666 -6.771 -9.246 -55.190
Fe ₂ (SeO ₃) ₃ -12.384 -23.390 -38.949 -5. Fe ₂ (SeO ₃) ₃ 6H ₂ O -40.072 -51.076 -66.632 -78 MgSeO ₃ -1.792 -2.716 -8.251 -12 Na ₂ SeO ₃ -7.715 -7.479 -11.222 -18 ZnSeO ₃ -4.258 -4.917 -8.885 -14 ZnSeO ₃ H ₂ O -6.819 -7.478 -11.445 -16 SeO ₂ -12.655 -16.582 -20.614 -22 Al(OH) ₃ (am) -0.127 -0.931 -2.194 -2.208 Al(OH) ₃ (am) -0.127 -0.931 -2.194 -2.201 DIASPORE 3.801 2.996 1.733 -0 GIBBSITE 2.382 1.578 0.315 -1 Zn(OH) ₂ (am) -6.063 -2.794 -2.730 -4 Zn(OH) ₂ (am) -5.343 -2.074 -2.010 -3 Zn(OH) ₂ (beta) -5.343 -2.074 -2.010 -3 ZnO (active)	-51.258 -78.939 -12.875 -18.023 -14.335 -16.895 -24.486 -4.309 -2.087 -0.382 -1.800 -4.308 -4.034 -3.588 -3.568 -3.022 -3.168 -4.474 -4.388 -5.847 -2.632 -1.602 -0.468 2.232 -2.362 -4.447 -4.518 -9.257 -6.468 -16.666 -6.771 -9.246 -55.190
Fe₂(SeO₃)₃ 6H₂O -40.072 -51.076 -66.632 -78 MgSeO₃ -1.792 -2.716 -8.251 -12 Na₂SeO₃ -7.715 -7.479 -11.222 -18 ZnSeO₃ -4.258 -4.917 -8.885 -14 ZnSeO₃ -12.655 -16.582 -20.614 -22 Al(OH)₃ (am) -0.127 -0.931 -2.194 -2 BOEHMITE 2.096 1.291 0.028 -2 DIASPORE 3.801 2.996 1.733 -0 GIBBSITE 2.382 1.578 0.315 -1 Zn(OH)₂ (am) -6.063 -2.794 -2.730 -4 Zn(OH)₂ (beta) -5.343 -2.074 -2.010 -3 Zn(OH)₂ (gamma) -5.323 -2.054 -1.990 <td>-78.939 -12.875 -18.023 -14.335 -16.895 -24.486 -4.309 -2.087 -0.382 -1.800 -4.308 -4.034 -3.588 -3.568 -3.368 -3.022 -3.168 -4.474 -4.388 -5.847 -2.632 -1.602 -0.468 2.232 -2.362 -4.447 -4.518 -9.257 -6.468 -16.666 -6.771 -9.246 -55.190</td>	-78.939 -12.875 -18.023 -14.335 -16.895 -24.486 -4.309 -2.087 -0.382 -1.800 -4.308 -4.034 -3.588 -3.568 -3.368 -3.022 -3.168 -4.474 -4.388 -5.847 -2.632 -1.602 -0.468 2.232 -2.362 -4.447 -4.518 -9.257 -6.468 -16.666 -6.771 -9.246 -55.190
MgSeO₃ -1.792 -2.716 -8.251 -12 Na₂SeO₃ -7.715 -7.479 -11.222 -18 ZnSeO₃ -4.258 -4.917 -8.885 -14 ZnSeO₃ -12.655 -16.582 -20.614 -22 Al(OH)₃ (am) -0.127 -0.931 -2.194 -4 BOEHMITE 2.096 1.291 0.028 -2 DIASPORE 3.801 2.996 1.733 -0 GIBBSITE 2.382 1.578 0.315 -1 Zn(OH)₂ (am) -6.063 -2.794 -2.730 -4 Zn(OH)₂ (beta) -5.789 -2.520 -2.456 -4 Zn(OH)₂ (gamma) -5.323 -2.054 -1.990 -3 Zn(OH)₂ (pesilon) -5.123 -1.854 -1.790 -3 Zn(OH)₂ (epsilon) -5.123 -1.854 -1.790 -3 Zn(OH)₂ (am) -8.389 -4.344 -4.157 -4 Cd(OH)₂ (am) -8.389 -4.344	-12.875 -18.023 -14.335 -16.895 -24.486 -4.309 -2.087 -0.382 -1.800 -4.308 -4.034 -3.588 -3.368 -3.368 -3.368 -3.4474 -4.388 -5.847 -2.632 -1.602 -0.468 2.232 -2.362 -4.447 -4.518 -9.257 -6.468 -16.666 -6.771 -9.246 -55.190
Na₂SeO₃ -7.715 -7.479 -11.222 -18 ZnSeO₃ -4.258 -4.917 -8.885 -14 ZnSeO₃ -4.258 -4.917 -8.885 -14 ZnSeO₃ -12.655 -16.582 -20.614 -22 Al(OH)₃ (am) -0.127 -0.931 -2.194 -4 BOEHMITE 2.096 1.291 0.028 -2 DIASPORE 3.801 2.996 1.733 -0 GIBBSITE 2.382 1.578 0.315 -1 Zn(OH)₂ (am) -6.063 -2.794 -2.730 -4 Zn(OH)₂ (beta) -5.789 -2.520 -2.456 -4 Zn(OH)₂ (beta) -5.343 -2.074 -2.010 -3 Zn(OH)₂ (pepsilon) -5.123 -1.854 -1.790 -3 ZnO (active) -4.776 -1.508 -1.444 -3 ZlNCITE -4.922 -1.653 -1.589 -3 Cd(OH)₂ (am) -8.389 -4.344 -	-18.023 -14.335 -16.895 -24.486 -4.309 -2.087 -0.382 -1.800 -4.308 -4.034 -3.588 -3.568 -3.368 -3.022 -3.168 -4.474 -4.388 -5.847 -2.632 -1.602 -0.468 2.232 -2.362 -4.447 -4.518 -9.257 -6.468 -16.666 -6.771 -9.246 -55.190
ZnSeO₃ -4.258 -4.917 -8.885 -14 ZnSeO₃.H₂O -6.819 -7.478 -11.445 -16 SeO₂ -12.655 -16.582 -20.614 -24 AI(OH)₃ (am) -0.127 -0.931 -2.194 -4 BOEHMITE 2.096 1.291 0.028 -2 DIASPORE 3.801 2.996 1.733 -0 GIBBSITE 2.382 1.578 0.315 -1 Zn(OH)₂ (am) -6.063 -2.794 -2.730 -4 Zn(OH)₂ (beta) -5.789 -2.520 -2.456 -4 Zn(OH)₂ (gemma) -5.343 -2.074 -2.010 -3 Zn(OH)₂ (gepsilon) -5.123 -1.854 -1.790 -3 ZnO (active) -4.776 -1.508 -1.444 -3 ZlNCITE -4.922 -1.653 -1.589 -3 Cd(OH)₂ (am) -8.389 -4.344 -4.157 -4 Cd(OH)₂ (am) -8.389 -4.344	-14.335 -16.895 -24.486 -4.309 -2.087 -0.382 -1.800 -4.308 -4.034 -3.588 -3.568 -3.022 -3.168 -4.474 -4.388 -5.847 -2.632 -1.602 -0.468 2.232 -2.362 -4.447 -4.518 -9.257 -6.468 -6.771 -9.246 -55.190
ZnSeO₃ H₂O -6.819 -7.478 -11.445 -16 SeO₂ -12.655 -16.582 -20.614 -24 Al(OH)₃ (am) -0.127 -0.931 -2.194 -4 BOEHMITE 2.096 1.291 0.028 -2 DIASPORE 3.801 2.996 1.733 -0 GIBBSITE 2.382 1.578 0.315 -1 Zn(OH)₂ (am) -6.063 -2.794 -2.730 -4 Zn(OH)₂ (beta) -5.789 -2.520 -2.456 -4 Zn(OH)₂ (psilon) -5.343 -2.074 -2.010 -3 Zn(OH)₂ (psilon) -5.123 -1.854 -1.790 -3 Zn(OH)₂ (psilon) -8.389	-16.895 -24.486 -4.309 -2.087 -0.382 -1.800 -4.308 -4.034 -3.588 -3.568 -3.368 -3.022 -3.168 -4.474 -4.388 -5.847 -2.632 -1.602 -0.468 2.232 -2.362 -4.447 -4.518 -9.257 -6.468 -6.771 -9.246 -55.190
SeO2 -12.655 -16.582 -20.614 -24 AI(OH)3 (am) -0.127 -0.931 -2.194 -4 BOEHMITE 2.096 1.291 0.028 -2 DIASPORE 3.801 2.996 1.733 -0 GIBBSITE 2.382 1.578 0.315 -1 Zn(OH)2 (am) -6.063 -2.794 -2.730 -4 Zn(OH)2 (beta) -5.789 -2.520 -2.456 -4 Zn(OH)2 (beta) -5.343 -2.074 -2.010 -3 Zn(OH)2 (gamma) -5.323 -2.054 -1.990 -3 Zn(OH)2 (gepsilon) -5.123 -1.854 -1.790 -3 ZnO (active) -4.776 -1.508 -1.444 -3 ZlNCITE -4.922 -1.653 -1.589 -3 Cd(OH)2 (am) -8.389 -4.344 -4.157 -4 Ad(OH)2 (am) -8.389 -4.344 -4.157 -4 Cu(OH)2 -8.303 -4.258	-24.486 -4.309 -2.087 -0.382 -1.800 -4.308 -4.034 -3.588 -3.568 -3.368 -3.022 -3.168 -4.474 -4.388 -5.847 -2.632 -1.602 -0.468 2.232 -2.362 -4.447 -4.518 -9.257 -6.468 -6.771 -9.246 -55.190
AI(OH) ₃ (am) -0.127 -0.931 -2.194 -4 BOEHMITE 2.096 1.291 0.028 -2 DIASPORE 3.801 2.996 1.733 -0 GIBBSITE 2.382 1.578 0.315 -1 Zn(OH) ₂ (am) -6.063 -2.794 -2.730 -4 Zn(OH) ₂ (beta) -5.789 -2.520 -2.456 -4 Zn(OH) ₂ (gamma) -5.343 -2.074 -2.010 -3 Zn(OH) ₂ (gamma) -5.323 -2.054 -1.990 -3 Zn(OH) ₂ (epsilon) -5.123 -1.854 -1.790 -3 ZnO (active) -4.776 -1.508 -1.444 -3 ZINCITE -4.922 -1.653 -1.444 -3 ZINCITE -4.922 -1.653 -1.444 -3 ZINCITE -4.922 -1.653 -1.4144 -3 ZINCITE -9.249 -1.4258 -4.071 -4 Cd(OH) ₂ (am) -8.389 -4.344<	-4.309 -2.087 -0.382 -1.800 -4.308 -4.034 -3.588 -3.568 -3.368 -3.022 -3.168 -4.474 -4.388 -5.847 -2.632 -1.602 -0.468 2.232 -2.362 -4.447 -4.518 -9.257 -6.468 -6.771 -9.246 -55.190
BOEHMITE 2.096 1.291 0.028 -2 DIASPORE 3.801 2.996 1.733 -0 GIBBSITE 2.382 1.578 0.315 -1 Zn(OH)2 (am) -6.063 -2.794 -2.730 -4 Zn(OH)2 (beta) -5.789 -2.520 -2.456 -4 Zn(OH)2 (gamma) -5.323 -2.074 -2.010 -3 Zn(OH)2 (epsilon) -5.123 -1.854 -1.790 -3 ZnO (active) -4.776 -1.508 -1.444 -3 ZINCITE -4.922 -1.653 -1.589 -3 Zd(OH)2 (am) -8.389 -4.344 -4.157 -4 Cd(OH)2 (am) -8.389 -4.244 -4.157 -4 Cd(OH)2 (am) -8.389 -4.244 -4.157 -4 Cd(OH)2 (am) -8.389 -4.244 -4.157 -4 Cd(OH)2 (am) -8.303 -4.258 -4.071 -4 Cd(OH)2 (am) -8.369 -4.258	-2.087 -0.382 -1.800 -4.308 -4.034 -3.588 -3.568 -3.368 -3.022 -3.168 -4.474 -4.388 -5.847 -2.632 -1.602 -0.468 2.232 -2.362 -4.447 -4.518 -9.257 -6.468 -6.771 -9.246 -55.190
DIASPORE 3.801 2.996 1.733 -0 GIBBSITE 2.382 1.578 0.315 -1 Zn(OH)₂ (am) -6.063 -2.794 -2.730 -4 Zn(OH)₂ (beta) -5.789 -2.520 -2.456 -4 Zn(OH)₂ (beta) -5.343 -2.074 -2.010 -3 Zn(OH)₂ (gamma) -5.323 -2.054 -1.990 -3 ZnO (active) -4.776 -1.508 -1.444 -3 ZINCITE -4.922 -1.653 -1.589 -3 Cd(OH)₂ (am) -8.389 -4.344 -4.157 -4 Cd(OH)₂ (am) -8.303 -4.258 -4.071 -4 MONTEPONITE -9.761 -5.717 -5.530 -5 Cu(OH)₂ -2.490 -0.492 -0.765 -2 TENORITE -1.459 0.539 0.266 -1 FERRIHYDRITE 1.220 1.609 -0.122 -0 GOETHITE 3.922 4.310 2.	-0.382 -1.800 -4.308 -4.034 -3.588 -3.568 -3.022 -3.168 -4.474 -4.388 -5.847 -2.632 -1.602 -0.468 2.232 -2.362 -4.447 -4.518 -9.257 -6.468 -6.771 -9.246 -55.190
GIBBSITE 2.382 1.578 0.315 -1 Zn(OH)₂ (am) -6.063 -2.794 -2.730 -4 Zn(OH)₂ -5.789 -2.520 -2.456 -4 Zn(OH)₂ (beta) -5.343 -2.074 -2.010 -3 Zn(OH)₂ (gamma) -5.323 -2.054 -1.990 -3 Zn(OH)₂ (epsilon) -5.123 -1.854 -1.790 -3 ZnO (active) -4.776 -1.508 -1.444 -3 ZlNCITE -4.922 -1.653 -1.589 -3 Cd(OH)₂ (am) -8.389 -4.344 -4.157 -4 Cd(OH)₂ (am) -8.389 -4.344 -4.157 -4 MONTEPONITE -9.761 -5.717 -5.530 -5 Cu(OH)₂ -2.490 -0.492 -0.765 -2 TENORITE -1.459 0.539 0.266 -1 FERRIHYDRITE 1.220 1.609 -0.122 -0 GOETHITE 3.922 4.310 <	-1.800 -4.308 -4.034 -3.588 -3.568 -3.368 -3.022 -3.168 -4.474 -4.388 -5.847 -2.632 -1.602 -0.468 2.232 -2.362 -4.447 -4.518 -9.257 -6.468 -16.666 -6.771 -9.246 -55.190
Zn(OH)₂ (am) -6.063 -2.794 -2.730 -4 Zn(OH)₂ -5.789 -2.520 -2.456 -4 Zn(OH)₂ (beta) -5.343 -2.074 -2.010 -3 Zn(OH)₂ (gamma) -5.323 -2.054 -1.990 -3 Zn(OH)₂ (epsilon) -5.123 -1.854 -1.790 -3 ZnO (active) -4.776 -1.508 -1.444 -3 ZinCite -4.922 -1.653 -1.589 -3 Cd(OH)₂ (am) -8.389 -4.344 -4.157 -4 Cd(OH)₂ (am) -8.389 -4.344 -4.157 -4 Cd(OH)₂ -8.303 -4.258 -4.071 -4 MONTEPONITE -9.761 -5.717 -5.530 -5 Cu(OH)₂ -2.490 -0.492 -0.765 -2 TENORITE -1.459 0.539 0.266 -1 FERRIHYDRITE 1.220 1.609 -0.122 -0 GOETHITE 3.922 4.310	-4.308 -4.034 -3.588 -3.568 -3.368 -3.022 -3.168 -4.474 -4.388 -5.847 -2.632 -0.468 2.232 -2.362 -4.447 -4.518 -9.257 -6.468 -16.666 -6.771 -9.246 -55.190
Zn(OH)₂ -5.789 -2.520 -2.456 -4 Zn(OH)₂ (beta) -5.343 -2.074 -2.010 -3 Zn(OH)₂ (gamma) -5.323 -2.054 -1.990 -3 Zn(OH)₂ (epsilon) -5.123 -1.854 -1.790 -3 ZnO (active) -4.776 -1.508 -1.444 -3 ZlNCITE -4.922 -1.653 -1.589 -3 Cd(OH)₂ (am) -8.389 -4.344 -4.157 -4 Cd(OH)₂ (am) -8.303 -4.258 -4.071 -4 MONTEPONITE -9.761 -5.717 -5.530 -5 Cu(OH)₂ -2.490 -0.492 -0.765 -2 TENORITE -1.459 0.539 0.266 -1 FERRIHYDRITE 1.220 1.609 -0.122 -0 GOETHITE 3.922 4.310 2.579 2 Cr(OH)₃ (am) 0.705 2.871 0.836 -2 Cr(OH)₃ (am) 0.705 2.871 <	-4.034 -3.588 -3.568 -3.368 -3.022 -3.168 -4.474 -4.388 -5.847 -2.632 -1.602 -0.468 2.232 -2.362 -4.447 -4.518 -9.257 -6.468 -16.666 -6.771 -9.246 -55.190
Zn(OH)₂ (beta) -5.343 -2.074 -2.010 -3 Zn(OH)₂ (gamma) -5.323 -2.054 -1.990 -3 Zn(OH)₂ (epsilon) -5.123 -1.854 -1.790 -3 ZnO (active) -4.776 -1.508 -1.444 -3 ZINCITE -4.922 -1.653 -1.589 -3 Cd(OH)₂ (am) -8.389 -4.344 -4.157 -4 Cd(OH)₂ (am) -8.303 -4.258 -4.071 -4 MONTEPONITE -9.761 -5.717 -5.530 -5 Cu(OH)₂ -2.490 -0.492 -0.765 -2 TENORITE -1.459 0.539 0.266 -1 FERRIHYDRITE 1.220 1.609 -0.122 -0 GOETHITE 3.922 4.310 2.579 2 Cr(OH)₃ (am) 0.705 2.871 0.836 -2 Cr(OH)₃ (am) 0.705 2.871 0.836 -2 Cr(OH)₃ (am) 0.705 2.871	-3.588 -3.568 -3.368 -3.368 -3.022 -3.168 -4.474 -4.388 -5.847 -2.632 -1.602 -0.468 2.232 -2.362 -4.447 -4.518 -9.257 -6.468 -16.666 -6.771 -9.246 -55.190
Zn(OH)₂ (gamma) -5.323 -2.054 -1.990 -3 Zn(OH)₂ (epsilon) -5.123 -1.854 -1.790 -3 ZnO (active) -4.776 -1.508 -1.444 -3 ZINCITE -4.922 -1.653 -1.589 -3 Cd(OH)₂ (am) -8.389 -4.344 -4.157 -4 Cd(OH)₂ (am) -8.303 -4.258 -4.071 -4 MONTEPONITE -9.761 -5.717 -5.530 -5 Cu(OH)₂ -2.490 -0.492 -0.765 -2 TENORITE -1.459 0.539 0.266 -1 FERRIHYDRITE 1.220 1.609 -0.122 -0 GOETHITE 3.922 4.310 2.579 2 Cr(OH)₃ (am) 0.705 2.871 0.836 -2 Cr(OH)₃ (am) 0.705 2.871 0.836 -2 Cr(OH)₃ (am) 0.705 2.871 0.836 -2 Cr(OH)₃ (am) 0.7002 -8.506 <t< td=""><td>-3.568 -3.368 -3.022 -3.168 -4.474 -4.388 -5.847 -2.632 -1.602 -0.468 2.2362 -4.447 -4.518 -9.257 -6.468 -16.666 -6.771 -9.246 -55.190</td></t<>	-3.568 -3.368 -3.022 -3.168 -4.474 -4.388 -5.847 -2.632 -1.602 -0.468 2.2362 -4.447 -4.518 -9.257 -6.468 -16.666 -6.771 -9.246 -55.190
Zn(OH)₂ (epsilon) -5.123 -1.854 -1.790 -3 ZnO (active) -4.776 -1.508 -1.444 -3 ZINCITE -4.922 -1.653 -1.589 -3 Cd(OH)₂ (am) -8.389 -4.344 -4.157 -4 Cd(OH)₂ -8.303 -4.258 -4.071 -4 MONTEPONITE -9.761 -5.717 -5.530 -5 Cu(OH)₂ -2.490 -0.492 -0.765 -2 TENORITE -1.459 0.539 0.266 -1 FERRIHYDRITE 1.220 1.609 -0.122 -0 GOETHITE 3.922 4.310 2.579 2 Cr(OH)₃ (am) 0.705 2.871 0.836 -2 Cr(OH)₃ (am) 0.726 -2.263 -3.766 <td>-3.368 -3.022 -3.168 -4.474 -4.388 -5.847 -2.632 -1.602 -0.468 2.232 -2.362 -4.447 -4.518 -9.257 -6.468 -16.666 -6.771 -9.246 -55.190</td>	-3.368 -3.022 -3.168 -4.474 -4.388 -5.847 -2.632 -1.602 -0.468 2.232 -2.362 -4.447 -4.518 -9.257 -6.468 -16.666 -6.771 -9.246 -55.190
ZnO (active) -4.776 -1.508 -1.444 -3 ZINCITE -4.922 -1.653 -1.589 -3 Cd(OH)₂ (am) -8.389 -4.344 -4.157 -4 Cd(OH)₂ -8.303 -4.258 -4.071 -4 MONTEPONITE -9.761 -5.717 -5.530 -5 Cu(OH)₂ -2.490 -0.492 -0.765 -2 TENORITE -1.459 0.539 0.266 -1 FERRIHYDRITE 1.220 1.609 -0.122 -0 GOETHITE 3.922 4.310 2.579 2 Cr(OH)₃ (am) 0.705 2.871 0.836 -2 Cr(OH)₃ (am) 0.705 2.871 0.836 -2 Cr(OH)₃ (am) 0.705 2.871 0.836 -2 EVICLASE -10.006 -7.002 -8.506 -4 PERICLASE -10.006 -7.002 -8.506 -9 Mg(OH)₂ (active) -7.217 -4.213 -5.716	-3.022 -3.168 -4.474 -4.388 -5.847 -2.632 -1.602 -0.468 2.232 -2.362 -4.447 -4.518 -9.257 -6.468 -16.666 -6.771 -9.246 -55.190
ZINCITE -4.922 -1.653 -1.589 -3 Cd(OH)₂ (am) -8.389 -4.344 -4.157 -4 Cd(OH)₂ -8.303 -4.258 -4.071 -4 MONTEPONITE -9.761 -5.717 -5.530 -5 Cu(OH)₂ -2.490 -0.492 -0.765 -2 TENORITE -1.459 0.539 0.266 -1 FERRIHYDRITE 1.220 1.609 -0.122 -0 GOETHITE 3.922 4.310 2.579 2 Cr(OH)₃ (am) 0.705 2.871 0.836 -2 Cr(OH)₃ (am) 0.705 2.871 0.836 -2 Cr(OH)₃ (am) 0.705 2.871 0.836 -2 ERUCITE -5.267 -2.263 -3.766 -4 PERICLASE -10.006 -7.002 -8.506 -9 Mg(OH)₂ (active) -7.217 -4.213 -5.716 -6 LIME -20.817 -16.575 -15.751	-3.168 -4.474 -4.388 -5.847 -2.632 -1.602 -0.468 2.232 -2.362 -4.447 -4.518 -9.257 -6.468 -16.666 -6.771 -9.246 -55.190
Cd(OH) ₂ (am) -8.389 -4.344 -4.157 -4 Cd(OH) ₂ -8.303 -4.258 -4.071 -4 MONTEPONITE -9.761 -5.717 -5.530 -5 Cu(OH) ₂ -2.490 -0.492 -0.765 -2 TENORITE -1.459 0.539 0.266 -1 FERRIHYDRITE 1.220 1.609 -0.122 -0 GOETHITE 3.922 4.310 2.579 2 Cr(OH) ₃ (am) 0.705 2.871 0.836 -2 Cr(OH) ₃ (am) 0.705 2.871 0.836 -2 Cr(OH) ₃ (am) 0.705 2.871 0.836 -2 Cr(OH) ₃ (am) 0.706 -2.263 -3.766 -4 PERICLASE -10.006 -7.002 -8.506 -4 PERICLASE -10.006 -7.002 -8.506 -6 Mg(OH) ₂ (active) -7.217 -4.213 -5.716 -6 LIME -20.817 -16.575 <t< td=""><td>-4.474 -4.388 -5.847 -2.632 -1.602 -0.468 2.232 -2.362 -4.447 -4.518 -9.257 -6.468 -16.666 -6.771 -9.246 -55.190</td></t<>	-4.474 -4.388 -5.847 -2.632 -1.602 -0.468 2.232 -2.362 -4.447 -4.518 -9.257 -6.468 -16.666 -6.771 -9.246 -55.190
Cd(OH)₂ -8.303 -4.258 -4.071 -4 MONTEPONITE -9.761 -5.717 -5.530 -5 Cu(OH)₂ -2.490 -0.492 -0.765 -2 TENORITE -1.459 0.539 0.266 -1 FERRIHYDRITE 1.220 1.609 -0.122 -0 GOETHITE 3.922 4.310 2.579 2 Cr(OH)₃ (am) 0.705 2.871 0.836 -2 Cr(OH)₃ (am) 0.705 2.871 0.836 -2 Cr(OH)₃ (am) 0.705 2.871 0.836 -2 Cr(OH)₃ (am) 0.706 2.263 -3.766 -4 BRUCITE -5.267 -2.263 -3.766 -4 PERICLASE -10.006 -7.002 -8.506 -9 Mg(OH)₂ (active) -7.217 -4.213 -5.716 -6 LIME -20.817 -16.575 -15.751 -16 PORTLANDITE -10.923 -6.681 -5.856	-4.388 -5.847 -2.632 -1.602 -0.468 2.232 -2.362 -4.447 -4.518 -9.257 -6.468 -16.666 -6.771 -9.246 -55.190
MONTEPONITE -9.761 -5.717 -5.530 -5 Cu(OH)₂ -2.490 -0.492 -0.765 -2 TENORITE -1.459 0.539 0.266 -1 FERRIHYDRITE 1.220 1.609 -0.122 -0 GOETHITE 3.922 4.310 2.579 2 Cr(OH)₃ (am) 0.705 2.871 0.836 -2 Cr(OH)₃ -1.381 0.786 -1.250 -4 BRUCITE -5.267 -2.263 -3.766 -4 PERICLASE -10.006 -7.002 -8.506 -9 Mg(OH)₂ (active) -7.217 -4.213 -5.716 -6 LIME -20.817 -16.575 -15.751 -16 PORTLANDITE -10.923 -6.681 -5.856 -6 Ba(OH)₂.8H₂O -16.329 -11.791 -9.204 -9 As₂O₅ -36.677 -40.504 -47.358 -55 Al₂O₃ 1.697 0.088 -2.440	-5.847 -2.632 -1.602 -0.468 2.232 -2.362 -4.447 -4.518 -9.257 -6.468 -16.666 -6.771 -9.246 -55.190
Cu(OH)₂ -2.490 -0.492 -0.765 -2 TENORITE -1.459 0.539 0.266 -1 FERRIHYDRITE 1.220 1.609 -0.122 -0 GOETHITE 3.922 4.310 2.579 2 Cr(OH)₃ (am) 0.705 2.871 0.836 -2 Cr(OH)₃ -1.381 0.786 -1.250 -4 BRUCITE -5.267 -2.263 -3.766 -4 PERICLASE -10.006 -7.002 -8.506 -9 Mg(OH)₂ (active) -7.217 -4.213 -5.716 -6 LIME -20.817 -16.575 -15.751 -16 PORTLANDITE -10.923 -6.681 -5.856 -6 Ba(OH)₂.8H₂O -16.329 -11.791 -9.204 -9 As₂O₃ -36.677 -40.504 -47.358 -55 Al₂O₃ 1.697 0.088 -2.440 -6 HEMATITE 10.245 11.020 7.558 <t< td=""><td>-2.632 -1.602 -0.468 2.232 -2.362 -4.447 -4.518 -9.257 -6.468 -16.666 -6.771 -9.246 -55.190</td></t<>	-2.632 -1.602 -0.468 2.232 -2.362 -4.447 -4.518 -9.257 -6.468 -16.666 -6.771 -9.246 -55.190
TENORITE -1.459 0.539 0.266 -1 FERRIHYDRITE 1.220 1.609 -0.122 -0 GOETHITE 3.922 4.310 2.579 2 Cr(OH)3 (am) 0.705 2.871 0.836 -2 Cr(OH)3 -1.381 0.786 -1.250 -4 BRUCITE -5.267 -2.263 -3.766 -4 PERICLASE -10.006 -7.002 -8.506 -9 Mg(OH)2 (active) -7.217 -4.213 -5.716 -6 LIME -20.817 -16.575 -15.751 -16 PORTLANDITE -10.923 -6.681 -5.856 -6 Ba(OH)2.8H2O -16.329 -11.791 -9.204 -9 As ₂ O ₅ -36.677 -40.504 -47.358 -55 Al ₂ O ₃ 1.697 0.088 -2.440 -6 HEMATITE 10.245 11.020 7.558 6 MAGHEMITE 2.441 3.216 -0.246	-1.602 -0.468 2.232 -2.362 -4.447 -4.518 -9.257 -6.468 -16.666 -6.771 -9.246 -55.190
FERRIHYDRITE 1.220 1.609 -0.122 -0 GOETHITE 3.922 4.310 2.579 2 Cr(OH) ₃ (am) 0.705 2.871 0.836 -2 Cr(OH) ₃ -1.381 0.786 -1.250 -4 BRUCITE -5.267 -2.263 -3.766 -4 PERICLASE -10.006 -7.002 -8.506 -9 Mg(OH) ₂ (active) -7.217 -4.213 -5.716 -6 LIME -20.817 -16.575 -15.751 -16 PORTLANDITE -10.923 -6.681 -5.856 -6 Ba(OH) ₂ .8H ₂ O -16.329 -11.791 -9.204 -9 As ₂ O ₅ -36.677 -40.504 -47.358 -56 Al ₂ O ₃ 1.697 0.088 -2.440 -6 HEMATITE 10.245 11.020 7.558 6 MAGHEMITE 2.441 3.216 -0.246 -0 LEPIDOCROCITE 3.042 3.430 1	-0.468 2.232 -2.362 -4.447 -4.518 -9.257 -6.468 -16.666 -6.771 -9.246 -55.190
GOETHITE 3.922 4.310 2.579 2. Cr(OH) ₃ (am) 0.705 2.871 0.836 -2 Cr(OH) ₃ -1.381 0.786 -1.250 -4 BRUCITE -5.267 -2.263 -3.766 -4 PERICLASE -10.006 -7.002 -8.506 -9 Mg(OH) ₂ (active) -7.217 -4.213 -5.716 -6 LIME -20.817 -16.575 -15.751 -16 PORTLANDITE -10.923 -6.681 -5.856 -6 Ba(OH) _{2.8} H ₂ O -16.329 -11.791 -9.204 -9 As ₂ O ₅ -36.677 -40.504 -47.358 -56 Al ₂ O ₃ 1.697 0.088 -2.440 -6 HEMATITE 10.245 11.020 7.558 6 MAGHEMITE 2.441 3.216 -0.246 -0 LEPIDOCROCITE 3.042 3.430 1.699 1 Cr ₂ O ₃ 2.271 6.603 2.531	2.232 -2.362 -4.447 -4.518 -9.257 -6.468 -16.666 -6.771 -9.246 -55.190
Cr(OH)₃ (am) 0.705 2.871 0.836 -2 Cr(OH)₃ -1.381 0.786 -1.250 -4 BRUCITE -5.267 -2.263 -3.766 -4 PERICLASE -10.006 -7.002 -8.506 -9 Mg(OH)₂ (active) -7.217 -4.213 -5.716 -6 LIME -20.817 -16.575 -15.751 -16 PORTLANDITE -10.923 -6.681 -5.856 -6 Ba(OH)₂.8H₂O -16.329 -11.791 -9.204 -9 As₂O₅ -36.677 -40.504 -47.358 -55 Al₂O₃ 1.697 0.088 -2.440 -6 HEMATITE 10.245 11.020 7.558 6 MAGHEMITE 2.441 3.216 -0.246 -0 LEPIDOCROCITE 3.042 3.430 1.699 1 Cr₂O₃ 2.271 6.603 2.531 -3	-2.362 -4.447 -4.518 -9.257 -6.468 -16.666 -6.771 -9.246 -55.190
Cr(OH) ₃ -1.381 0.786 -1.250 -4 BRUCITE -5.267 -2.263 -3.766 -4 PERICLASE -10.006 -7.002 -8.506 -9 Mg(OH) ₂ (active) -7.217 -4.213 -5.716 -6 LIME -20.817 -16.575 -15.751 -16 PORTLANDITE -10.923 -6.681 -5.856 -6 Ba(OH) ₂ .8H ₂ O -16.329 -11.791 -9.204 -9 As ₂ O ₅ -36.677 -40.504 -47.358 -55 Al ₂ O ₃ 1.697 0.088 -2.440 -6 HEMATITE 10.245 11.020 7.558 6 MAGHEMITE 2.441 3.216 -0.246 -0 LEPIDOCROCITE 3.042 3.430 1.699 1. Cr ₂ O ₃ 2.271 6.603 2.531 -3	-4.447 -4.518 -9.257 -6.468 -16.666 -6.771 -9.246 -55.190
BRUCITE -5.267 -2.263 -3.766 -4 PERICLASE -10.006 -7.002 -8.506 -9 Mg(OH) ₂ (active) -7.217 -4.213 -5.716 -6 LIME -20.817 -16.575 -15.751 -16 PORTLANDITE -10.923 -6.681 -5.856 -6 Ba(OH) ₂ .8H ₂ O -16.329 -11.791 -9.204 -9 As ₂ O ₅ -36.677 -40.504 -47.358 -55 Al ₂ O ₃ 1.697 0.088 -2.440 -6 HEMATITE 10.245 11.020 7.558 6 MAGHEMITE 2.441 3.216 -0.246 -0 LEPIDOCROCITE 3.042 3.430 1.699 1 Cr ₂ O ₃ 2.271 6.603 2.531 -3	-4.518 -9.257 -6.468 -16.666 -6.771 -9.246 -55.190
PERICLASE -10.006 -7.002 -8.506 -9 Mg(OH) ₂ (active) -7.217 -4.213 -5.716 -6 LIME -20.817 -16.575 -15.751 -16 PORTLANDITE -10.923 -6.681 -5.856 -6 Ba(OH) ₂ .8H ₂ O -16.329 -11.791 -9.204 -9 As ₂ O ₅ -36.677 -40.504 -47.358 -55 Al ₂ O ₃ 1.697 0.088 -2.440 -6 HEMATITE 10.245 11.020 7.558 6 MAGHEMITE 2.441 3.216 -0.246 -0 LEPIDOCROCITE 3.042 3.430 1.699 1. Cr ₂ O ₃ 2.271 6.603 2.531 -3	-9.257 -6.468 -16.666 -6.771 -9.246 -55.190
Mg(OH) ₂ (active) -7.217 -4.213 -5.716 -6 LIME -20.817 -16.575 -15.751 -16 PORTLANDITE -10.923 -6.681 -5.856 -6 Ba(OH) ₂ .8H ₂ O -16.329 -11.791 -9.204 -9 As ₂ O ₅ -36.677 -40.504 -47.358 -5 Al ₂ O ₃ 1.697 0.088 -2.440 -6 HEMATITE 10.245 11.020 7.558 6 MAGHEMITE 2.441 3.216 -0.246 -0 LEPIDOCROCITE 3.042 3.430 1.699 1. Cr ₂ O ₃ 2.271 6.603 2.531 -3	-6.468 -16.666 -6.771 -9.246 -55.190
LIME -20.817 -16.575 -15.751 -16 PORTLANDITE -10.923 -6.681 -5.856 -6 Ba(OH) ₂ .8H ₂ O -16.329 -11.791 -9.204 -9 As ₂ O ₅ -36.677 -40.504 -47.358 -55 Al ₂ O ₃ 1.697 0.088 -2.440 -6 HEMATITE 10.245 11.020 7.558 6 MAGHEMITE 2.441 3.216 -0.246 -0 LEPIDOCROCITE 3.042 3.430 1.699 1. Cr ₂ O ₃ 2.271 6.603 2.531 -3	-16.666 -6.771 -9.246 -55.190
PORTLANDITE -10.923 -6.681 -5.856 -6 Ba(OH) ₂ .8H ₂ O -16.329 -11.791 -9.204 -9 As ₂ O ₅ -36.677 -40.504 -47.358 -5 Al ₂ O ₃ 1.697 0.088 -2.440 -6 HEMATITE 10.245 11.020 7.558 6 MAGHEMITE 2.441 3.216 -0.246 -0 LEPIDOCROCITE 3.042 3.430 1.699 1. Cr ₂ O ₃ 2.271 6.603 2.531 -3	-6.771 -9.246 -55.190
Ba(OH) ₂ .8H ₂ O -16.329 -11.791 -9.204 -9 As ₂ O ₅ -36.677 -40.504 -47.358 -55 Al ₂ O ₃ 1.697 0.088 -2.440 -6 HEMATITE 10.245 11.020 7.558 6 MAGHEMITE 2.441 3.216 -0.246 -0 LEPIDOCROCITE 3.042 3.430 1.699 1. Cr ₂ O ₃ 2.271 6.603 2.531 -3	-9.246 -55.190
As ₂ O ₅ -36.677 -40.504 -47.358 -55 Al ₂ O ₃ 1.697 0.088 -2.440 -6 HEMATITE 10.245 11.020 7.558 6 MAGHEMITE 2.441 3.216 -0.246 -0 LEPIDOCROCITE 3.042 3.430 1.699 1. Cr ₂ O ₃ 2.271 6.603 2.531 -3	-55.190
Al ₂ O ₃ 1.697 0.088 -2.440 -6 HEMATITE 10.245 11.020 7.558 6. MAGHEMITE 2.441 3.216 -0.246 -0 LEPIDOCROCITE 3.042 3.430 1.699 1. Cr ₂ O ₃ 2.271 6.603 2.531 -3	
HEMATITE 10.245 11.020 7.558 6. MAGHEMITE 2.441 3.216 -0.246 -0 LEPIDOCROCITE 3.042 3.430 1.699 1. Cr ₂ O ₃ 2.271 6.603 2.531 -3	-6 670
MAGHEMITE 2.441 3.216 -0.246 -0 LEPIDOCROCITE 3.042 3.430 1.699 1. Cr ₂ O ₃ 2.271 6.603 2.531 -3	5.070
LEPIDOCROCITE 3.042 3.430 1.699 1. Cr ₂ O ₃ 2.271 6.603 2.531 -3	6.864
LEPIDOCROCITE 3.042 3.430 1.699 1. Cr ₂ O ₃ 2.271 6.603 2.531 -3	-0.940
	1.352
SPINEL -3.920 -2.526 -6.557 -1	-3.865
	-11.538
MAGNESIOFERRITE 3.545 7.324 2.358 0.	0.913
NATRON -10.646 -6.477 -6.182 -9	-9.110
CUPRIC FERRITE 9.024 11.797 8.061 5.	5.500
$MgCr_2O_4$ -4.709 2.627 -2.949 -10	-10.097
	-28.410
Zn ₂ (OH) ₃ CI -10.992 -6.671 -8.993 -13	-13.623
Zn ₅ (OH) ₈ Cl ₂ -23.691 -11.780 -16.360 -27	-27.197
CdCl ₂ -11.245 -11.634 -16.350 -19	-19.611
CdCl ₂ .H ₂ O -10.212 -10.600 -15.316 -18	-18.577
	-18.358
	-9.044
	-29.741
	-10.070
	1.334
· /	-62.515
	-10.752
	-3.481
	-3.222
5. 2 1 50 1 50	
OTAVITE -4.305 -0.261 -0.074 -0	-0.391 -4.105

Solid/Mineral C-1 C-2 C-3 pH 6.74 pH 8.89 pH 11.13 AZURITE -7.834 -1.842 -2.660 ARTINITE -8.096 -2.088 -5.092 HYDROMAGNESITE -19.939 -4.920 -12.434 MAGNESITE -2.609 0.394 -1.109 NESQUEHONITE -5.403 -2.398 -3.900 ARAGONITE -1.429 2.813 3.637	C-4 pH 12.55 -8.262 -6.595 -16.191 -1.861 -4.651 2.722 2.861
AZURITE -7.834 -1.842 -2.660 ARTINITE -8.096 -2.088 -5.092 HYDROMAGNESITE -19.939 -4.920 -12.434 MAGNESITE -2.609 0.394 -1.109 NESQUEHONITE -5.403 -2.398 -3.900	-8.262 -6.595 -16.191 -1.861 -4.651 2.722
ARTINITE -8.096 -2.088 -5.092 HYDROMAGNESITE -19.939 -4.920 -12.434 MAGNESITE -2.609 0.394 -1.109 NESQUEHONITE -5.403 -2.398 -3.900	-6.595 -16.191 -1.861 -4.651 2.722
HYDROMAGNESITE -19.939 -4.920 -12.434 MAGNESITE -2.609 0.394 -1.109 NESQUEHONITE -5.403 -2.398 -3.900	-16.191 -1.861 -4.651 2.722
MAGNESITE -2.609 0.394 -1.109 NESQUEHONITE -5.403 -2.398 -3.900	-1.861 -4.651 2.722
NESQUEHONITE -5.403 -2.398 -3.900	-4.651 2.722
ΔRAGONITE -1 /20 2 242 2 227	
711/1001VIIL -1.423 2.013 3.03/	2.861
CALCITE -1.290 2.952 3.776	
DOLOMITE (disordered) -2.744 4.501 3.822	2.156
DOLOMITE (disordered) -3.294 3.951 3.272 HUNTITE -10.004 3.248 -0.438	1.606 -3.608
STRONTIANITE -2.905 1.382 2.951	3.030
WITHERITE -4.999 -0.466 2.116	2.072
THERMONATRITE -12.581 -8.417 -8.127	-11.056
AIOHSO ₄ -2.465 -7.496 -13.301	-18.484
Al ₄ (OH) ₁₀ SO ₄ 3.623 -3.820 -13.414	-24.941
Zn ₂ (OH) ₂ SO ₄ -11.047 -8.735 -13.148 Zn ₄ (OH) ₆ SO ₄ -19.125 -10.276 -14.559	-19.374 -23.942
$Zn_3O(SO_4)_2$ -32.416 -31.063 -39.953	-50.827
ZINCOSITE -13.887 -14.845 -19.322	-23.969
ZnSO ₄ .H ₂ O -9.321 -10.278 -14.754	-19.402
BIANCHITE -8.201 -9.156 -13.629	-18.276
GOSLARITE -7.956 -8.910 -13.383	-18.030
Cd ₃ (OH) ₄ SO ₄ -22.905 -14.997 -18.978 Cd ₃ OH ₂ (SO ₄) ₂ -23.423 -19.742 -28.265	-22.998 -35.353
Cd ₄ (OH) ₆ SO ₄ -23.404 -11.452 -15.246	-19.582
CdSO ₄ -10.855 -11.037 -15.391	-18.777
CdSO ₄ .H ₂ O -9.302 -9.484 -13.838	-17.224
CdSO ₄ .2.67H ₂ O -9.158 -9.338 -13.692	-17.077
ANTLERITE -6.605 -4.838 -10.196	-18.867
BROCHANTITE -6.855 -3.090 -8.721	-19.259
LANGITE -9.123 -5.358 -10.988 CuOCuSO ₄ -14.302 -14.534 -19.621	-21.526 -26.425
CuSO ₄ -13.124 -15.353 -20.167	-25.103
CHALCANTHITE -7.551 -9.778 -14.589	-19.524
Fe ₂ (SO ₄) ₃ -36.548 -48.450 -65.536	-75.437
H-JAROSITE -7.406 -14.692 -28.966	-36.144
Na-JAROSITE -3.451 -8.656 -22.786	-31.429
EPSOMITE -2.675 -3.894 -9.935 ANHYDRITE -0.128 -0.112 -3.828	-13.754 -7.812
GYPSUM 0.120 0.137 -3.579	-7.563
CELESTITE -0.278 -0.216 -3.188	-6.179
BARITE 1.688 1.996 0.036	-3.076
MIRABILITE -5.565 -5.622 -9.869	-15.865
THENARDITE -6.986 -7.049 -11.301	-17.299
CuSeO ₃ .2H ₂ O -6.859 -8.788 -13.092 Fe ₂ (SeO ₃) ₃ .2H ₂ O -8.141 -19.146 -34.704	-18.831 -47.012
Fe ₂ (OH) ₄ SeO ₃ -5.260 -8.411 -15.905	-20.470
MgSeO ₃ .6H ₂ O -4.016 -4.937 -10.469	-15.091
CaSeO ₃ .2H ₂ O -3.465 -3.149 -6.356	-11.142
SrSeO ₃ -5.358 -4.998 -7.461	-11.254
BaSeO ₃ -6.282 -5.676 -7.127	-11.042
Na ₂ SeO ₃ .5H ₂ O -13.132 -12.894 -16.634 Zn ₃ (PO ₄) ₂ .4H ₂ O -10.560 -9.802 -16.685	-23.434 -28.415
Cd ₃ (PO ₄) ₂ -16.584 -13.500 -20.019	-27.964
Cu ₃ (PO ₄) ₂ -9.806 -12.863 -20.759	-33.356
Cu ₃ (PO ₄) ₂ .3H ₂ O -11.540 -14.596 -22.490	-35.086
STRENGITE -1.795 -5.931 -11.200	-15.044
Mg ₃ (PO ₄) ₂ -7.196 -7.236 -18.823	-28.073
MgHPO ₄ .3H ₂ O -2.857 -4.377 -9.417 HYDROXYLAPATITE 5.925 13.562 7.070	-13.665 -7.999
CaHPO ₄ .2H ₂ O -1.732 -2.014 -4.726	-9.138
CaHPO ₄ -1.449 -1.732 -4.445	-8.858
Ca ₃ (PO ₄) ₂ (beta) -0.645 3.032 -1.571	-11.312
Ca ₄ H(PO ₄) ₃ .3H ₂ O -3.214 0.182 -7.133	-21.286
SrHPO ₄ -3.839 -4.076 -6.046	-9.464
BaHPO ₄ -4.753 -4.745 -5.701	-9.242 22.551
AIAsO ₄ .2H ₂ O -9.113 -11.831 -16.520 Zn ₃ (AsO ₄) ₂ .2.5H ₂ O -24.388 -18.408 -25.068	-22.551 -37.636
Cu ₃ (AsO ₄₎₂ .2H ₂ O -17.518 -15.352 -23.023	-36.457
FeAsO _{4.2} H ₂ O -10.975 -12.499 -17.657	-21.919
Ca ₃ (AsO ₄) ₂ .4H ₂ O -16.631 -7.729 -12.107	-22.684
Ba ₃ (AsO ₄) ₂ 3.173 12.946 13.837	5.875

Table H-14. Saturation indices for all minerals calculated using MINTEQA2: Columbia-Lawson.

1 able 11-14. Salu	nation in	Saturatio		iais caic
Solid/Mineral	CL-1	CL-2	CL-3	CL-4
30110/Willieral	pH 5.68	pH 8.22	pH 9.66	pH 11.81
CoNoAoO 75H O	-15.419	-8.279	-8.123	-13.953
CaNaAsO _{4.} 7.5H ₂ O				
Ca ₅ (AsO ₄) ₃ OH	-37.056	-12.924	-12.362 -15.224	-27.71
Ca ₄ (OH) ₂ (AsO ₄) ₂ :4H ₂ O	-36.241	-16.863		-25.94
Mg ₃ (AsO4) ₂	-25.572	-11.405	-18.016	-32.856
FeAsO ₄	-13.599	-11.091	-14.983	-20.641
Cd ₃ (AsO ₄) ₂	-29.176	-18.103	-22.667	-32.188
Cu ₃ (AsO ₄) ₂	-25.062	-13.464	-18.309	-25.050
$Al_2(SeO_3)_3$	-7.271	-20.269	-27.100	-43.938
CaSeO ₃	-2.933	-1.725	-2.056	-7.291
CaSeO ₃ :H ₂ O	-3.744	-2.536	-2.866	-8.101
CdSeO ₃	-7.462	-7.378	-9.144	-14.225
CuSeO ₃	-7.290	-7.031	-8.891	-13.045
Fe ₂ (SeO ₃) ₃	-12.978	-18.782	-27.299	-44.337
Fe ₂ (SeO ₃) ₃ .6H ₂ O	-40.661	-46.464	-54.980	-72.018
MgSeO ₃	-3.474	-2.358	-4.806	-11.661
Na ₂ SeO ₃	-10.753	-9.712	-9.477	-16.390
ZnSeO ₃	-3.950	-5.922	-7.694	-13.056
ZnSeO ₃ .H ₂ O	-6.510	-8.483	-10.254	-15.616
SeO ₂	-11.879	-15.604	-17.830	-22.339
AI(OH) ₃ (am)	-0.440	-1.350	-1.426	-3.082
BOEHMITE	1.783	0.872	0.796	-0.860
DIASPORE	3.488	2.577	2.501	0.845
GIBBSITE	2.069	1.159	1.083	-0.573
Zn(OH) ₂ (am)	-6.530	-4.777	-4.322	-5.176
Zn(OH) ₂ (alli)	-6.256	-4.777	-4.048	-4.902
Zn(OH) ₂ (beta)	-5.810	-4.057	-3.602	-4.456
Zn(OH) ₂ (gamma)	-5.790	-4.037	-3.582	-4.436
Zn(OH) ₂ (epsilon)	-5.590	-3.837	-3.382	-4.236
ZnO (active)	-5.244	-3.491	-3.037	-3.890
ZINCITE	-5.389	-3.637	-3.182	-4.036
Cd(OH) ₂ (am)	-9.878	-6.068	-5.608	-6.180
Cd(OH) ₂	-9.792	-5.982	-5.522	-6.094
MONTEPONITE	-11.251	-7.441	-6.981	-7.554
Cu(OH) ₂	-4.231	-0.246	0.121	0.475
TENORITE	-3.200	0.784	1.151	1.505
FERRIHYDRITE	-0.239	2.447	1.528	-0.228
GOETHITE	2.461	5.148	4.228	2.472
Cr(OH) ₃ (am)	-1.554	2.677	2.700	0.532
Cr(OH) ₃	-3.640	0.591	0.615	-1.553
BRUCITE	-7.724	-2.883	-3.105	-5.450
PERICLASE	-12.463	-7.623	-7.845	-10.190
Mg(OH) ₂ (active)	-9.674	-4.833	-5.055	-7.400
LIME	-23.128	-18.195	-16.299	-17.026
PORTLANDITE	-13.233	-8.300	-6.404	-7.131
Ba(OH) ₂ .8H ₂ O	-18.869	-13.750	-11.066	-11.185
As ₂ O ₅	-39.330	-39.685	-45.630	-53.433
Al ₂ O ₃	1.070	-0.752	-0.905	-4.217
HEMATITE	7.323	12.695	10.856	7.344
MAGHEMITE	-0.481	4.891	3.052	-0.460
LEPIDOCROCITE	1.581	4.268	3.348	1.592
Cr ₂ O ₃	-2.249	6.212	6.258	1.922
SPINEL	-7.005	-3.986	-4.361	-10.018
MAGNESIOFERRITE	-1.834	8.379	6.317	0.460
NATRON	-14.450	-9.681	-7.218	-9.622
CUPRIC FERRITE	4.361	13.718	12.244	9.087
MgCr ₂ O ₄	-11.686	1.615	1.439	-5.243
ZnCl2				
	-17.930	-21.573 10.007	-24.333 11.605	-29.791
Zn ₂ (OH) ₃ Cl	-11.715	-10.907	-11.605	-15.614
Zn ₅ (OH) ₈ Cl ₂	-25.604	-22.235	-23.176	-32.048
CdCl ₂	-12.313	-13.899	-16.654	-21.831
CdCl ₂ .H ₂ O	-11.280	-12.865	-15.619	-20.796
CdCl ₂ .2.5H ₂ O	-11.061	-12.646	-15.400	-20.576
CdOHCI	-8.097	-6.985	-8.133	-11.007
MELANOTHALLITE	-18.638	-20.049	-22.897	-27.147
ATACAMITE	-6.916	-1.645	-2.519	-4.112
Fe(OH) _{2,7} Cl _{0,3}	3.468	5.345	3.944	1.497
CrCl ₃	-42.655	-46.517	-51.316	-60.391
HALITE	-7.069	-7.384	-7.760	-11.265
SMITHSONITE	-5.703	-3.950	-3.495	-4.349
ZnCO _{3.} H ₂ O	-5.443	-3.690	-3.236	-4.089
OTAVITE	-5.794	-1.985	-1.525	-2.098
0.00	-5.703	-1.719	-1.352	-0.998
CuCO ₃	-3.703	1.7 13	1.002	

ted using MINTEQA2: Columbia-Lawson.				
	<u> </u>	Saturatio		- · ·
Solid/Mineral	CL-1	CL-2	CL-3	CL-4
AZURITE	pH 5.68	pH 8.22	pH 9.66	pH 11.81
ARTINITE	-13.057 -13.008	-1.104 -3.326	-0.004 -3.769	1.059 -8.460
HYDROMAGNESITE	-32.222	-8.018	-9.127	-20.854
MAGNESITE	-5.067	-0.226	-0.448	-2.793
NESQUEHONITE	-7.858	-3.017	-3.238	-5.584
ARAGONITE	-3.740	1.193	3.089	2.362
CALCITE	-3.601	1.332	3.228	2.501
DOLOMITE (ordered)	-7.512	2.261	3.935	0.863
DOLOMITE (disordered)	-8.062	1.711	3.385	0.313
HUNTITE	-19.688	-0.233	0.997	-6.766
STRONTIANITE	-5.097	-0.159	2.045	1.658
WITHERITE THERMONATRITE	-7.548 -16.393	-2.430	0.252 -9.165	0.132
AIOHSO ₄	-1.069	-11.627 -7.476	-9.638	-11.570 -15.985
Al ₄ (OH) ₁₀ SO ₄	4.081	-5.057	-7.447	-18.761
Zn ₂ (OH ₎₂ SO ₄	-10.272	-12.262	-13.438	-19.837
Zn ₄ (OH) ₆ SO ₄	-19.283	-17.768	-18.034	-26.140
$Zn_3O(SO_4)_2$	-30.400	-36.134	-38.941	-50.885
ZINCOSITE	-12.645	-16.389	-18.019	-23.564
ZnSO ₄ .H ₂ O	-8.078	-11.821	-13.452	-18.997
BIANCHITE	-6.954	-10.696	-12.325	-17.870
GOSLARITE	-6.708	-10.450	-12.079	-17.624
Cd ₃ (OH) ₄ SO ₄	-25.663	-19.731	-20.435	-26.844
Cd ₃ OH ₂ (SO ₄) ₂	-24.473	-24.037	-26.827	-37.927
Cd ₄ (OH) ₆ SO ₄ CdSO ₄	-27.651 -10.635	-17.909 -12.322	-18.153 -13.947	-25.135 -19.211
CdSO ₄ .H ₂ O	-9.082	-12.322	-13.947	-19.211
CdSO ₄ .2.67H ₂ O	-8.936	-10.703	-12.247	-17.510
ANTLERITE	-10.117	-3.660	-4.645	-8.273
BROCHANTITE	-12.108	-1.666	-2.284	-5.558
LANGITE	-14.375	-3.933	-4.551	-7.825
CuOCuSO ₄	-16.075	-13.603	-14.955	-18.938
CuSO ₄	-13.156	-14.668	-16.386	-20.723
CHALCANTHITE	-7.579	-9.090	-10.807	-15.144
Fe ₂ (SO ₄) ₃	-34.341	-45.458	-53.553	-71.138
H-JAROSITE	-8.365	-11.298	-18.227	-32.877
Na-JAROSITE EPSOMITE	-6.318 -3.417	-6.869 -4.071	-12.567 6.377	-28.419 -13.413
ANHYDRITE	-0.729	-1.292	-6.377 -1.481	-6.900
GYPSUM	-0.480	-1.043	-1.232	-6.650
CELESTITE	-0.760	-1.318	-1.199	-6.277
BARITE	0.849	0.471	1.068	-3.743
MIRABILITE	-7.660	-8.388	-8.010	-15.105
THENARDITE	-9.090	-9.820	-9.444	-16.540
CuSeO ₃ .2H ₂ O	-7.823	-7.564	-9.423	-13.577
Fe ₂ (SeO ₃) ₃ .2H ₂ O	-8.733	-14.536	-23.053	-40.091
Fe ₂ (OH) ₄ SeO ₃	-7.404	-5.757	-9.822	-17.842
MgSeO ₃ .6H ₂ O CaSeO ₃ .2H ₂ O	-5.693 -4.998	-4.576 2.700	-7.023	-13.876 -9.355
SrSeO ₃	-6.774	-3.790 -5.561	-4.120 -5.584	-10.479
BaSeO ₃	-8.055	-6.662	-6.206	-10.835
Na ₂ SeO ₃ .5H ₂ O	-16.166	-15.123	-14.887	-21.800
Zn ₃ (PO ₄) ₂ .4H ₂ O	-8.954	-11.221	-15.515	-25.299
Cd ₃ (PO ₄) ₂	-18.047	-14.146	-18.424	-27.365
Cu ₃ (PO ₄) ₂	-12.024	-7.597	-12.155	-18.316
Cu ₃ (PO ₄) ₂ .3H ₂ O	-13.755	-9.328	-13.886	-20.046
STRENGITE	-1.751	-2.828	-6.576	-11.944
Mg ₃ (PO ₄) ₂	-11.564	-4.568	-10.892	-25.152
MgHPO ₄ .3H ₂ O	-3.809	-2.731	-5.781	-11.738
HYDROXYLAPATITE CaHPO ₄ .2H ₂ O	-1.118	12.257	13.248	-1.221
CaHPO ₄ .2H ₂ O	-2.538 -2.257	-1.367 -1.087	-2.300 -2.020	-6.639 -6.359
Ca ₃ (PO ₄) ₂ (beta)	-4.571	2.701	2.730	-6.674
Ca ₄ H(PO ₄) ₃ .3H ₂ O	-7.945	0.499	-0.405	-14.148
SrHPO ₄	-4.528	-3.353	-3.978	-7.976
BaHPO ₄	-5.799	-4.444	-4.591	-8.322
AIAsO ₄ .2H ₂ O	-10.752	-11.840	-14.888	-20.446
Zn ₃ (AsO ₄) ₂ .2.5H ₂ O	-28.442	-23.538	-28.118	-38.483
Cu ₃ (AsO ₄) ₂ .2H ₂ O	-25.393	-13.795	-18.639	-25.380
FeAsO ₄ .2H ₂ O	-13.760	-11.251	-15.143	-20.801
Ca ₃ (AsO ₄) ₂ .4H ₂ O	-26.212 7.125	-11.767 7.973	-12.024 9.975	-22.007
Ba ₃ (AsO ₄) ₂	-7.125	7.873	J.J13	1.812

Table H-15. Saturation indices for all minerals calculated using MINTEQA2: Columbia-Kamm.

Cas(ASQ-1):DH	rable H-15. Salu	ration in			i alo oale
CalNaASQ-7,5H ₂ O -15.990 -8.840 -8.281 -14.0 Ca ₃ (ASQ ₃) ₃ OH -39.161 -15.086 -13.155 -25.02 Ca ₃ (ASQ ₃) ₃ OH -39.161 -15.086 -13.155 -25.02 Ca ₃ (ASQ ₃) ₂ -26.787 -12.536 -20.007 -33.2 -25.640 -15.640 -25.7 Mg ₃ (ASQ ₃) ₂ -26.787 -12.536 -20.007 -33.2 -25.640 -13.562 -10.179 -15.740 -22.2 -25.620 -13.394 -29.661 -25.620 -23.372 -32.5 -27.8 -25.620 -13.394 -29.661 -45.4 -25.620 -23.372 -32.5 -27.8 -25.620 -3.153 -1.732 -2.535 -7.60 -26.690 -17.342 -29.664 -45.4 -25.620 -3.153 -1.732 -2.535 -7.60 -26.690 -7.286 -6.622 -9.904 -44.3 -43.600 -7.286 -6.622 -9.904 -44.3 -7.286 -6.622 -9.904 -44.3 -7.286 -6.622 -9.904 -44.3 -7.286 -6.622 -9.904 -44.3 -7.286 -6.622 -9.904 -44.3 -7.286 -6.622 -9.904 -44.3 -7.286 -6.622 -9.904 -44.3 -7.286 -6.622 -9.904 -44.3 -7.286 -6.622 -9.904 -44.3 -7.286 -6.622 -9.904 -44.3 -7.286 -6.622 -9.904 -44.3 -7.286 -6.622 -9.904 -44.3 -7.286 -6.622 -9.904 -44.3 -7.286 -6.622 -9.904 -44.3 -7.286	0 - 1: -1/04: 1	01/ 4			01/ 4
Cablasour, 7.5H ₂ O -15,980 -8,840 -8,281 -14.0 Ca ₈ (ASQa) ₂ OH -39,161 -15,086 -13,155 -27.5 Ca ₈ (CH) ₂ (ASQa) ₂ :4H ₂ O -37,99 -18,832 -15,604 -20,007 -33.2 FeASQa -13,562 -10,179 -15,740 -22,28 -20,007 -33.2 Cul ₃ (ASQa) ₂ -30,371 -19,186 -23,872 -32.5 -32.5 Cul ₃ (ASQa) ₂ -25,620 -13,394 -20,513 -27.8 -34,(SeQa) ₃ -22,562 -13,394 -20,513 -27.8 -28,644 -28,42 -33,455 -8.4 -22,562 -33,454 -8.4 -22,562 -33,434 -8.4 -29,664 -28,28 -33,45 -8.4 -22,586 -6822 -9,904 -14,34 -48,44 -8.4 -8.4 -8.6 -22,9904 -14,34 -8.6 -22,9904 -14,34 -8.6 -12,9904 -14,34 -14,34 -14,44 -8.6 -14,66 -14,66 -14,66 -14,66 -14,66 -14,	Solid/Mineral				
Ca ₈ (ASO ₂)-OH -39.161 -15.086 -13.155 -27.5 Ca ₄ (OH) ₂ (ASO ₂) ₂ +l ² Q -37.99 -18.832 -15.604 -25.7 Mg ₃ (ASO ⁴) ₂ -26.787 -12.536 -20.007 -35.7 FeASO ₄ -13.562 -10.179 -15.740 -22.2 Cd ₃ (ASO ₂) ₂ -30.371 -19.186 -23.872 -32.5 Cd ₃ (ASO ₂) ₂ -50.99 -17.342 -29.664 -45.4 Al ₂ (SeO ₃) -6.699 -17.342 -29.664 -45.4 CaSeO ₃ -3.153 -17.7322 -25.35 -76.6 CaSeO ₃ -7.670 -7.352 -9.823 -14.7 CuSeO ₂ -7.286 -6.622 -9.904 +14.8 CuSeO ₃ -12.333 -15.799 -29.648 -48.6 Fe ₂ (SeO ₃) ₃ -12.333 -15.799 -29.648 -48.6 Fe ₂ (SeO ₃) ₃ -13.689 -2.349 -5.749 +12.0 Na ₂ SeO ₃ -10.863 -9.663 -9.668 <td< th=""><th></th><th></th><th></th><th></th><th>pH 11.86</th></td<>					pH 11.86
Ca ₄ (OH) ₂ (ASO ₄) ₂ : 4H ₂ O -37.99 -18.832 -15.604 -25.77 Mg ₃ (ASO ₄) ₂ -26.787 -12.536 -20.007 -33.22 FoASO ₄ -13.562 -10.179 -15.740 -23.872 -32.25 Cd ₃ (ASO ₄) ₂ -25.620 -13.394 -20.513 -27.8 A ₂ (SeO ₃) -6.699 -17.342 -29.664 -28.872 -22.535 CaSeO ₂ :H ₂ O -3.153 -1.732 -2.535 -7.66 CaSeO ₂ :H ₂ O -3.964 -2.542 -3.345 -8.46 CaSeO ₂ :H ₂ O -7.286 -6.622 -9.904 -14.3 Fe ₂ (SeO ₃) -12.333 -15.799 -29.648 -48.6 Fe ₂ (SeO ₂) ₃ :H ₂ O -40.017 -43.482 -57.329 -76.3 Mg ₂ SeO ₃ -3.689 -2.349 -5.749 -12.1 Ma ₂ SeO ₃ -4.889 -2.349 -5.749 -12.1 Ma ₂ SeO ₃ -4.684 -6.345 -8.395 -12.0 ZnSeO ₂ -11.581			-8.840	-8.281	-14.012
Mgs(AsO4)2 -26.787 -12.536 -20.007 -33.2 FASO4 -13.562 -10.179 -15.740 -22.2 Cdg(AsO4)2 -30.371 -19.186 -22.872 -32	Ca ₅ (AsO ₄) ₃ OH	-39.161	-15.086	-13.155	-27.558
FeASO ₄	Ca ₄ (OH) ₂ (AsO ₄) ₂ :4H ₂ O	-37.99	-18.832	-15.604	-25.762
FeASO ₄	Mg ₃ (AsO4) ₂	-26.787	-12.536	-20.007	-33.223
Cd₃(ASO₂)₂ -30.371 -19.186 -23.872 -32.5 Cu₃(ASO₂)₂ -25.620 -13.394 -20.513 -27.8 Al₂(SeO₃)₂ -6.699 -17.342 -25.535 -7.65 CaSeO₃ -3.153 -1.732 -2.535 -7.65 CaSeO₃ -3.964 -2.542 -3.345 -8.46 CaSeO₃ -7.286 -6.622 -9.904 -14.3 Fe₂(SeO₃)₃ -12.333 -15.799 -29.648 -48.6 Fe₂(SeO₃)₃ -10.363 -15.799 -29.648 -48.6 Fe₂(SeO₃)₃ -10.863 -9.663 -9.668 -16.8 TaSeO₃ -10.863 -9.663 -9.686 -16.8 AlgSeO₃ -10.863 -9.663 -9.686 -16.8 ZnSeO₃-H₂O -4.484 -8.906 -10.956 -14.6 SeO₂ -11.581 -14.821 -18.539 -22.8 Al(OH)₃ (am) -0.601 -1.062 -1.654 -3.3 Al(OH)₂ -1.062					-22.272
Cu ₃ (AsO ₂) ₂ -25.620 -13.394 -20.513 -27.8 Al ₂ (SeO ₃) -6.699 -17.342 -29.664 -45.4 CaSeO ₃ -3.153 -1.732 -2.535 -7.670 CaSeO ₃ :H ₂ O -3.964 -2.542 -3.345 -8.46 CdSeO ₃ -7.670 -7.352 -9.823 -14.7 CuSeO ₃ -7.286 -6.622 -9.904 -14.8 Fe ₂ (SeO ₃) ₃ -12.333 -15.799 -29.648 -48.6 Fe ₂ (SeO ₃) ₃ -12.033 -15.799 -29.648 -48.6 Fe ₂ (SeO ₃) ₄ -40.017 -43.482 -57.329 -76.3 MgSeO ₃ -3.689 -2.349 -5.749 -12.0 Na ₂ SeO ₃ -10.863 -9.663 -9.668 -16.8 ZnSeO ₃ -4.484 -6.345 -8.395 -12.0 SeO ₂ -11.581 -14.821 -18.533 -22.8 SeO ₂ -11.581 -14.821 -18.533 -23.8 <t< td=""><td></td><td></td><td></td><td></td><td></td></t<>					
Al ₂ (SO ₂) ₃ -6.699 -17.342 -29.664 -45.45 CaSeO ₃ (H ₂ O) -3.153 -1.732 -2.535 -7.66 CaSeO ₃ (H ₂ O) -3.964 -2.542 -3.345 -8.46 CdSeO ₃ -7.670 -7.352 -9.823 -14.7 CuSeO ₃ -7.286 -6.622 -9.904 -14.8 Fe ₂ (SeO ₃) ₃ -12.333 115.799 -29.648 -48.6 Fe ₂ (SeO ₃) ₃ 6H ₂ O -40.017 -43.482 -57.329 -76.3 MgSeO ₃ -3.689 -2.349 -57.749 -12.1 XapSeO ₃ -10.863 -9.668 -10.956 -14.65 XapSeO ₃ -10.863 -9.669 -10.956 -14.65 SeO ₂ -11.581 -14.821 -16.04 -18.90 -10.956 -14.6 AL(OH) ₃ (am) -0.601 -1.062 -1.654 -3.14 -3.14 DIASPORE 3.327 2.865 2.273 0.78 GIBBSITE 1.908 1.447					
CaSeO₃ -3.153 -1.732 -2.535 -7.68 CaSeO₃·H₂O -3.964 -2.542 -3.345 -8.46 CdSeO₃ -7.670 -7.352 -9.823 -14.7 CuSeO₃ -7.286 -6.622 -9.904 -14.3 Fe₂(SeO₃)₃ -12.333 -15.799 -29.648 -88.6 Fe₂(SeO₃)₃ -13.689 -2.349 -5.749 -12.1 MgSeO₃ -3.689 -2.349 -5.749 -12.1 Na₂SeO₃ -10.863 -9.663 -9.668 -16.8 SeO₂ -11.581 -14.821 -18.533 -22.8 Al(OH)₃ (am) -0.601 -1.062 -1.654 -3.14 SeO₂ -11.581 -14.821 -18.533 -22.8 Al(OH)₃ (am) -0.601 -1.062 -1.654 -3.14 BOEHMITE 1.602 1.160 0.568 -0.93 Al(OH)₃ (am) -7.362 -5.983 -4.321 -3.77 Al(OH)₂ (am) -7.362 <t< td=""><td>Cu₃(AsO₄)₂</td><td>-25.620</td><td>-13.394</td><td>-20.513</td><td>-27.893</td></t<>	Cu ₃ (AsO ₄) ₂	-25.620	-13.394	-20.513	-27.893
CaSeO₃ H₂O -3.964 -2.542 -3.345 -8.46 CdSeO₃ -7.670 -7.352 -9.823 -14.7 CuSeO₃ -7.286 -6.622 -9.904 -14.3 Fe₂(SeO₃)₃ 6H₂O -40.017 -43.482 -57.329 -76.3 MgSeO₃ -3.689 -2.349 -57.49 -12.1 Na₂SeO₃ -10.863 -9.663 -9.668 -16.8 ZnSeO₃ -4.484 -6.345 -8.395 -12.0 SeO₂ -11.581 -14.621 -18.533 -22.8 AI(OH)₃ (am) -0.601 -1.062 -1.654 -3.14 BOEHMITE 1.622 1.160 0.568 -0.63 JIASPORE 3.327 2.865 2.273 0.78 GIBBSITE 1.908 1.447 0.855 -0.63 GIBBSITE 1.908 1.447 0.855 -0.62 Zn(OH)₂ (gama) -7.362 -5.293 -3.601 -2.93 Zn(OH)₂ (gama) -6.622 -5.243	$Al_2(SeO_3)_3$	-6.699	-17.342	-29.664	-45.483
CaSeO ₃ :H ₂ O -3.964 -2.542 -3.345 -8.46 CdSeO ₃ -7.670 -7.352 -9.823 -14.7 CuSeO ₃ -7.286 -6.622 -9.904 -14.3 Fe ₂ (SeO ₃) ₃ 6H ₂ O -40.017 -43.482 -57.329 -76.3 MgSeO ₃ -3.689 -2.349 -57.49 -12.1 Na ₂ SeO ₃ -10.863 -9.663 -9.668 -16.8 ZnSeO ₃ -4.484 -6.345 -8.395 -12.0 SeO ₂ -11.581 -14.621 -18.533 -22.8 AI(OH) ₃ (am) -0.601 -1.062 -1.654 -3.14 BOEHMITE 1.622 1.160 0.568 -0.93 JASPORE 3.327 2.865 2.273 0.78 GIBBSITE 1.908 1.447 0.855 -0.63 In(OH) ₂ (am) -7.362 -5.983 -4.321 -3.71 Zn(OH) ₂ (gesion) -6.642 -5.263 -3.601 -2.92 Zn(OH) ₂ (gesion) <td>CaSeO₃</td> <td>-3.153</td> <td>-1.732</td> <td>-2.535</td> <td>-7.652</td>	CaSeO ₃	-3.153	-1.732	-2.535	-7.652
CdSeO₃ -7.670 -7.352 -9.823 -14.7 CuSeO₃ -7.286 -6.622 -9.904 -14.3 Fe₂(SeO₃)₃ -12.333 -15.799 -29.648 -48.6 Fe₂(SeO₃)₃ -12.03 -15.799 -29.648 -48.6 MgSeO₃ -3.689 -2.349 -5.749 -12.1 Na₂SeO₃ -10.863 -9.663 -9.668 -16.8 ZnSeO₃ -10.863 -9.663 -9.668 -16.8 ZnSeO₃ -10.863 -9.660 -10.956 -14.6 SeO₂ -11.581 -14.821 -18.533 -22.8 Al(OH)₃ (am) -0.601 -1.062 -1.654 -3.14 BOEHMITE 1.622 1.160 0.568 -0.91 DIASPORE 3.327 2.865 2.273 0.78 Zn(OH)₂ (am) -7.362 -5.983 -4.321 -3.71 Zn(OH)₂ (bela) -6.622 -5.243 -3.581 -2.97 Zn(OH)₂ (bela) -6.622 <t< td=""><td></td><td></td><td></td><td></td><td></td></t<>					
CUSeO₃ -7.286 -6.622 -9.904 -14.3 Fe₂(SeO₃)₃ -12.333 -15.799 -29.648 -48.6 Fe₂(SeO₃)₃ -12.333 -15.799 -29.648 -48.6 MgSeO₃ -3.689 -2.349 -5.739 -76.3 Na₃SeO₃ -10.863 -9.683 -9.688 -16.8 ZnSeO₃ -4.484 -6.345 -8.935 -12.1 ZnSeO₃ -4.484 -6.345 -8.935 -12.1 ZnSeO₃ -4.484 -6.345 -8.935 -16.2 SeO₂ -11.581 -14.821 -18.533 -22.8 AI(OH)₃ (am) -0.601 -1.062 -1.654 -3.14 BOEHMITE 1.622 1.1602 -1.654 -3.14 ZINOH)₂ (am) -7.362 -5.883 -4.321 -3.71 Zn(OH)₂ (am) -7.362 -5.893 -4.321 -3.71 Zn(OH)₂ (pestion) -6.622 -5.243 -3.611 -2.97 Zn(OH)₂ (pestion) -6.422<					
Fe ₂ (SeO ₃) ₃ 6H ₂ O -12.333 -15.799 -29.648 -48.6 Fe ₂ (SeO ₃) ₃ 6H ₂ O -40.017 -43.482 -57.329 -76.3 MgSeO ₃ -3.689 -2.349 -5.749 -12.1 Na ₂ SeO ₃ -10.863 -9.663 -9.668 -16.8 ZnSeO ₃ H ₂ O -7.044 -8.906 -10.956 -14.6 SeO ₂ -11.581 -14.821 -18.533 -22.8 Al(OH) ₃ (am) -0.601 -1.062 -1.654 -3.14 BOEHMITE 1.622 1.160 0.568 -0.23 GIBBSITE 1.908 1.447 0.855 -0.63 Zn(OH) ₂ (am) -7.362 -5.983 -4.321 -3.71 Zn(OH) ₂ (bal) -6.642 -5.263 -3.601 -2.93 Zn(OH) ₂ (amma) -6.622 -5.243 -3.581 -2.97 Zn(OH) ₂ (amma) -6.622 -5.243 -3.581 -2.97 Zn(OH) ₂ (amma) -6.622 -5.243 -3.581 -2.97	•				
Fe ₂ (SeO ₃) ₃ 6H ₂ O -40.017 -43.482 -57.329 -76.3 MgSeO ₃ -3.689 -2.349 -5.749 -12.1 Na ₂ SeO ₃ -10.863 -9.663 -9.668 -10.956 -14.6 ZnSeO ₂ -4.484 -6.345 -8.395 -12.0 SeO ₂ -11.581 -14.821 -18.533 -22.8 AI(OH) ₃ (am) -0.601 -1.062 -1.654 -3.14 BOEHMITE 1.622 1.160 0.568 -0.91 DIASPORE 3.327 2.865 2.273 0.78 GIBSITE 1.908 1.447 0.855 -0.63 Zn(OH) ₂ (am) -7.362 -5.983 -4.321 -3.71 Zn(OH) ₂ (amm) -6.642 -5.263 -3.601 -2.92 Zn(OH) ₂ (gamma) -6.622 -5.243 3.381 -2.77 Zn(OH) ₂ (gamma) -6.622 -5.243 3.381 -2.77 Zn(OH) ₂ (gamma) -6.822 -5.043 3.381 -2.57	CuSeO ₃		-6.622	-9.904	-14.345
MgSeO ₃ -3.689 -2.349 -5.749 -12.1 Na ₂ SeO ₃ -10.863 -9.663 -9.668 -16.8 ZnSeO ₃ -4.484 -6.345 -8.395 -12.0 ZnSeO ₃ -1.4.844 -6.345 -8.395 -12.0 ZnSeO ₂ -11.581 -14.821 -18.533 -22.8 Al(OH) ₃ (am) -0.601 -1.062 -1.654 -3.14 BOEHMITE 1.622 1.160 0.568 -0.91 DIASPORE 3.327 2.865 2.273 0.78 GIBBSITE 1.908 1.447 0.855 -0.63 Zn(OH) ₂ (am) -7.362 -5.983 -4.321 -3.71 Zn(OH) ₂ (beta) -6.642 -5.263 -3.601 -2.95 Zn(OH) ₂ (gamma) -6.622 -5.243 -3.881 -2.77 Zn(OH) ₂ (gamma) -6.622 -5.433 -3.381 -2.77 Zn(OH) ₂ (gamma) -6.622 -5.433 -3.381 -2.77 Zn(OH) ₂ (am) -10.384 -6.827 -3.035 -2.43 ZlN(OH) ₂ -10.298 -6.741 -5.489 -6.07 Cd(OH) ₂ -10.298 -6.741 -5.489 -6.07 ENONITE -11.757 -8.200 -6.958 -7.55 Cd(OH) ₂ -4.525 -0.620 -0.189 -0.34 ENONITE -3.494 0.410 0.841 0.884 ERERIHYDRITE -3.364 2.763 1.408 1.02 ERERIHYDRITE -3.494 0.410 0.841 0.86 ERERIHYDRITE -3.494 0.410 0.841 0.86 ERERIHYDRITE -3.600 0.554 0.402 1.55 ERUCITE -8.237 -3.658 -3.344 -5.44 ERERIHYDRITE -3.494 0.410 0.841 0.86 ERUCITE -8.237 -3.658 -3.344 -5.47 ERRICLASE -12.976 -8.397 -8.084 -10.1 Mg(OH) ₂ (active) -11.877 -5.608 -5.294 -7.36 ERUCITE -8.237 -3.658 -3.344 -5.47 ERUCITE -7.744 -7.3327 -7.560 -7.07 ERUCITE -7.740 -7.327 -7.560 -7.07 ERUCITE -7.740 -7.327 -7.560 -7.07 ERUCIT	Fe ₂ (SeO ₃) ₃	-12.333	-15.799	-29.648	-48.657
MgSeO ₃ -3.689 -2.349 -5.749 -12.1 Na ₂ SeO ₃ -10.863 -9.663 -9.668 -16.8 ZnSeO ₃ -4.484 -6.345 -8.395 -12.0 ZnSeO ₃ -4.484 -6.345 -8.395 -12.0 ZnSeO ₂ -11.581 -14.821 -18.533 -22.8 Al(OH) ₃ (am) -0.601 -1.062 -1.654 -3.14 BOEHMITE 1.622 1.160 0.568 -0.91 DIASPORE 3.327 2.865 2.273 0.78 GIBBSITE 1.908 1.447 0.855 -0.63 Zn(OH) ₂ (am) -7.362 -5.983 -4.321 -3.71 Zn(OH) ₂ (pamma) -6.642 -5.263 -3.601 -2.95 Zn(OH) ₂ (pamma) -6.642 -5.263 -3.601 -2.95 Zn(OH) ₂ (pamma) -6.622 -5.433 -3.381 -2.77 Zn(OH) ₂ (pamma) -6.622 -5.434 -3.381 -2.77 Zn(OH) ₂ (pamma) -6.621 -4.843 -3.181 -2.57 Zn(OH) ₂ (am) -10.384 -6.827 -5.585 -6.17 Cd(OH) ₂ -10.298 -6.741 -5.499 -6.05 MONTEPONITE -11.757 -8.200 -6.958 -7.55 Cu(OH) ₂ -4.525 -0.620 -0.189 -0.34 TENORITE -3.494 0.410 0.841 0.88 FERRIHYDRITE -0.364 2.763 1.408 -1.67 GOETHITE 2.337 5.463 4.108 1.02 Cr(OH) ₃ -1.515 -2.640 2.487 0.55 Cr(OH) ₃ -1.0187 -5.608 -3.344 -5.44 PERICLASE -12.976 -8.397 -8.084 -10.1 Mg(OH) ₂ (active) -11.877 -8.290 -6.180 -7.01 Mg(OH) ₂ (active) -11.877 -8.290 -6.180 -7.01 MG(OH) ₂ (active) -1.187 -1.608 -1.6050 -10.7 As ₂ O ₅ -3.9006 -38.493 -46.904 -53.8 EPIDCOROCITE -4.577 -4.583 3.228 0.14 MAGNESIOFERITE -7.740 -1.4655 -1.0650 -10.7 As ₂ O ₅ -3.9006 -38.493 -46.904 -53.8 DA ₂ O ₃ -7.410 -7.410 -7.67 -7.66 CdCl ₂ H ₂ O -1.2121 0.767 0.774 -5.15 CdOH) ₂ Cl ₂ -2.9.993 -2	Fe ₂ (SeO ₃) ₃ 6H ₂ O	-40.017	-43.482	-57.329	-76.338
Na₂SeO₃ -10.863 -9.663 -9.668 -16.8 ZnSeO₃ -4.484 -6.345 -8.995 -12.0 ZnSeO₃,H₂O -7.044 -8.906 -10.956 -14.65 SeO₂ -11.581 -14.821 -18.533 -22.8 AI(OH)₃ (am) -0.601 -1.062 -1.654 -3.12 BOEHMITE 1.622 1.160 0.568 -0.91 DIASPORE 3.327 2.865 2.273 0.78 GIBBSITE 1.908 1.447 0.855 -0.63 Zn(OH)₂ (am) -7.362 -5.983 -4.321 -3.71 Zn(OH)₂ (beta) -6.642 -5.263 -3.601 -2.92 Zn(OH)₂ (gamma) -6.622 -5.243 -3.581 -2.97 ZnO(Ly (gemma) -6.622 -5.043 -3.811 -2.77 ZnO (active) -6.076 -4.697 -3.035 -2.4 ZnO (active) -6.022 -5.433 -3.811 -2.57 ZnO(H)₂ (gmm) -10.3					-12.136
ZnSeO₃ -4.484 -6.345 -8.395 -12.0 ZnSeO₃+p₀ -7.044 -8.906 -10.956 -14.6 SeO₂ -11.581 -14.821 -18.533 -22.8 Al(OH)₃ (am) -0.601 -1.062 -1.654 -3.14 BOEHMITE 1.622 1.160 0.568 -0.97 DIASPORE 3.327 2.2865 2.273 0.78 GIBBSITE 1.908 1.447 0.855 -0.63 Zn(OH)₂ (am) -7.362 -5.983 -4.321 -3.71 Zn(OH)₂ (am) -7.362 -5.983 -4.321 -3.71 Zn(OH)₂ (gamma) -6.622 -5.243 -3.581 -2.97 Zn(OH)₂ (gamma) -6.622 -5.243 -3.581 -2.97 Zn(OH)₂ (gamma) -6.822 -5.043 -3.381 -2.77 ZnO (active) -6.076 -4.697 -3.035 -2.45 ZlNC (active) -6.076 -4.697 -3.035 -2.45 ZhOH)₂ (active) <					
ZnSeO₂ (a) -11.581 -14.821 -18.533 -22.8 AI(OH)₃ (am) -0.601 -1.062 -1.654 -3.14 BOEHMITE 1.622 1.160 0.568 -0.99 DIASPORE 3.327 2.865 2.273 0.78 GIBBSITE 1.908 1.447 0.855 -0.63 Zn(OH)₂ (am) -7.362 -5.983 -4.321 -3.71 Zn(OH)₂ (ab) -6.642 -5.263 -3.601 -2.92 Zn(OH)₂ (beta) -6.642 -5.263 -3.601 -2.93 Zn(OH)₂ (pesion) -6.422 -5.043 -3.381 -2.97 Zn(OH)₂ (epsion) -6.422 -5.043 -3.381 -2.97 ZnO(Ja) (appision) -6.221 -4.843 -3.181 -2.57 Zn(OH)₂ (am) -10.384 -6.827 -5.585 -6.17 Cd(OH)₂ (am) -10.384 -6.827 -5.585 -6.17 Cd(OH)₂ -1.1.575 -8.200 -0.958 -7.55 Cd(OH)₂					
SeO2 -11.581 -14.821 -18.533 -22.8 AI(OH) ₃ (am) -0.601 -1.062 -1.654 -3.14 BOEHMITE 1.622 1.160 -0.568 -0.97 DIASPORE 3.327 2.865 2.273 0.78 GIBBSITE 1.908 1.447 0.855 -0.63 Zn(OH) ₂ (am) -7.362 -5.983 -4.921 -3.74 Zn(OH) ₂ (beta) -6.642 -5.263 -3.601 -2.97 Zn(OH) ₂ (gamma) -6.622 -5.243 -3.581 -2.97 Zn(OH) ₂ (gamma) -6.622 -5.243 -3.381 -2.77 Zn(OH) ₂ (gamma) -6.622 -5.243 -3.381 -2.57 Zn(OH) ₂ (gamma) -6.622 -5.243 -3.381 -2.57 Zn(OH) ₂ (gamma) -10.384 -6.827 -5.585 -6.17 Cd(OH) ₂ (am) -10.384 -6.827 -5.585 -6.17 Cd(OH) ₂ (am) -10.384 -6.827 -5.585 -6.17	ZnSeO ₃	-4.484	-6.345	-8.395	-12.073
AI(OH) ₃ (am)	ZnSeO ₃ .H ₂ O	-7.044	-8.906	-10.956	-14.633
AI(OH) ₃ (am)	SeO ₂	-11.581	-14.821	-18.533	-22.815
BOEHMITE	_				-3.141
DIASPORE 3.327 2.865 2.273 0.78 GIBBSITE 1.908 1.447 0.855 -0.63 Zn(OH)₂ (am) -7.362 -5.983 -4.321 -3.74 Zn(OH)₂ (beta) -6.642 -5.263 -3.601 -2.95 Zn(OH)₂ (psilon) -6.622 -5.243 -3.581 -2.97 Zn(OH)₂ (psilon) -6.622 -5.243 -3.381 -2.77 Zn(OH)₂ (psilon) -6.622 -5.043 -3.381 -2.77 Zn(O (active) -6.076 -4.697 -3.035 -2.45 ZINCITE -6.221 -4.843 -3.181 -2.57 Cd(OH)₂ (am) -10.384 -6.827 -5.585 -6.17 Cd(OH)₂ (am) -10.298 -6.741 -5.499 -6.05 MONTEPONITE -11.757 -8.200 -6.958 -7.55 Cd(OH)₂ -4.525 -0.620 -0.189 -0.3 TENORITE -3.494 0.410 0.841 0.68 TENORITE					
GIBBSITE 1.908 1.447 0.855 -0.63 Zn(OH)₂ (am) -7.362 -5.983 -4.321 -3.71 Zn(OH)₂ (beta) -7.088 -5.709 -4.047 -3.44 Zn(OH)₂ (beta) -6.642 -5.263 -3.601 -2.98 Zn(OH)₂ (agmma) -6.622 -5.243 -3.381 -2.97 Zn(OH)₂ (agmina) -6.622 -5.043 -3.381 -2.77 Zn(OH)₂ (agmina) -6.0221 -4.843 -3.181 -2.57 Zn(OH)₂ (amina) -10.384 -6.827 -5.585 -6.17 Cd(OH)₂ (amina) -10.384 -6.827 -5.585 -6.17 Cd(OH)₂ (amina) -10.298 -6.741 -5.499 -6.05 MONTEPONITE -11.757 -8.200 -6.958 -7.55 Cu(OH)₂ -4.525 -0.620 -0.189 -0.34 TENORITE -3.494 0.410 0.841 0.88 FERRIHYDRITE -0.364 2.763 1.408 -1.62 <td< td=""><td></td><td></td><td></td><td></td><td></td></td<>					
Zn(OH) ₂ (am)					0.786
Zn(OH) ₂	GIBBSITE	1.908	1.447	0.855	-0.632
Zn(OH) ₂	Zn(OH) ₂ (am)	-7.362	-5.983	-4.321	-3.717
Zn(OH)₂ (beta) -6.642 -5.263 -3.601 -2.99 Zn(OH)₂ (gamma) -6.622 -5.243 -3.581 -2.97 Zn(OH)₂ (epsilon) -6.422 -5.043 -3.381 -2.97 ZnO (active) -6.076 -4.697 -3.035 -2.43 ZINCITE -6.221 -4.843 -3.181 -2.57 Cd(OH)₂ (am) -10.384 -6.827 -5.585 -6.17 Cd(OH)₂ (am) -10.298 -6.741 -5.499 -6.05 MONTEPONITE -11.757 -8.200 -6.988 -7.55 Cu(OH)₂ -4.525 -0.620 -0.189 -0.35 TENORITE -3.494 0.410 0.841 -0.88 FERRIHYDRITE -0.364 2.763 1.408 -1.67 GOETHITE 2.337 5.463 4.108 1.02 Cr(OH)₃ (am) -1.515 2.640 2.487 0.55 Cr(OH)₃ (am) -1.515 2.640 2.487 0.55 Or(OH)₃ 3					-3.443
Zn(OH)₂ (gamma) -6.622 -5.243 -3.581 -2.97 Zn(OH)₂ (epsilon) -6.422 -5.043 -3.381 -2.77 ZnO (active) -6.076 -4.697 -3.035 -2.43 ZiNCITE -6.221 -4.843 -3.181 -2.25 Cd(OH)₂ (am) -10.384 -6.827 -5.585 -6.17 Cd(OH)₂ -10.298 -6.741 -5.499 -6.05 MONTEPONITE -11.757 -8.200 -6.958 -7.56 Cu(OH)₂ -4.525 -0.620 -0.189 -0.34 TENORITE -3.494 0.410 0.841 0.68 FERRIHYDRITE -0.364 2.763 1.408 1.02 GOETHITE 2.337 5.463 4.108 1.02 Cr(OH)₃ (am) -1.515 2.640 2.487 0.55 Cr(OH)₃ (am) -1.515 2.640 2.487 0.55 Cr(OH)₃ (am) -1.515 2.640 2.487 0.55 Cr(OH)₃ -1.017					
Zn(OH)₂ (epsilon) -6.422 -5.043 -3.381 -2.77 ZnO (active) -6.076 -4.697 -3.035 -2.43 ZINCITE -6.221 -4.843 -3.181 -2.57 Cd(OH)₂ (am) -10.384 -6.827 -5.585 -6.17 Cd(OH)₂ -10.298 -6.741 -5.499 -6.05 MONTEPONITE -11.757 -8.200 -6.958 -7.55 Cu(OH)₂ -4.525 -0.620 -0.189 -0.34 TENORITE -3.494 0.410 0.841 0.68 FERRIHYDRITE -0.364 2.763 1.408 -1.68 GOETHITE 2.337 5.463 4.108 1.02 Cr(OH)₃ (am) -1.515 2.640 2.487 0.55 Cr(OH)₃ (am) -1.515 2.640 2.487 0.55 Cr(OH)₃ (am) -1.516 2.640 2.487 0.55 Cr(OH)₃ (am) -1.517 -8.397 -8.084 10.1 Mg(OH)₂ (active) -10.187					-2.997
ZnO (active) -6.076 -4.697 -3.035 -2.43 ZINCITE -6.221 -4.843 -3.181 -2.57 Cd(OH)₂ (am) -10.384 -6.827 -5.585 -6.17 Cd(OH)₂ -10.298 -6.741 -5.499 -6.05 MONTEPONITE -11.757 -8.200 -6.958 -7.55 Cu(OH)₂ -4.525 -0.620 -0.189 -0.34 TENORITE -3.494 0.410 0.841 0.68 FERRIHYDRITE -0.364 2.763 1.408 -1.67 GOETHITE 2.337 5.463 4.108 1.02 Cr(OH)₃ (am) -1.515 2.640 2.487 0.55 Cr(OH)₃ -3.600 0.554 0.402 -1.53 BRUCITE -8.237 -3.658 -3.344 -5.44 PERICLASE -12.976 -8.397 -8.084 -10.1 Mg(CH)₂ (active) -10.187 -5.608 -5.294 -7.33 LIME -23.646 -					-2.977
ZINCITE -6.221 -4.843 -3.181 -2.57 Cd(OH)₂ (am) -10.384 -6.827 -5.585 -6.17 Cd(OH)₂ -10.298 -6.741 -5.499 -6.05 MONTEPONITE -11.757 -8.200 -6.958 -7.55 Cu(OH)₂ -4.525 -0.620 -0.189 -0.34 TENORITE -3.494 0.410 0.841 0.68 FERRIHYDRITE -0.364 2.763 1.408 -1.67 GOETHITE 2.337 5.463 4.108 1.02 Cr(OH)₃ (am) -1.515 2.640 2.487 0.55 Cr(OH)₃ (am) -3.600 0.554 0.402 -1.53 BRUCITE -8.237 -3.658 -3.344 -5.44 PERICLASE -12.976 -8.397 -8.084 -10.1 Mg(OH)₂ (active) -10.187 -5.608 -5.294 -7.39 LIME -23.646 -18.985 -16.076 -16.9 PORTLANDITE -13.751	Zn(OH) ₂ (epsilon)	-6.422	-5.043	-3.381	-2.777
ZINCITE -6.221 -4.843 -3.181 -2.57 Cd(OH)₂ (am) -10.384 -6.827 -5.585 -6.17 Cd(OH)₂ -10.298 -6.741 -5.499 -6.05 MONTEPONITE -11.757 -8.200 -6.958 -7.55 Cu(OH)₂ -4.525 -0.620 -0.189 -0.34 TENORITE -3.494 0.410 0.841 0.68 FERRIHYDRITE -0.364 2.763 1.408 -1.67 GOETHITE 2.337 5.463 4.108 1.02 Cr(OH)₃ (am) -1.515 2.640 2.487 0.55 Cr(OH)₃ (am) -1.515 2.640 2.487 0.55 Cr(OH)₃ (am) -3.600 0.554 0.402 -1.53 BRUCITE -8.237 -3.658 -3.344 -5.44 PERICLASE -12.976 -8.397 -8.084 -10.1 Mg(OH)₂ (active) -10.187 -5.608 -5.294 -7.3 LIME -23.646	ZnO (active)	-6.076	-4.697	-3.035	-2.431
Cd(OH)₂ (am) -10.384 -6.827 -5.585 -6.17 Cd(OH)₂ -10.298 -6.741 -5.499 -6.05 MONTEPONITE -11.757 -8.200 -6.958 -7.55 Cu(OH)₂ -4.525 -0.620 -0.189 -0.34 TENORITE -3.494 0.410 0.841 0.68 FERRIHYDRITE -0.364 2.763 1.408 -1.65 GOETHITE 2.337 5.463 4.108 1.02 Cr(OH)₃ (am) -1.515 2.640 2.487 0.55 Cr(OH)₃ (am) -1.515 2.640 2.487 0.55 Cr(OH)₃ (am) -1.515 2.640 2.487 0.55 Cr(OH)₃ -3.600 0.554 0.402 -1.53 BRUCITE -8.237 -3.658 -3.344 -5.44 PERICLASE -12.976 -8.397 -8.084 +10.1 Mg(OH)₂ (active) -10.187 -5.608 -5.294 -7.3 LIME -23.646 -18					
Cd(OH)₂ -10.298 -6.741 -5.499 -6.05 MONTEPONITE -11.757 -8.200 -6.958 -7.55 Cu(OH)₂ -4.525 -0.620 -0.189 -0.34 TENORITE -3.494 0.410 0.841 0.68 FERRIHYDRITE -0.364 2.763 1.408 -1.67 GOETHITE 2.337 5.463 4.108 1.02 Cr(OH)₃ (am) -1.515 2.640 2.487 0.55 Cr(OH)₃ (am) -3.600 0.554 0.402 -1.53 BRUCITE -8.237 -3.658 -3.344 -5.42 PERICLASE -12.976 -8.397 -8.084 -10.1 Mg(OH)₂ (active) -10.187 -5.608 -5.294 -7.33 LIME -23.646 -18.985 -16.076 -16.9 PORTLANDITE -13.751 -9.090 -6.180 -7.01 Ba(OH)₂.8H₂O -19.405 -14.655 -10.676 -16.9 PORTLANDITE -13.751					
MONTEPONITE -11.757 -8.200 -6.958 -7.55 CU(OH)₂ -4.525 -0.620 -0.189 -0.34 TENORITE -3.494 0.410 0.841 0.68 FERRIHYDRITE -0.364 2.763 1.408 -1.67 GOETHITE 2.337 5.463 4.108 1.02 Cr(OH)₃ -1.515 2.640 2.487 0.55 Cr(OH)₃ -3.600 0.554 0.402 -1.53 BRUCITE -8.237 -3.658 -3.344 -5.44 PERICLASE -12.976 -8.397 -8.084 -10.1 Mg(OH)₂ (active) -10.187 -5.608 -5.294 -7.35 LIME -23.646 -18.985 -16.076 -16.9 PORTLANDITE -13.751 -9.090 -6.180 -7.01 Ba(OH)₂.8H₂O -19.405 -14.655 -10.650 -10.7 As₂O₃ -39.006 -38.493 -46.904 -53.8 Al₂O₃ 0.748 -0.17					
Cu(OH)₂ -4.525 -0.620 -0.189 -0.34 TENORITE -3.494 0.410 0.841 0.68 FERRIHYDRITE -0.364 2.763 1.408 -1.67 GOETHITE 2.337 5.463 4.108 1.02 Cr(OH)₃ (am) -1.515 2.640 2.487 0.55 Cr(OH)₃ (am) -3.600 0.554 0.402 -1.53 PERICLASE -12.976 -8.397 -8.084 -10.1 Mg(OH)₂ (active) -10.187 -5.608 -5.294 -7.33 LIME -23.646 -18.985 -16.076 -16.9 PORTLANDITE -13.751 -9.090 -6.180 -7.01 As_2Os -39.006 <t< td=""><td>Cd(OH)₂</td><td>-10.298</td><td>-6.741</td><td>-5.499</td><td>-6.093</td></t<>	Cd(OH) ₂	-10.298	-6.741	-5.499	-6.093
TENORITE -3.494 0.410 0.841 0.68 FERRIHYDRITE -0.364 2.763 1.408 -1.67 GOETHITE 2.337 5.463 4.108 1.02 Cr(OH)₃ (am) -1.515 2.640 2.487 0.55 Cr(OH)₃ (am) -1.515 2.640 2.487 0.55 Cr(OH)₃ (am) -3.600 0.554 0.402 -1.53 BRUCITE -8.237 -3.658 -3.344 -5.42 PERICLASE -12.976 -8.397 -8.084 -10.1 Mg(OH)₂ (active) -10.187 -5.608 -5.294 -7.35 LIME -23.646 -18.985 -16.076 -16.9 PORTLANDITE -13.751 -9.090 -6.180 -7.01 Ba(OH)₂.8H₂O -19.405 -14.655 -10.650 -10.7 As₂O₅ -39.006 -38.493 -46.904 -53.8 Al₂O₃ 0.748 -0.176 -1.360 -4.33 HEMATITE 7.074 <t< td=""><td>MONTEPONITE</td><td>-11.757</td><td>-8.200</td><td>-6.958</td><td>-7.553</td></t<>	MONTEPONITE	-11.757	-8.200	-6.958	-7.553
TENORITE -3.494 0.410 0.841 0.68 FERRIHYDRITE -0.364 2.763 1.408 -1.67 GOETHITE 2.337 5.463 4.108 1.02 Cr(OH)₃ (am) -1.515 2.640 2.487 0.55 Cr(OH)₃ (am) -1.515 2.640 2.487 0.55 Cr(OH)₃ (am) -3.600 0.554 0.402 -1.53 BRUCITE -8.237 -3.658 -3.344 -5.42 PERICLASE -12.976 -8.397 -8.084 -10.1 Mg(OH)₂ (active) -10.187 -5.608 -5.294 -7.35 LIME -23.646 -18.985 -16.076 -16.9 PORTLANDITE -13.751 -9.090 -6.180 -7.01 Ba(OH)₂.8H₂O -19.405 -14.655 -10.650 -10.7 As₂O₅ -39.006 -38.493 -46.904 -53.8 Al₂O₃ 0.748 -0.176 -1.360 -4.33 HEMATITE 7.074 <t< td=""><td>Cu(OH)₂</td><td>-4.525</td><td>-0.620</td><td>-0.189</td><td>-0.349</td></t<>	Cu(OH) ₂	-4.525	-0.620	-0.189	-0.349
FERRIHYDRITE -0.364 2.763 1.408 -1.67 GOETHITE 2.337 5.463 4.108 1.02 Cr(OH) ₃ (am) -1.515 2.640 2.487 0.55 Cr(OH) ₃ -3.600 0.554 0.402 -1.53 BRUCITE -8.237 -3.658 -3.344 -5.44 PERICLASE -12.976 -8.397 -8.084 -10.1 Mg(OH) ₂ (active) -10.187 -5.608 -5.294 -7.35 LIME -23.646 -18.985 -16.076 -16.99 PORTLANDITE -13.751 -9.090 -6.180 -7.01 Ba(OH) ₂ .8H ₂ O -19.405 -14.655 -10.650 -10.7 As ₂ O ₅ -39.006 -38.493 -46.904 -53.8 Al ₂ O ₃ 0.748 -0.176 -1.360 -4.33 HEMATITE 7.074 13.327 10.617 4.45 MAGHEMITE -0.730 5.523 2.813 -3.36 LEPIDOCROCITE 1.45					
GOETHITE 2.337 5.463 4.108 1.02 Cr(OH) ₃ (am) -1.515 2.640 2.487 0.55 Cr(OH) ₃ -3.600 0.554 0.402 -1.53 BRUCITE -8.237 -3.658 -3.344 -5.44 PERICLASE -12.976 -8.397 -8.084 -10.1 Mg(OH) ₂ (active) -10.187 -5.608 -5.294 -7.35 LIME -23.646 -18.985 -16.076 -16.9 PORTLANDITE -13.751 -9.090 -6.180 -7.01 Ba(OH) ₂ .8H ₂ O -19.405 -14.655 -10.650 -10.7 As ₂ O ₅ -39.006 -38.493 -46.904 -53.8 Al ₂ O ₃ 0.748 -0.176 -1.360 -4.33 HEMATITE 7.074 13.327 10.617 4.45 MAGHEMITE -0.730 5.523 2.813 -3.35 LEPIDOCROCITE 1.457 4.583 3.228 0.14 Cr ₂ O ₃ -2.171 <td></td> <td></td> <td></td> <td></td> <td></td>					
Cr(OH)₃ (am) -1.515 2.640 2.487 0.55 Cr(OH)₃ -3.600 0.554 0.402 -1.53 BRUCITE -8.237 -3.658 -3.344 -5.44 PERICLASE -12.976 -8.397 -8.084 -10.1 Mg(OH)₂ (active) -10.187 -5.608 -5.294 -7.35 LIME -23.646 -18.985 -16.076 -16.9 PORTLANDITE -13.751 -9.090 -6.180 -7.01 Ba(OH)₂.8H₂O -19.405 -14.655 -10.650 -10.7 As₂O₅ -39.006 -38.493 -46.904 -53.8 Al₂O₃ 0.748 -0.176 -1.360 -4.33 HEMATITE 7.074 13.327 10.617 4.45 MAGHEMITE -0.730 5.523 2.813 -3.35 LEPIDOCROCITE 1.457 4.583 3.228 0.14 Cr₂O₃ -2.171 6.139 5.832 1.96 SPINEL -7.840 -4.184 </td <td></td> <td></td> <td></td> <td></td> <td></td>					
Cr(OH)₃ -3.600 0.554 0.402 -1.53 BRUCITE -8.237 -3.658 -3.344 -5.44 PERICLASE -12.976 -8.397 -8.084 -10.1 Mg(OH)₂ (active) -10.187 -5.608 -5.294 -7.35 LIME -23.646 -18.985 -16.076 -16.9 PORTLANDITE -13.751 -9.090 -6.180 -7.01 Ba(OH)₂.8H₂O -19.405 -14.655 -10.650 -10.7 As₂O₅ -39.006 -38.493 -46.904 -53.8 Al₂O₃ 0.748 -0.176 -1.360 -4.33 HEMATITE 7.074 13.327 10.617 4.43 HEMATITE -0.730 5.523 2.813 -3.35 LEPIDOCROCITE 1.457 4.583 3.228 0.14 Cr₂o₃ -2.171 6.139 5.832 1.96 SPINEL -7.840 -4.184 -5.054 -10.1 MAGNESIOFERRITE -2.596 8.2	GOETHITE	2.337	5.463	4.108	1.026
BRUCITE -8.237 -3.658 -3.344 -5.44 PERICLASE -12.976 -8.397 -8.084 -10.1 Mg(OH)2 (active) -10.187 -5.608 -5.294 -7.39 LIME -23.646 -18.985 -16.076 -16.9 PORTLANDITE -13.751 -9.090 -6.180 -7.01 Ba(OH)2.8H2O -19.405 -14.655 -10.650 -10.7 As2Os -39.006 -38.493 -46.904 -53.8 Al2O3 0.748 -0.176 -1.360 -4.33 HEMATITE 7.074 13.327 10.617 4.45 MAGHEMITE -0.730 5.523 2.813 -3.35 LEPIDOCROCITE 1.457 4.583 3.228 0.14 Cr2O3 -2.171 6.139 5.832 1.96 SPINEL -7.840 -4.184 -5.054 -10.1 MAGNESIOFERRITE -2.596 8.236 5.839 -2.43 NATRON -14.859 -10	Cr(OH)₃ (am)	-1.515	2.640	2.487	0.554
BRUCITE -8.237 -3.658 -3.344 -5.44 PERICLASE -12.976 -8.397 -8.084 -10.1 Mg(OH)2 (active) -10.187 -5.608 -5.294 -7.39 LIME -23.646 -18.985 -16.076 -16.9 PORTLANDITE -13.751 -9.090 -6.180 -7.01 Ba(OH)2.8H2O -19.405 -14.655 -10.650 -10.7 As2Os -39.006 -38.493 -46.904 -53.8 Al2O3 0.748 -0.176 -1.360 -4.33 HEMATITE 7.074 13.327 10.617 4.45 MAGHEMITE -0.730 5.523 2.813 -3.35 LEPIDOCROCITE 1.457 4.583 3.228 0.14 Cr2O3 -2.171 6.139 5.832 1.96 SPINEL -7.840 -4.184 -5.054 -10.1 MAGNESIOFERRITE -2.596 8.236 5.839 -2.43 NATRON -14.859 -10	Cr(OH) ₃	-3.600	0.554	0.402	-1.531
PERICLASE -12.976 -8.397 -8.084 -10.10 Mg(OH)2 (active) -10.187 -5.608 -5.294 -7.38 LIME -23.646 -18.985 -16.076 -16.9 PORTLANDITE -13.751 -9.090 -6.180 -7.01 Ba(OH)2.8H2O -19.405 -14.655 -10.650 -10.7 As2O5 -39.006 -38.493 -46.904 -53.8 HEMATITE 7.074 13.327 10.617 4.45 MAGHEMITE -0.730 5.523 2.813 -3.35 LEPIDOCROCITE 1.457 4.583 3.228 0.14 MAGNESIOFERRITE -2.596 8.236 5.839 -2.43 NATRON -14.859 -10.417 -6.707 -9.60 CUPRIC FERRITE 3.818 13.975 11.695 5.37 MgCr ₂ O ₄ -12.121 0.767 0.774 -5.19 Zn _C (OH) ₃ Cl -18.091 -21.872 -24.975 -28.3 Zn ₂ (OH) ₃ Cl	, ,,				
Mg(OH)₂ (active) -10.187 -5.608 -5.294 -7.38 LIME -23.646 -18.985 -16.076 -16.9 PORTLANDITE -13.751 -9.090 -6.180 -7.01 Ba(OH)₂.8H₂O -19.405 -14.655 -10.650 -10.7 As₂O₅ -39.006 -38.493 -46.904 -53.8 Al₂O₃ 0.748 -0.176 -1.360 -4.33 HEMATITE 7.074 13.327 10.617 4.45 MAGHEMITE -0.730 5.523 2.813 -3.35 LEPIDOCROCITE 1.457 4.583 3.228 0.14 Cr₂O₃ -2.171 6.139 5.832 1.96 SPINEL -7.840 -4.184 -5.054 -10.1 MAGNESIOFERRITE -2.596 8.236 5.839 -2.43 NATRON -14.859 -10.417 -6.707 -9.60 CUPRIC FERRITE 3.818 13.975 11.695 5.37 MgCr₂O⁴ -12.121 <t< td=""><td></td><td></td><td></td><td></td><td></td></t<>					
LIME -23.646 -18.985 -16.076 -16.9 PORTLANDITE -13.751 -9.090 -6.180 -7.01 Ba(OH) ₂ .8H ₂ O -19.405 -14.655 -10.650 -10.7 As ₂ O ₅ -39.006 -38.493 -46.904 -53.8 Al ₂ O ₃ 0.748 -0.176 -1.360 -4.33 HEMATITE 7.074 13.327 10.617 4.45 MAGHEMITE -0.730 5.523 2.813 -3.35 LEPIDOCROCITE 1.457 4.583 3.228 0.14 Cr ₂ O ₃ -2.171 6.139 5.832 1.96 SPINEL -7.840 -4.184 -5.054 -10.1 MAGNESIOFERRITE 2.596 8.236 5.839 -2.43 NATRON -14.859 -10.417 -6.707 -9.60 CUPRIC FERRITE 3.818 13.975 11.695 5.37 MgCr ₂ O ₄ -12.121 0.767 0.774 -5.19 Zn ₂ (OH) ₃ Cl -13.043 -12.866 -11.924 -12.6 Zn ₅ (OH) ₈ Cl ₂ -29.093 -27.359 -23.812 -24.7 CdCl ₂ -12.148 -13.750 -17.274 -21.8 CdCl ₂ -12.149 -12.601 -10.995 -12.497 -16.021 -20.5 CdOHCI -8.268 -7.290 -8.431 -10.9 ATACAMITE -7.168 -1.939 -3.461 -5.75 Ee(OH) _{2.7} Cl _{0.3} -41.608 -45.193 -52.495 -60.3 CdCl ₃ -41.608 -45.193 -52.495 -60.3					
PORTLANDITE -13.751 -9.090 -6.180 -7.01 Ba(OH) ₂ .8H ₂ O -19.405 -14.655 -10.650 -10.7 As ₂ O ₅ -39.006 -38.493 -46.904 -53.8 Al ₂ O ₃ 0.748 -0.176 -1.360 -4.33 HEMATITE 7.074 13.327 10.617 4.45 MAGHEMITE -0.730 5.523 2.813 -3.35 LEPIDOCROCITE 1.457 4.583 3.228 0.14 Cr ₂ O ₃ -2.171 6.139 5.832 1.96 SPINEL -7.840 -4.184 -5.054 -10.1 MAGNESIOFERRITE -2.596 8.236 5.839 -2.45 NATRON -14.859 -10.417 -6.707 -9.60 CUPRIC FERRITE 3.818 13.975 11.695 5.37 MgCr ₂ O ₄ -12.121 0.767 0.774 -5.19 Zn ₂ (OH) ₃ CI -13.043 -12.866 -11.924 -12.6 Zn ₅ (OH) ₈ Cl ₂	Mg(OH) ₂ (active)	-10.187	-5.608	-5.294	-7.399
Ba(OH)₂.8H₂O -19.405 -14.655 -10.650 -10.7 As₂O₅ -39.006 -38.493 -46.904 -53.8 Al₂O₃ 0.748 -0.176 -1.360 -4.33 HEMATITE 7.074 13.327 10.617 4.45 MAGHEMITE -0.730 5.523 2.813 -3.35 LEPIDOCROCITE 1.457 4.583 3.228 0.14 Cr₂O₃ -2.171 6.139 5.832 1.96 SPINEL -7.840 -4.184 -5.054 -10.1 MAGNESIOFERRITE -2.596 8.236 5.839 -2.45 NATRON -14.859 -10.417 -6.707 -9.60 CUPRIC FERRITE 3.818 13.975 11.695 5.37 MgCr₂O₄ -12.121 0.767 0.774 -5.15 Znc(OH)₃CI -13.043 -12.866 -11.924 -12.6 Zn₂(OH)₃CI -13.043 -12.866 -11.924 -12.6 Zn₂(OH)₃CI -13.043 <td< td=""><td>LIME</td><td>-23.646</td><td>-18.985</td><td>-16.076</td><td>-16.910</td></td<>	LIME	-23.646	-18.985	-16.076	-16.910
Ba(OH)₂.8H₂O -19.405 -14.655 -10.650 -10.7 As₂O₅ -39.006 -38.493 -46.904 -53.8 Al₂O₃ 0.748 -0.176 -1.360 -4.33 HEMATITE 7.074 13.327 10.617 4.45 MAGHEMITE -0.730 5.523 2.813 -3.35 LEPIDOCROCITE 1.457 4.583 3.228 0.14 Cr₂O₃ -2.171 6.139 5.832 1.96 SPINEL -7.840 -4.184 -5.054 -10.4 MAGNESIOFERRITE -2.596 8.236 5.839 -2.45 NATRON -14.859 -10.417 -6.707 -9.60 CUPRIC FERRITE 3.818 13.975 11.695 5.37 MgCr₂O₄ -12.121 0.767 0.774 -5.15 ZnclOH)₃CI -13.043 -12.866 -11.924 -12.6 Zn₅(OH)₃CI -13.043 -12.866 -11.924 -12.6 Zn₅(OH)₃CI -12.148 <td< td=""><td>PORTLANDITE</td><td>-13.751</td><td>-9.090</td><td>-6.180</td><td>-7.015</td></td<>	PORTLANDITE	-13.751	-9.090	-6.180	-7.015
As₂O₅ -39.006 -38.493 -46.904 -53.8 Al₂O₃ 0.748 -0.176 -1.360 -4.33 HEMATITE 7.074 13.327 10.617 4.45 MAGHEMITE -0.730 5.523 2.813 -3.35 LEPIDOCROCITE 1.457 4.583 3.228 0.14 Cr₂O₃ -2.171 6.139 5.832 1.96 SPINEL -7.840 -4.184 -5.054 -10.1 MAGNESIOFERRITE -2.596 8.236 5.839 -2.45 NATRON -14.859 -10.417 -6.707 -9.60 CUPRIC FERRITE 3.818 13.975 11.695 5.37 MgCr₂O₄ -12.121 0.767 0.774 -5.15 ZnCl2 -18.091 -21.872 -24.975 -28.3 Zn₂(OH)₃Cl -13.043 -12.866 -11.924 -12.6 Zn₅(OH)₃Cl₂ -29.093 -27.359 -23.812 -24.7 CdCl₂ -12.148 -13.750 <td>Ba(OH)_a 8H_aO</td> <td></td> <td>-14 655</td> <td></td> <td></td>	Ba(OH) _a 8H _a O		-14 655		
Al₂O₃ 0.748 -0.176 -1.360 -4.33 HEMATITE 7.074 13.327 10.617 4.45 MAGHEMITE -0.730 5.523 2.813 -3.35 LEPIDOCROCITE 1.457 4.583 3.228 0.14 Cr₂O₃ -2.171 6.139 5.832 1.96 SPINEL -7.840 -4.184 -5.054 -10.1 MAGNESIOFERRITE -2.596 8.236 5.839 -2.43 NATRON -14.859 -10.417 -6.707 -9.60 CUPRIC FERRITE 3.818 13.975 11.695 5.37 MgCr₂O₄ -12.121 0.767 0.774 -5.19 Znc(OH)₃Cl -18.091 -21.872 -24.975 -28.3 Zng(OH)₃Cl -13.043 -12.866 -11.924 -12.6 Zng(OH)₃Cl -29.093 -27.359 -23.812 -24.7 CdCl₂ -12.148 -13.750 -17.274 -21.8 CdCl₂-H₂O -11.14 -12					
HEMATITE 7.074 13.327 10.617 4.45 MAGHEMITE -0.730 5.523 2.813 -3.35 LEPIDOCROCITE 1.457 4.583 3.228 0.14 Cr ₂ O ₃ -2.171 6.139 5.832 1.96 SPINEL -7.840 -4.184 -5.054 -10.1 MAGNESIOFERRITE -2.596 8.236 5.839 -2.43 NATRON -14.859 -10.417 -6.707 -9.60 CUPRIC FERRITE 3.818 13.975 11.695 5.37 MgCr ₂ O ₄ -12.121 0.767 0.774 -5.19 Znc(12 -18.091 -21.872 -24.975 -28.3 Zn ₂ (OH) ₃ Cl -13.043 -12.866 -11.924 -12.6 Zn ₅ (OH) ₈ Cl ₂ -29.093 -27.359 -23.812 -24.7 CdCl ₂ -12.148 -13.750 -17.274 -21.8 CdCl ₂ .H ₂ O -11.114 -12.716 -16.240 -20.7 CdOl ₂ .2.5H ₂ O					-53.804
MAGHEMITE -0.730 5.523 2.813 -3.35 LEPIDOCROCITE 1.457 4.583 3.228 0.14 Cr ₂ O ₃ -2.171 6.139 5.832 1.96 SPINEL -7.840 -4.184 -5.054 -10.1 MAGNESIOFERRITE -2.596 8.236 5.839 -2.43 NATRON -14.859 -10.417 -6.707 -9.60 CUPRIC FERRITE 3.818 13.975 11.695 5.37 MgCr ₂ O ₄ -12.121 0.767 0.774 -5.19 Znc(12 -18.091 -21.872 -24.975 -28.3 Zn ₂ (OH) ₃ Cl -13.043 -12.866 -11.924 -12.6 Zn ₅ (OH) ₈ Cl ₂ -29.093 -27.359 -23.812 -24.7 CdCl ₂ -12.148 -13.750 -17.274 -21.8 CdCl ₂ H ₂ O -11.114 -12.716 -16.240 -20.7 CdOl ₂ 2.5H ₂ O -10.895 -12.497 -16.021 -20.5 CdOHCI	Al ₂ O ₃	0.748	-0.176	-1.360	-4.334
MAGHEMITE -0.730 5.523 2.813 -3.35 LEPIDOCROCITE 1.457 4.583 3.228 0.14 Cr ₂ O ₃ -2.171 6.139 5.832 1.96 SPINEL -7.840 -4.184 -5.054 -10.1 MAGNESIOFERRITE -2.596 8.236 5.839 -2.43 NATRON -14.859 -10.417 -6.707 -9.60 CUPRIC FERRITE 3.818 13.975 11.695 5.37 MgCr ₂ O ₄ -12.121 0.767 0.774 -5.19 Znc(12 -18.091 -21.872 -24.975 -28.3 Zn ₂ (OH) ₃ Cl -13.043 -12.866 -11.924 -12.6 Zn ₅ (OH) ₈ Cl ₂ -29.093 -27.359 -23.812 -24.7 CdCl ₂ -12.148 -13.750 -17.274 -21.8 CdCl ₂ H ₂ O -11.114 -12.716 -16.240 -20.7 CdOl ₂ 2.5H ₂ O -10.895 -12.497 -16.021 -20.5 CdOHCI	HEMATITE	7.074	13.327	10.617	4.452
LEPIDOCROCITE 1.457 4.583 3.228 0.14 Cr₂O₃ -2.171 6.139 5.832 1.96 SPINEL -7.840 -4.184 -5.054 -10.1 MAGNESIOFERRITE -2.596 8.236 5.839 -2.43 NATRON -14.859 -10.417 -6.707 -9.60 CUPRIC FERRITE 3.818 13.975 11.695 5.37 MgCr₂O₄ -12.121 0.767 0.774 -5.19 Zncl2 -18.091 -21.872 -24.975 -28.3 Zn₂(OH)₃Cl -13.043 -12.866 -11.924 -12.6 Zn₅(OH)₅Cl₂ -29.093 -27.359 -23.812 -24.7 CdCl₂ -12.148 -13.750 -17.274 -21.8 CdCl₂-H₂O -11.114 -12.716 -16.240 -20.7 CdOl-2.2.5H₂O -10.895 -12.497 -16.021 -20.5 CdOHCI -8.268 -7.290 -8.431 -10.9 MELANOTHALLITE -18.260 </td <td></td> <td></td> <td></td> <td></td> <td>-3.352</td>					-3.352
Cr₂O₃ -2.171 6.139 5.832 1.96 SPINEL -7.840 -4.184 -5.054 -10.1 MAGNESIOFERRITE -2.596 8.236 5.839 -2.43 NATRON -14.859 -10.417 -6.707 -9.60 CUPRIC FERRITE 3.818 13.975 11.695 5.37 MgCr₂O₄ -12.121 0.767 0.774 -5.15 Zncl2 -18.091 -21.872 -24.975 -28.3 Zn₂(OH)₃Cl -13.043 -12.866 -11.924 -12.6 Zn₅(OH)₀Cl₂ -29.093 -27.359 -23.812 -24.7 CdCl₂ -12.148 -13.750 -17.274 -21.8 CdCl₂ H₂O -11.114 -12.716 -16.240 -20.7 CdOHcl -8.268 -7.290 -8.431 -10.9 MELANOTHALLITE -18.260 -19.515 -23.851 -27.9 ATACAMITE -7.168 -1.939 -3.461 -5.75 Fe(OH)₂-rCl₀₃ 3.444 <td></td> <td></td> <td></td> <td></td> <td></td>					
SPINEL -7.840 -4.184 -5.054 -10.1 MAGNESIOFERRITE -2.596 8.236 5.839 -2.43 NATRON -14.859 -10.417 -6.707 -9.60 CUPRIC FERRITE 3.818 13.975 11.695 5.37 MgCr ₂ O ₄ -12.121 0.767 0.774 -5.18 ZnCl2 -18.091 -21.872 -24.975 -28.3 Zn ₂ (OH) ₃ Cl -13.043 -12.866 -11.924 -12.6 Zn ₅ (OH) ₈ Cl ₂ -29.093 -27.359 -23.812 -24.7 CdCl ₂ -12.148 -13.750 -17.274 -21.8 CdCl ₂ H ₂ O -11.114 -12.716 -16.240 -20.7 CdOHCI -8.268 -7.290 -8.431 -10.9 MELANOTHALLITE -18.260 -19.515 -23.851 -27.9 ATACAMITE -7.168 -1.939 -3.461 -5.75 Fe(OH) _{2.7} Cl _{0.3} 3.444 5.797 3.727 0.05 CrCl ₃ <td></td> <td></td> <td></td> <td></td> <td></td>					
MAGNESIOFERRITE -2.596 8.236 5.839 -2.43 NATRON -14.859 -10.417 -6.707 -9.60 CUPRIC FERRITE 3.818 13.975 11.695 5.37 MgCr ₂ O ₄ -12.121 0.767 0.774 -5.19 ZnCl2 -18.091 -21.872 -24.975 -28.3 Zn ₂ (OH) ₃ Cl -13.043 -12.866 -11.924 -12.6 Zn ₅ (OH) ₈ Cl ₂ -29.093 -27.359 -23.812 -24.7 CdCl ₂ -12.148 -13.750 -17.274 -21.8 CdCl ₂ H ₂ O -11.114 -12.716 -16.240 -20.7 CdOHCI -8.268 -7.290 -8.431 -10.9 MELANOTHALLITE -18.260 -19.515 -23.851 -27.9 ATACAMITE -7.168 -1.939 -3.461 -5.75 Fe(OH) _{2.7} Cl _{0.3} 3.444 5.797 3.727 0.05 CrCl ₃ -41.608 -45.193 -52.495 -60.3 HALITE					
NATRON -14.859 -10.417 -6.707 -9.60 CUPRIC FERRITE 3.818 13.975 11.695 5.37 MgCr₂O₄ -12.121 0.767 0.774 -5.19 ZnCl2 -18.091 -21.872 -24.975 -28.3 Zn₂(OH)₃Cl -13.043 -12.866 -11.924 -12.6 Zn₅(OH)₀Cl₂ -29.093 -27.359 -23.812 -24.7 CdCl₂ -12.148 -13.750 -17.274 -21.8 CdCl₂.H₂O -11.114 -12.716 -16.240 -20.7 CdOL₂.2.5H₂O -10.895 -12.497 -16.021 -20.5 CdOHCl -8.268 -7.290 -8.431 -10.9 MELANOTHALLITE -18.260 -19.515 -23.851 -27.9 ATACAMITE -7.168 -1.939 -3.461 -5.75 Fe(OH)₂.rCl₀₃ 3.444 5.797 3.727 0.05 CrCl₃ -41.608 -45.193 -52.495 -60.3 HALITE -6.93		-7.840	-4.184		-10.134
NATRON -14.859 -10.417 -6.707 -9.60 CUPRIC FERRITE 3.818 13.975 11.695 5.37 MgCr₂O₄ -12.121 0.767 0.774 -5.19 ZnCl2 -18.091 -21.872 -24.975 -28.3 Zn₂(OH)₃Cl -13.043 -12.866 -11.924 -12.6 Zn₅(OH)₀Cl₂ -29.093 -27.359 -23.812 -24.7 CdCl₂ -12.148 -13.750 -17.274 -21.8 CdCl₂.H₂O -11.114 -12.716 -16.240 -20.7 CdCl₂.2.5H₂O -10.895 -12.497 -16.021 -20.5 CdOHCl -8.268 -7.290 -8.431 -10.9 MELANOTHALLITE -18.260 -19.515 -23.851 -27.9 ATACAMITE -7.168 -1.939 -3.461 -5.75 Fe(OH)₂.rCl₀₃ 3.444 5.797 3.727 0.05 CrCl₃ -41.608 -45.193 -52.495 -60.3 HALITE -6.93	MAGNESIOFE RRITE	-2.596	8.236	5.839	-2.431
CUPRIC FERRITE 3.818 13.975 11.695 5.37 MgCr₂O₄ -12.121 0.767 0.774 -5.15 ZnCl2 -18.091 -21.872 -24.975 -28.3 Zn₂(OH)₃Cl -13.043 -12.866 -11.924 -12.6 Zn₅(OH)₅Cl₂ -29.093 -27.359 -23.812 -24.7 CdCl₂ -12.148 -13.750 -17.274 -21.8 CdCl₂.H₂O -11.114 -12.716 -16.240 -20.7 CdOl₂2.5H₂O -10.895 -12.497 -16.021 -20.5 CdOHCI -8.268 -7.290 -8.431 -10.9 MELANOTHALLITE -18.260 -19.515 -23.851 -27.9 ATACAMITE -7.168 -1.939 -3.461 -5.75 Fe(OH)₂-7Cl₀3 3.444 5.797 3.727 0.05 CrCl₃ -41.608 -45.193 -52.495 -60.3 HALITE -6.937 -7.297 -7.826 -11.2 SMITHSONITE -6.	NATRON				-9.600
MgCr₂O₄ -12.121 0.767 0.774 -5.15 ZnCl2 -18.091 -21.872 -24.975 -28.3 Zn₂(OH)₃Cl -13.043 -12.866 -11.924 -12.6 Zn₅(OH)₃Cl₂ -29.093 -27.359 -23.812 -24.7 CdCl₂ -12.148 -13.750 -17.274 -21.8 CdCl₂.H₂O -11.114 -12.716 -16.240 -20.7 CdCl₂.2.5H₂O -10.895 -12.497 -16.021 -20.5 CdOHCl -8.268 -7.290 -8.431 -10.9 MELANOTHALLITE -18.260 -19.515 -23.851 -27.9 ATACAMITE -7.168 -1.939 -3.461 -5.75 Fe(OH)₂.7Cl₀₃ 3.444 5.797 3.727 0.05 CrCl₃ -41.608 -45.193 -52.495 -60.3 HALITE -6.937 -7.297 -7.826 -11.2 SMITHSONITE -6.535 -5.156 -3.494 -2.85					
ZnCl2 -18.091 -21.872 -24.975 -28.3 Zn₂(OH)₃Cl -13.043 -12.866 -11.924 -12.6 Zn₅(OH)₅Cl₂ -29.093 -27.359 -23.812 -24.7 CdCl₂ -12.148 -13.750 -17.274 -21.8 CdCl₂.H₂O -11.114 -12.716 -16.240 -20.7 CdOHcl -8.268 -7.290 -8.431 -10.9 MELANOTHALLITE -18.260 -19.515 -23.851 -27.9 ATACAMITE -7.168 -1.939 -3.461 -5.75 Fe(OH)₂.rCl₀.₃ 3.444 5.797 3.727 0.05 CrCl₃ -41.608 -45.193 -52.495 -60.3 HALITE -6.937 -7.297 -7.826 -11.2 SMITHSONITE -6.535 -5.156 -3.494 -2.89					
$\begin{array}{c ccccccccccccccccccccccccccccccccccc$					-5.197
$\begin{array}{c ccccccccccccccccccccccccccccccccccc$	ZnCl2	-18.091	-21.872	-24.975	-28.310
$\begin{array}{c ccccccccccccccccccccccccccccccccccc$	Zn ₂ (OH) ₃ CI	-13.043	-12.866		-12.685
CdCl2 -12.148 -13.750 -17.274 -21.8 CdCl2.H2O -11.114 -12.716 -16.240 -20.7 CdCl2.2.5H2O -10.895 -12.497 -16.021 -20.5 CdOHCI -8.268 -7.290 -8.431 -10.9 MELANOTHALLITE -18.260 -19.515 -23.851 -27.9 ATACAMITE -7.168 -1.939 -3.461 -5.75 Fe(OH)2.7Cl0.3 3.444 5.797 3.727 0.05 CrCl3 -41.608 -45.193 -52.495 -60.3 HALITE -6.937 -7.297 -7.826 -11.2 SMITHSONITE -6.535 -5.156 -3.494 -2.89					-24.731
CdCl ₂ .H ₂ O -11.114 -12.716 -16.240 -20.7 CdCl ₂ .2.5H ₂ O -10.895 -12.497 -16.021 -20.5 CdOHCI -8.268 -7.290 -8.431 -10.9 MELANOTHALLITE -18.260 -19.515 -23.851 -27.9 ATACAMITE -7.168 -1.939 -3.461 -5.75 Fe(OH) _{2.7} Cl _{0.3} 3.444 5.797 3.727 0.05 CrCl ₃ -41.608 -45.193 -52.495 -60.3 HALITE -6.937 -7.297 -7.826 -11.2 SMITHSONITE -6.535 -5.156 -3.494 -2.89					
CdCl ₂ .2.5H ₂ O -10.895 -12.497 -16.021 -20.5 CdOHCI -8.268 -7.290 -8.431 -10.9 MELANOTHALLITE -18.260 -19.515 -23.851 -27.9 ATACAMITE -7.168 -1.939 -3.461 -5.75 Fe(OH) _{2.7} Cl _{0.3} 3.444 5.797 3.727 0.05 CrCl ₃ -41.608 -45.193 -52.495 -60.3 HALITE -6.937 -7.297 -7.826 -11.2 SMITHSONITE -6.535 -5.156 -3.494 -2.89					-21.808
CdOHCI -8.268 -7.290 -8.431 -10.9 MELANOTHALLITE -18.260 -19.515 -23.851 -27.9 ATACAMITE -7.168 -1.939 -3.461 -5.75 Fe(OH) _{2.7} Cl _{0.3} 3.444 5.797 3.727 0.05 CrCl ₃ -41.608 -45.193 -52.495 -60.3 HALITE -6.937 -7.297 -7.826 -11.2 SMITHSONITE -6.535 -5.156 -3.494 -2.89	CdCl ₂ .H ₂ O	-11.114	-12.716	-16.240	-20.774
CdOHCI -8.268 -7.290 -8.431 -10.9 MELANOTHALLITE -18.260 -19.515 -23.851 -27.9 ATACAMITE -7.168 -1.939 -3.461 -5.75 Fe(OH) _{2.7} Cl _{0.3} 3.444 5.797 3.727 0.05 CrCl ₃ -41.608 -45.193 -52.495 -60.3 HALITE -6.937 -7.297 -7.826 -11.2 SMITHSONITE -6.535 -5.156 -3.494 -2.89	CdCl ₂ .2.5H ₂ O	-10.895	-12.497	-16.021	-20.554
MELANOTHALLITE -18.260 -19.515 -23.851 -27.9 ATACAMITE -7.168 -1.939 -3.461 -5.75 Fe(OH) _{2.7} Cl _{0.3} 3.444 5.797 3.727 0.05 CrCl ₃ -41.608 -45.193 -52.495 -60.3 HALITE -6.937 -7.297 -7.826 -11.2 SMITHSONITE -6.535 -5.156 -3.494 -2.89					-10.995
ATACAMITE -7.168 -1.939 -3.461 -5.75 Fe(OH) _{2.7} Cl _{0.3} 3.444 5.797 3.727 0.05 CrCl ₃ -41.608 -45.193 -52.495 -60.3 HALITE -6.937 -7.297 -7.826 -11.2 SMITHSONITE -6.535 -5.156 -3.494 -2.89					
Fe(OH) _{2.7} Cl _{0.3} 3.444 5.797 3.727 0.05 CrCl ₃ -41.608 -45.193 -52.495 -60.3 HALITE -6.937 -7.297 -7.826 -11.2 SMITHSONITE -6.535 -5.156 -3.494 -2.89					
CrCl ₃ -41.608 -45.193 -52.495 -60.3 HALITE -6.937 -7.297 -7.826 -11.2 SMITHSONITE -6.535 -5.156 -3.494 -2.89					-5.750
CrCl ₃ -41.608 -45.193 -52.495 -60.3 HALITE -6.937 -7.297 -7.826 -11.2 SMITHSONITE -6.535 -5.156 -3.494 -2.89	Fe(OH) _{2.7} Cl _{0.3}	3.444	5.797	3.727	0.054
HALITE -6.937 -7.297 -7.826 -11.2 SMITHSONITE -6.535 -5.156 -3.494 -2.89	, , , , , , , , , , , , , , , , , , , ,				-60.336
SMITHSONITE -6.535 -5.156 -3.494 -2.89					
ZnCO _{3.} H ₂ O -6.275 -4.897 -3.234 -2.63		-6.535	-5.156	-3.494	-2.890
	ZnCO _{3.} H ₂ O	-6.275	-4.897	-3.234	-2.630
					-2.097
					-1.822
					0.309

ted using MINTEQA2: Columbia-Kamm.					
Calid/Minaral	01/.4	Saturation			
Solid/Mineral	CK-1 pH 5.41	CK-2 pH 7.81	CK-3 pH 10.01	CK-4 pH 11.86	
AZURITE	-13.939	-2.226	-0.934	-1.414	
ARTINITE	-14.034	-4.875	-4.247	-8.458	
HYDROMAGNESITE	-34.788	-11.891	-10.322	-20.849	
MAGNESITE	-5.580	-1.000	-0.687	-2.792	
NESQUEHONITE	-8.371	-3.792	-3.477	-5.583	
ARAGONITE CALCITE	-4.258 -4.119	0.403 0.542	3.312 3.451	2.478 2.616	
DOLOMITE (ordered)	-8.544	0.696	3.919	0.979	
DOLOMITE (disordered)	-9.094	0.146	3.369	0.429	
HUNTITE	-21.745	-3.346	0.503	-6.648	
STRONTIANITE	-5.579	-0.902	2.410	1.966	
WITHERITE	-8.083	-3.335	0.668	0.579	
THERMONATRITE	-16.801	-12.361	-8.654	-11.548	
AIOHSO ₄ AI ₄ (OH) ₁₀ SO ₄	-0.743 3.925	-5.823 -2.539	-10.800 -9.291	-16.507 -19.459	
Zn ₂ (OH ₎₂ SO ₄	-11.449	-13.309	-14.369	-17.381	
Zn ₄ (OH) ₆ SO ₄	-22.125	-21.228	-18.963	-20.767	
$Zn_3O(SO_4)_2$	-31.922	-37.022	-40.805	-47.433	
ZINCOSITE	-12.990	-16.230	-18.952	-22.568	
ZnSO ₄ .H ₂ O	-8.423	-11.662	-14.385	-18.001	
BIANCHITE	-7.299	-10.537	-13.258	-16.874	
GOSLARITE	-7.054	-10.291	-13.012	-16.628	
Cd ₃ (OH) ₄ SO ₄ Cd ₃ OH ₂ (SO ₄) ₂	-26.695 -25.018	-20.640 -23.581	-21.300 -28.626	-27.304 -38.850	
Cd ₄ (OH) ₆ SO ₄	-29.189	-19.577	-18.995	-25.594	
CdSO ₄	-10.655	-11.715	-14.858	-19.673	
CdSO ₄ .H ₂ O	-9.101	-10.161	-13.304	-18.119	
CdSO ₄ .2.67H ₂ O	-8.955	-10.015	-13.158	-17.972	
ANTLERITE	-10.512	-3.416	-6.510	-11.209	
BROCHANTITE	-12.797	-1.796	-4.459	-9.318	
LANGITE CuOCuSO ₄	-15.064 -16.176	-4.063 -12.985	-6.726 -16.509	-11.585 -21.049	
CuSO ₄	-12.963	-12.905	-17.631	-22.010	
CHALCANTHITE	-7.386	-8.098	-12.052	-16.431	
Fe ₂ (SO ₄) ₃	-33.129	-40.729	-56.594	-75.419	
H-JAROSITE	-7.765	-7.620	-20.454	-38.141	
Na-JAROSITE	-5.922	-3.557	-14.538	-33.673	
EPSOMITE	-3.443	-3.480	-7.550	-13.875	
ANHYDRITE GYPSUM	-0.760 0.511	-0.717 0.467	-2.192 1.042	-7.247 -6.997	
CELESTITE	-0.511 -0.755	-0.467 -0.696	-1.942 -1.769	-6.433	
BARITE	0.801	0.932	0.549	-3.760	
MIRABILITE	-7.582	-7.757	-8.433	-15.546	
THENARDITE	-9.011	-9.189	-9.867	-16.981	
CuSeO ₃ .2H ₂ O	-7.819	-7.154	-10.436	-14.877	
Fe ₂ (SeO ₃) ₃ .2H ₂ O	-8.088	-11.554	-25.402	-44.411	
Fe ₂ (OH) ₄ SeO ₃ MgSeO ₃ .6H ₂ O	-7.355 -5.908	-4.342 -4.567	-10.764 -7.965	-21.210	
CaSeO ₃ .2H ₂ O	-5.218	-4.567	-4.599	-14.351 -9.716	
SrSeO ₃	-6.959	-5.521	-5.922	-10.647	
BaSeO ₃	-8.292	-6.783	-6.494	-10.864	
Na ₂ SeO ₃ .5H ₂ O	-16.276	-15.075	-15.079	-22.254	
Zn ₃ (PO ₄) ₂ .4H ₂ O	-10.350	-13.537	-17.131	-22.001	
Cd ₃ (PO ₄) ₂	-18.465	-15.117	-19.974	-28.441	
Cu ₃ (PO ₄) ₂	-11.805	-7.415 -9.146	-14.706 -16.436	-21.867	
Cu ₃ (PO ₄) ₂ .3H ₂ O STRENGITE	-13.537 -1.326	-9.146	-7.506	-23.598 -13.929	
Mg ₃ (PO ₄) ₂	-12.002	-5.587	-13.229	-26.228	
MgHPO ₄ .3H ₂ O	-3.772	-2.853	-6.830	-12.276	
HYDROXYLAPATITE	-2.058	10.262	11.936	-2.261	
CaHPO ₄ .2H ₂ O	-2.506	-1.506	-2.887	-7.062	
CaHPO ₄	-2.224	-1.225	-2.607	-6.782	
Ca ₃ (PO ₄) ₂ (beta)	-5.025	1.635	1.781	-7.406 45.202	
Ca ₄ H(PO ₄) ₃ .3H ₂ O	-8.366 -4.460	-0.706 -3.444	-1.941 -4.423	-15.303 -8.208	
SrHPO ₄ BaHPO ₄	-5.784	-4.696	-4.423 -4.985	-8.208 -8.415	
AlAsO ₄ .2H ₂ O	-10.751	-10.956	-15.753	-20.690	
Zn ₃ (AsO ₄) ₂ .2.5H ₂ O	-30.614	-25.965	-29.388	-34.476	
Cu ₃ (AsO ₄) ₂ .2H ₂ O	-25.951	-13.724	-20.844	-28.223	
FeAsO ₄ .2H ₂ O	-13.723	-10.340	-15.900	-22.432	
Ca ₃ (AsO ₄) ₂ .4H ₂ O	-27.443	-12.946	-12.627	-22.031	
Ba ₃ (AsO ₄) ₂	-8.408	6.351	9.948	2.780	

Table H-16. Saturation indices for all minerals calculated using MINTEQA2: Columbia-Red Wing

Table H-10. Salu	l allon in	Saturatio		alo calo
Solid/Mineral	CR-1	CR-2	CR-3	CR-4
	pH 6.18	pH 8.23	pH 10.53	pH 11.97
CaNaAsO _{4.} 7.5H ₂ O	-14.077	-8.231		-14.182
Ca ₅ (AsO ₄) ₃ OH	-32.752	-13.074		-28.1
Ca ₄ (OH) ₂ (AsO ₄) ₂ :4H ₂ O	-32.645	-16.964		-26.037
Mg ₃ (AsO4) ₂	-22.915	-11.633		-33.887
FeAsO ₄	-13.854	-12.604		-22.716
Cd ₃ (AsO ₄) ₂	-26.927	-18.727		-33.220
Cu ₃ (AsO ₄) ₂	-22.610	-13.962		-28.886
Al ₂ (SeO ₃) ₃	-7.974	-19.251		-46.733
CaSeO ₃	-2.335	-1.654		-7.934
CaSeO ₃ :H ₂ O	-3.146	-2.465		-8.744
				-15.112
CdSeO ₃	-6.950	-7.482		
CuSeO ₃	-6.711	-7.093		-14.867
Fe ₂ (SeO ₃) ₃	-14.200	-21.496		-50.117
Fe ₂ (SeO ₃) _{3.} 6H ₂ O	-41.884	-49.178		-77.797
MgSeO ₃	-2.825	-2.330		-12.547
Na ₂ SeO ₃	-9.975	-9.445		-17.190
ZnSeO ₃	-3.874	-6.272		-14.153
ZnSeO ₃ .H ₂ O	-6.435	-8.832		-16.714
SeO ₂	-12.373	-15.532		-23.227
Al(OH) ₃ (am)	-0.050	-0.951		-3.148
BOEHMITE	2.173	1.272		-0.926
DIASPORE	3.878			
		2.977		0.779
GIBBSITE	2.459	1.558		-0.639
Zn(OH) ₂ (am)	-5.960	-5.199		-5.385
Zn(OH) ₂	-5.686	-4.925		-5.111
Zn(OH) ₂ (beta)	-5.240	-4.479		-4.665
Zn(OH) ₂ (gamma)	-5.220	-4.459		-4.645
Zn(OH) ₂ (epsilon)	-5.020	-4.259		-4.445
ZnO (active)	-4.674	-3.914		-4.099
ZINCITE	-4.819	-4.059		-4.245
Cd(OH) ₂ (am)	-8.872	-6.245		-6.179
Cd(OH) ₂	-8.786	-6.159		-6.093
MONTEPONITE	-10.245	-7.618		-7.553
Cu(OH) ₂	-3.157	-0.380		-0.459
TENORITE	-2.126	0.650		0.571
FERRIHYDRITE	-0.109	0.981		-1.786
GOETHITE	2.592	3.681		0.914
Cr(OH) ₃ (am)	-0.011	3.133		0.512
Cr(OH) ₃	-2.097	1.047		-1.573
BRUCITE	-6.582	-2.928		-5.449
PERICLASE	-11.321	-7.667		-10.189
Mg(OH) ₂ (active)	-8.532	-4.878		-7.399
LIME	-22.036			
PORTI ANDITE		-18.197		-16.781
	-12.142	-8.302		-6.886
Ba(OH) ₂ .8H ₂ O	-17.642	-13.709		-10.266
As ₂ O ₅	-40.100	-39.779		-54.469
Al ₂ O ₃	1.850	0.047		-4.348
HEMATITE	7.584	9.763		4.229
MAGHEMITE	-0.220	1.959		-3.575
LEPIDOCROCITE	1.712	2.801		0.034
Cr ₂ O ₃	0.838	7.124		1.882
SPINEL	-5.083	-3.231		-10.148
MAGNESIOFERRITE				
	-0.430	5.402		-2.654
NATRON	-13.180	-9.488		-9.534
CUPRIC FERRITE	5.696	10.651		5.038
MgCr ₂ O ₄	-7.457	2.482		-5.281
ZnCl2	-18.087	-21.839		-29.912
Zn ₂ (OH) ₃ CI	-10.939	-11.674		-15.989
Zn ₅ (OH) ₈ Cl ₂	-23.482	-24.191		-33.007
CdCl ₂	-12.035	-13.920		-21.741
CdCl ₂ .H ₂ O	-11.001	-12.885		-20.707
CdCl ₂ .2.5H ₂ O	-10.782	-12.666		-20.487
CdOHCI	-7.455	-7.084		-10.962
MELANOTHALLITE	-18.291	-20.027		-27.993
ATACAMITE	-5.132	-1.836		-5.936
Fe(OH) _{2.7} Cl _{0.3}	3.489	3.903		-0.047
CrCl ₃	-42.203	-45.827		-60.279
HALITE	-6.797	-7.208		-11.177
	-5.133	-4.372		-4.558
SMITHSONITE			 	
SMITHSONITE ZnCO ₃ H ₂ O		-4.113		-4.298
ZnCO _{3.} H ₂ O	-4.873	-4.113 -2 162		-4.298 -2.096
		-4.113 -2.162 -1.853		-4.298 -2.096 -1.932

ed using MINTEQA2: Columbia-Red Wing.				
	27.1	Saturation		
Solid/Mineral	CR-1 pH 6.18	CR-2 pH 8.23	CR-3 pH 10.53	CR-4 pH 11.97
AZURITE	-9.835	-1.507	pri 10.55	-1.743
ARTINITE	-10.724	-3.415		-8.457
HYDROMAGNESITE	-26.512	-8.241		-20.847
MAGNESITE	-3.924	-0.271		-2.792
NESQUEHONITE ARAGONITE	-6.716 2.648	-3.062 1.101		-5.582 2.607
CALCITE	-2.648 -2.509	1.191 1.330		2.607 2.746
DOLOMITE (ordered)	-5.278	2.215		1.109
DOLOMITE (disordered)	-5.828	1.665		0.559
HUNTITE	-15.169	-0.368		-6.517
STRONTIANITE	-4.085	-0.124		2.247
WITHERITE THERMONATRITE	-6.318 -15.121	-2.389 -11.433		1.051 -11.482
AIOHSO ₄	-1.701	-6.497		-16.963
Al ₄ (OH) ₁₀ SO ₄	4.619	-2.879		-19.937
Zn ₂ (OH ₎₂ SO ₄	-10.153	-12.527		-21.167
Zn ₄ (OH) ₆ SO ₄	-18.025	-18.878		-27.889
Zn ₃ O(SO ₄) ₂	-30.732	-36.243		-53.336
ZINCOSITE ZnSO ₄ .H ₂ O	-13.096 -8.529	-16.232 -11.664		-24.686 -20.118
BIANCHITE	-7.406	-10.539		-18.991
GOSLARITE	-7.161	-10.293		-18.745
Cd ₃ (OH) ₄ SO ₄	-23.666	-19.682		-27.752
Cd ₃ OH ₂ (SO ₄) ₂	-23.497	-23.408		-39.747
Cd ₄ (OH) ₆ SO ₄	-24.648	-18.037		-26.041
CdSO ₄ CdSO ₄ .H ₂ O	-10.650 -9.097	-11.919 -10.366		-20.122 -18.568
CdSO ₄ .2.67H ₂ O	-8.951	-10.219		-18.421
ANTLERITE	-7.917	-3.484		-11.987
BROCHANTITE	-8.834	-1.624		-10.205
LANGITE	-11.101	-3.891		-12.472
CuOCuSO ₄ CuSO ₄	-14.948	-13.292 -14.222		-21.717
CHALCANTHITE	-13.103 -7.527	-8.645		-22.569 -16.990
Fe ₂ (SO ₄) ₃	-37.143	-46.651		-76.989
H-JAROSITE	-10.017	-14.537		-39.374
Na-JAROSITE	-7.333	-10.011		-34.872
EPSOMITE	-3.297	-3.536		-14.323
ANHYDRITE GYPSUM	-0.658 -0.410	-0.714 -0.465		-7.567 -7.317
CELESTITE	-0.769	-0.703		-6.601
BARITE	1.058	1.091		-3.736
MIRABILITE	-7.411	-7.614		-15.928
THENARDITE	-8.839	-9.047		-17.364
CuSeO ₃ .2H ₂ O Fe ₂ (SeO ₃) ₃ .2H ₂ O	-7.244	-7.625		-15.399 45.870
Fe ₂ (OH) ₄ SeO ₃	-9.955 -7.638	-17.250 -8.616		-45.870 -21.846
MgSeO ₃ .6H ₂ O	-5.045	-4.548		-14.763
CaSeO ₃ .2H ₂ O	-4.401	-3.719		-9.998
SrSeO ₃	-6.256	-5.453		-10.778
BaSeO ₃	-7.319	-6.549		-10.804
Na ₂ SeO ₃ .5H ₂ O Zn ₃ (PO ₄) ₂ .4H ₂ O	-15.388 -8.252	-14.857 -13.137		-22.600 -27.829
Cd ₃ (PO ₄) ₂	-16.037	-15.324		-29.263
Cu ₃ (PO ₄) ₂	-9.809	-8.649		-23.020
Cu ₃ (PO ₄) ₂ .3H ₂ O	-11.541	-10.380		-24.750
STRENGITE	-2.125	-4.618		-14.453
Mg ₃ (PO ₄) ₂ MgHPO ₄ .3H ₂ O	-9.144 -3.171	-5.350 -3.100		-27.050 -12.688
HYDROXYLAPATITE	2.829	11.275		-2.850
CaHPO ₄ .2H ₂ O	-1.950	-1.693		-7.345
CaHPO ₄	-1.669	-1.413	-	-7.065
Ca ₃ (PO ₄) ₂ (beta)	-2.304	2.048		-7.841
Ca ₄ H(PO ₄) ₃ .3H ₂ O	-5.090 4.010	-0.481		-16.021
SrHPO ₄ BaHPO ₄	-4.019 -5.073	-3.642 -4.727		-8.339 -8.354
AlAsO ₄ .2H ₂ O	-10.747	-11.487		-21.029
Zn ₃ (AsO ₄) ₂ .2.5H ₂ O	-27.502	-24.899		-40.146
Cu ₃ (AsO ₄) ₂ .2H ₂ O	-22.941	-14.292		-29.217
FeAsO ₄ .2H ₂ O	-14.015	-12.765		-22.876
Ca ₃ (AsO ₄) ₂ .4H ₂ O	-23.707	-11.867		-22.308
Ba ₃ (AsO ₄) ₂	-4.206	7.901		3.533

Table H-17. Saturation indices for all minerals calculated using MINTEQA2: Columbia-MnRoad.

	Saturation Index			
Solid/Mineral	CM-1	CM-2	CM-3	CM-4
	pH 5.80	pH 8.69	pH 10.71	pH 11.71
CaNaAsO _{4.} 7.5H ₂ O	-15.120	-8.022	•	-13.299
Ca ₅ (AsO ₄) ₃ OH	-36.256	-11.848		-25.832
Ca ₄ (OH) ₂ (AsO ₄) ₂ :4H ₂ O	-35.472	-15.552		-24.525
Mg ₃ (AsO4) ₂	-24.955	-12.078		-30.901
FeAsO ₄	-13.511	-13.663		-21.725
Cd ₃ (AsO ₄) ₂	-28.840	-19.193		-31.754
Cu ₃ (AsO ₄) ₂	-24.294	-16.176		-27.868
Al ₂ (SeO ₃) ₃	-6.800	-22.963		-44.963
CaSeO ₃	-2.642	-1.644		-7.250
CaSeO ₃ :H ₂ O	-3.453	-2.454		-8.060
CdSeO ₃	-7.197	-7.800		-14.427
CuSeO ₃	-6.882	-7.994		-14.332
Fe ₂ (SeO ₃) ₃	-12.343	-24.101		-47.549
Fe ₂ (SeO ₃) _{3.} 6H ₂ O	-40.028	-51.783		-75.229
MgSeO ₃	-3.116	-2.641		-11.356
Na ₂ SeO ₃	-10.275	-9.539		-16.205
ZnSeO ₃	-3.848	-6.080		-9.990
ZnSeO ₃ .H ₂ O	-6.409	-8.641		-12.550
SeO ₂	-11.942	-16.413		-22.543
Al(OH) ₃ (am)	-0.110	-1.485		-3.288
BOEHMITE	2.113	0.737		-1.066
DIASPORE	3.818	2.442		0.639
GIBBSITE	2.399	1.024		-0.779
Zn(OH) ₂ (am)	-6.365	-4.127		-1.905
Zn(OH) ₂	-6.091	-3.853		-1.631
Zn(OH) ₂ (beta)	-5.645	-3.407		-1.185
Zn(OH) ₂ (gamma)	-5.625	-3.387		-1.165
Zn(OH) ₂ (epsilon)	-5.425	-3.187		-0.965
ZnO (active)	-5.079	-2.841		-0.619
ZINCITE	-5.224	-2.986		-0.765
Cd(OH) ₂ (am)		-5.682		
	-9.550			-6.179
Cd(OH) ₂	-9.464	-5.596		-6.093
MONTEPONITE	-10.923	-7.055		-7.552
Cu(OH) ₂	-3.759	-0.400		-0.607
TENORITE	-2.728	0.630		0.423
FERRIHYDRITE	0.173	1.000		-1.527
GOETHITE	2.874	3.700		1.173
Cr(OH) ₃ (am)	-0.572	3.218		0.712
Cr(OH) ₃	-2.658	1.132		-1.373
BRUCITE	-7.303	-2.358		-4.942
PERICLASE	-12.042	-7.098		-9.682
Mg(OH) ₂ (active)	-9.253	-4.308		-6.892
LIME	-22.773	-17.305		-16.781
PORTI ANDITE	-12.879	-7.410		-6.886
Ba(OH) ₂ .8H ₂ O	-18.593	-12.592		-10.803
As ₂ O ₅	-39.978	-41.934		-53.004
Al ₂ O ₃	1.731	-1.021		-4.629
HEMATITE	8.148	9.801		4.745
MAGHEMITE	0.344	1.997		-3.059
LEPIDOCROCITE	1.994	2.820		0.293
Cr ₂ O ₃	-0.284	7.294		2.282
SPINEL	-5.923	-3.730		-9.922
MAGNESIOFERRITE	-0.588	6.009		-1.630
NATRON	-13.911	-8.700		-9.233
CUPRIC FERRITE	5.658	10.668		5.406
MgCr ₂ O ₄	-9.300	3.222		-4.374
ZnCl2	-9.300	-21.817		-4.374
Zn ₂ (OH) ₃ Cl	-11.355	-10.053		-8.878
Zn ₅ (OH) ₈ Cl ₂	-24.718	-19.878		-15.305
CdCl ₂	-11.924	-14.407		-21.439
CdCl ₂ .H ₂ O	-10.890	-13.373		-20.405
CdCl ₂ .2.5H ₂ O	-10.672	-13.154		-20.185
CdOHCI	-7.739	-7.046		-10.811
MELANOTHALLITE	-18.104	-21.097		-27.840
ATACAMITE	-5.942	-2.401		-6.082
Fe(OH) _{2.7} Cl _{0.3}	3.889	3.764		0.256
CrCl ₃	-41.580	-47.318		-59.626
HALITE	-6.768	-7.340		-10.875
SMITHSONITE	-5.538	-3.300		-1.078
ZnCO _{3.} H ₂ O	-5.278	-3.040		-0.818
OTAVITE	-5.467	-1.599		-2.096
CuCO ₃	-5.231	-1.873		-2.081
		0.206	1	-0.208

ed using MINTEQA2: Columbia-MnRoad.				
		Saturatio		
Solid/Mineral	CM-1	CM-2	CM-3	CM-4
AZURITE	pH 5.80 -11.641	pH 8.69 -1.567	pH 10.71	pH 11.71 -2.189
ARTINITE	-12.166	-2.276		-7.443
HYDROMAGNESITE	-30.117	-5.392		-18.312
MAGNESITE	-4.645	0.299		-2.285
NESQUEHONITE	-7.438	-2.492		-5.075
ARAGONITE	-3.385	2.083		2.607
CALCITE	-3.247	2.222		2.746
DOLOMITE (ordered)	-6.737	3.676		1.616
DOLOMITE (disordered) HUNTITE	-7.287 -18.069	3.126 2.232		1.066 -4.996
STRONTIANITE	-4.833	0.767		2.081
WITHERITE	-7.269	-1.273		0.514
THERMONATRITE	-15.852	-10.645		-11.180
AIOHSO ₄	-1.030	-7.894		-16.220
Al ₄ (OH) ₁₀ SO ₄	5.111	-5.879		-19.615
Zn ₂ (OH ₎₂ SO ₄	-10.232	-11.244		-13.324
Zn ₄ (OH) ₆ SO ₄	-18.915	-15.450		-13.086
Zn ₃ O(SO ₄) ₂	-30.486	-34.749		-41.131
ZINCOSITE	-12.771 -8.204	-16.021 -11.454		-20.323
ZnSO ₄ .H ₂ O BIANCHITE	-7.081	-10.328		-15.755 -14.628
GOSLARITE	-6.836	-10.082		-14.382
Cd ₃ (OH) ₄ SO ₄	-24.970	-18.854		-26.868
Cd ₃ OH ₂ (SO ₄) ₂	-24.070	-23.443		-37.980
Cd ₄ (OH) ₆ SO ₄	-26.630	-16.646		-25.157
CdSO ₄	-10.598	-12.219		-19.239
CdSO ₄ .H ₂ O	-9.045	-10.665		-17.685
CdSO ₄ .2.67H ₂ O	-8.899	-10.519		-17.538
ANTLERITE	-8.992	-4.406		-11.550
BROCHANTITE	-10.511	-2.566		-9.918
LANGITE	-12.779	-4.833		-12.184
CuOCuSO ₄	-15.422	-14.194		-21.132
CUSO ₄	-12.974 -7.399	-15.105 -9.527		-21.835
CHALCANTHITE Fe ₂ (SO ₄) ₃	-7.399	-9.52 <i>1</i> -49.201		-16.256 -73.825
H-JAROSITE	-7.710	-16.206		-36.833
Na-JAROSITE	-5.392	-11.286		-32.181
EPSOMITE	-3.288	-3.828		-12.934
ANHYDRITE	-0.665	-0.685		-6.684
GYPSUM	-0.416	-0.435		-6.434
CELESTITE	-0.786	-0.675		-5.883
BARITE	0.838	1.345		-3.391
MIRABILITE	-7.412	-7.689		-14.745
THENARDITE	-8.839	-9.122		-16.180
CuSeO ₃ .2H ₂ O	-7.415	-8.526 -19.856		-14.864
Fe ₂ (SeO ₃) ₃ .2H ₂ O Fe ₂ (OH) ₄ SeO ₃	-8.099 -6.643	-9.460		-43.303 -20.645
MgSeO ₃ .6H ₂ O	-5.336	-4.859		-13.572
CaSeO ₃ .2H ₂ O	-4.707	-3.708		-9.314
SrSeO ₃	-6.574	-5.444		-10.260
BaSeO ₃	-7.839	-6.314		-10.657
Na ₂ SeO ₃ .5H ₂ O	-15.689	-14.950		-21.615
Zn ₃ (PO ₄) ₂ .4H ₂ O	-9.188	-11.547		-16.525
Cd ₃ (PO ₄) ₂	-17.791	-15.263		-28.398
Cu ₃ (PO ₄) ₂	-11.335	-10.336		-22.602
Cu ₃ (PO ₄) ₂ .3H ₂ O	-13.068	-12.067		-24.332
STRENGITE Mg (BO.)	-1.703	-5.413		-13.762
Mg ₃ (PO ₄) ₂ MgHPO ₄ .3H ₂ O	-11.027 -3.752	-5.269 -3.344		-24.665 -11.749
HYDROXYLAPATITE	-0.438	13.292		-1.553
CaHPO ₄ .2H ₂ O	-2.548	-1.616		-6.913
CaHPO ₄	-2.266	-1.335		-6.633
Ca ₃ (PO ₄) ₂ (beta)	-4.236	3.094		-6.977
Ca ₄ H(PO ₄) ₃ .3H ₂ O	-7.619	0.643		-14.725
SrHPO ₄	-4.628	-3.566		-8.072
BaHPO ₄	-5.884	-4.425		-8.460
AlAsO ₄ .2H ₂ O	-10.746	-13.099	-	-20.437
Zn ₃ (AsO ₄) ₂ .2.5H ₂ O	-28.595	-23.836		-28.241
Cu ₃ (AsO ₄) ₂ .2H ₂ O	-24.625	-16.506		-28.198
FeAsO ₄ .2H ₂ O	-13.673	-13.823		-21.885
Ca ₃ (AsO ₄) ₂ .4H ₂ O	-25.797	-11.346		-20.843
Ba ₃ (AsO ₄) ₂	-6.936	9.094		3.386

Table H-18. Saturation indices for all minerals calculated using MINTEQA2: Columbia-sand.

Table 11-10. Salu		Saturatio		i dio odio
Solid/Mineral	CS-1	CS-2	CS-3	CS-4
Conaminoral	pH 5.76	pH 6.27	pH 9.30	pH 12.08
CaNaAsO _{4.} 7.5H ₂ O	-16.044	-13.541	-7.742	-14.264
Ca ₅ (AsO ₄) ₃ OH	-39.199	-31.15	-11.165	-28.017
Ca ₄ (OH) ₂ (AsO ₄) ₂ :4H ₂ O	-37.556	-31.515	-14.394	-25.818
Mg ₃ (AsO4) ₂	-27.348	-22.340	-17.983	-33.840
FeAsO ₄	-12.099	-11.394	-15.458	-22.116
Cd ₃ (AsO ₄) ₂	-30.475	-25.846	-20.519	-34.023
Cu ₃ (AsO ₄) ₂	-24.042	-20.661	-19.622	-31.818
Al ₂ (SeO ₃) ₃	-5.899	-9.384	-23.587	-48.477
CaSeO₃	-2.970	-2.455	-1.546	-8.173
CaSeO ₃ :H ₂ O	-3.781	-3.266	-2.356	-8.983
CdSeO ₃	-7.437	-7.055	-8.178	-15.594
CuSeO ₃	-6.493	-6.527	-9.079	-16.059
Fe ₂ (SeO ₃) ₃	-8.605	-10.678	-27.502	-49.559
Fe ₂ (SeO ₃) ₃ .6H ₂ O	-36.288	-38.361	-55.183	-77.240
MgSeO ₃	-3.608	-3.100	-4.547	-12.746
Na ₂ SeO ₃	-10.555	-10.062	-8.986	-17.518
ZnSeO ₃	-3.768	-3.493	-7.248	-14.810
ZnSeO ₃ .H ₂ O	-6.328	-6.053	-9.809	-17.370
SeO ₂	-12.087	-12.585	-17.368	-23.712
Al(OH) ₃ (am)	0.558	-0.437	-0.364	-3.293
BOEHMITE	2.781	1.785	1.859	-1.071
DIASPORE	4.486	3.490	3.564	0.634
GIBBSITE	3.067	2.072	2.145	-0.784
Zn(OH) ₂ (am)	-6.140	-5.367	-4.339	-5.557
· /- /				
Zn(OH) ₂	-5.866	-5.093	-4.065	-5.283
Zn(OH) ₂ (beta)	-5.420	-4.647	-3.619	-4.837
Zn(OH) ₂ (gamma)	-5.400	-4.627	-3.599	-4.817
Zn(OH) ₂ (epsilon)	-5.200	-4.427	-3.399	-4.617
ZnO (active)	-4.854	-4.081	-3.053	-4.271
ZINCITE	-4.999	-4.227	-3.199	-4.417
Cd(OH) ₂ (am)	-9.645	-8.766	-5.105	-6.177
Cd(OH) ₂	-9.559	-8.680	-5.019	-6.091
MONTEPONITE	-11.018	-10.139	-6.478	-7.550
Cu(OH) ₂	-3.225	-2.762	-0.530	-1.166
TENORITE	-2.194	-1.731	0.500	-0.136
FERRIHYDRITE	2.259	1.969	0.733	-0.780
GOETHITE	4.960	4.670	3.433	1.920
Cr(OH) ₃ (am)	-2.611	-1.766	3.253	-0.491
Cr(OH)₃	-4.697	-3.852	1.168	-2.576
BRUCITE	-7.650	-6.644	-3.307	-5.163
PERICLASE	-12.390	-11.384	-8.047	-9.903
Mg(OH) ₂ (active)	-9.600	-8.594	-5.257	-7.113
LIME	-22.957	-21.945	-16.251	-16.535
PORTI ANDITE	-13.063	-12 050	-6.356	-6.640
		12.000		
Ba(OH) ₂ .8H ₂ O	-18.538	-17.601	-10.994	-10.223
As ₂ O ₅	-41.327	-39.336	-44.990	-55.279
Al ₂ O ₃	3.065	1.074	1.221	-4.638
HEMATITE	12.320	11.740	9.267	6.240
MAGHEMITE	4.516	3.936	1.463	-1.564
LEPIDOCROCITE	4.080	3.790	2.553	1.040
Cr ₂ O ₃	-4.363	-2.673	7.365	-0.123
SPINEL	-4.936	-5.921	-2.437	-10.152
MAGNESIOFERRITE	3.237	3.663	4.526	-0.356
	-14.045			
NATRON		-13.054	-7.191	-9.378
CUPRIC FERRITE	10.363	10.247	10.005	6.342
MgCr ₂ O ₄	-13.727	-11.032	2.343	-7.000
ZnCl2	-17.455	-17.732	-22.948	-29.928
Zn ₂ (OH) ₃ CI	-10.892	-9.871	-10.938	-16.254
Zn ₅ (OH) ₈ Cl ₂	-23.569	-20.754	-21.858	-33.709
CdCl ₂	-11.996	-12.166	-14.749	-21.583
CdCl ₂ .H ₂ O	-10.962	-11.132	-13.715	-20.549
CdCl ₂ .2.5H ₂ O	-10.743		-13.495	-20.329
		-10.913		1
CdOHCI	-7.822	-7.467	-6.929	-10.882
MELANOTHALLITE	-17.548	-18.133	-22.146	-28.544
ATACAMITE	-4.863	-4.460	-3.120	-7.272
Fe(OH) _{2.7} Cl _{0.3}	5.979	5.532	3.359	0.982
CrCl ₃	-43.585	-44.314	-48.660	-61.048
HALITE	-6.824	-6.853	-7.045	-11.021
SMITHSONITE	-5.313	-4.540	-3.512	-4.730
ZnCO _{3.} H ₂ O	-5.053	-4.280	-3.252	
				-4.470
OTAVITE	-5.562	-4.683	-1.022	-2.094
CuCO₃	-4.698	-4.234	-2.003	-2.639 -1.325
MALACHITE	-5.443	-4.516		

ed using MINTEQA2: Columbia-sand. Saturation Index				
		ı		
Solid/Mineral	CS-1	CS-2	CS-3	CS-4
	pH 5.76	pH 6.27	pH 9.30	pH 12.08
AZURITE	-10.041	-8.650	-1.957	-3.864
ARTINITE	-12.861	-10.849	-4.174	-7.885
HYDROMAGNESITE MACNESITE	-31.856	-26.825	-10.139	-19.418
MAGNESITE NESQUEHONITE	-4.993 -7.785	-3.987 -6.779	-0.650 -3.441	-2.506 -5.296
ARAGONITE	-3.569	-2.557	3.136	2.853
CALCITE	-3.431	-2.418	3.275	2.992
DOLOMITE (ordered)	-7.269	-5.250	3.780	1.641
DOLOMITE (disordered)	-7.819	-5.800	3.230	1.091
HUNTITE	-19.297	-15.266	0.438	-5.414
STRONTIANITE	-4.828	-3.820	2.148	2.692
WITHERITE	-7.216	-6.280	0.325	1.094
THERMONATRITE	-15.988	-14.997	-9.137	-11.325
AIOHSO ₄	-0.374	-2.337	-8.605	-17.844
Al ₄ (OH) ₁₀ SO ₄	7.770	2.821	-3.226	-21.254
Zn ₂ (OH ₎₂ SO ₄	-9.794	-9.216	-13.502	-22.247
Zn ₄ (OH) ₆ SO ₄	-18.026	-15.902	-18.132	-29.312
$Zn_3O(SO_4)_2$	-29.835	-29.451	-39.052	-55.325
ZINCOSITE	-12.558	-12.752	-18.066	-25.594
ZnSO ₄ .H ₂ O	-7.991	-8.185	-13.499	-21.026
BIANCHITE	-6.866	-7.061	-12.373	-19.900
GOSLARITE Cd (OH) SO	-6.621	-6.815	-12.127	-19.654
Cd ₃ (OH) ₄ SO ₄	-25.268 -24.381	-23.597	-18.957	-28.482
Cd ₃ OH ₂ (SO ₄) ₂ Cd ₄ (OH) ₆ SO ₄	-24.361	-23.677 -24.473	-25.378	-41.213 -26.769
CdSO ₄	-10.705	-10.793	-16.172 -13.474	-20.856
CdSO ₄ .H ₂ O	-9.152	-9.240	-11.921	-19.302
CdSO ₄ .2.67H ₂ O	-9.006	-9.094	-11.774	-19.155
ANTLERITE	-7.403	-6.980	-6.628	-14.845
BROCHANTITE	-8.388	-7.502	-4.918	-13.770
LANGITE	-10.656	-9.769	-7.185	-16.037
CuOCuSO ₄	-14.367	-14.407	-16.287	-23.868
CuSO ₄	-12.453	-12.957	-17.067	-24.013
CHALCANTHITE	-6.876	-7.380	-11.489	-18.434
Fe ₂ (SO ₄) ₃	-30.252	-33.734	-55.232	-77.188
H-JAROSITE	-1.475	-4.279	-20.672	-37.830
Na-JAROSITE	0.774	-1.534	-14.998	-33.251
EPSOMITE	-3.646	-3.607	-6.610	-14.774
ANHYDRITE	-0.861	-0.815	-1.464	-8.058
GYPSUM	-0.612	-0.567	-1.214	-7.808
CELESTITE	-0.793	-0.753	-1.127	-6.892
BARITE	0.878	0.847	1.110	-4.430
MIRABILITE	-7.557	-7.533	-8.013	-16.509
THENARDITE CuSeO ₃ .2H ₂ O	-8.987	-8.964	-9.446 -9.611	-17.944 16.501
Fe ₂ (SeO ₃) ₃ .2H ₂ O	-7.026 -4.360	-7.060 -6.433	-23.256	-16.591 -45.313
Fe ₂ (OH) ₄ SeO ₃	-2.615	-3.693	-10.949	-20.319
MgSeO ₃ .6H ₂ O	-5.827	-5.319	-6.763	-14.962
CaSeO ₃ .2H ₂ O	-5.035	-4.520	-3.610	-10.237
SrSeO ₃	-6.713	-6.203	-5.018	-10.818
BaSeO₃	-7.931	-7.493	-5.671	-11.245
Na ₂ SeO ₃ .5H ₂ O	-15.968	-15.475	-14.397	-22.929
Zn ₃ (PO ₄) ₂ .4H ₂ O	-6.920	-6.043	-14.906	-28.635
Cd ₃ (PO ₄) ₂	-16.487	-15.289	-16.255	-29.547
Cu ₃ (PO ₄) ₂	-8.144	-8.194	-13.448	-25.431
Cu ₃ (PO ₄) ₂ .3H ₂ O	-9.875	-9.926	-15.179	-27.162
STRENGITE	1.179	0.169	-7.041	-13.592
Mg ₃ (PO ₄) ₂	-10.480	-8.903	-10.840	-26.483
MgHPO ₄ .3H ₂ O	-3.304	-3.018	-5.654	-12.547
HYDROXYLAPATITE	1.029	3.931	14.476	-2.057
CaHPO ₄ .2H ₂ O	-1.936	-1.643	-1.923	-7.244
CaHPO ₄	-1.655	-1.362	-1.643	-6.964
Ca ₃ (PO ₄) ₂ (beta)	-3.197	-1.599	3.533	-7.394
Ca ₄ H(PO ₄) ₃ .3H ₂ O	-5.968	-4.078 3.530	0.775	-15.474
SrHPO ₄	-3.827 -5.036	-3.539 -4.810	-3.545 -4.188	-8.039 -8.456
BaHPO ₄	-5.036 -10.753	-4.819 -10.753	-4.188 -13.506	-8.456 -21.580
AIAsO ₄ .2H ₂ O Zn ₃ (AsO ₄) ₂ .2.5H ₂ O	-10.753 -29.268	-10.753 -24.959	-13.506 -27.530	-21.580 -41.471
Cu ₃ (AsO ₄) ₂ .2.5H ₂ O	-29.268	-24.959	-19.953	-32.148
FeAsO ₄ .2H ₂ O	-12.260	-11.555	-15.618	-22.276
Ca ₃ (AsO ₄) ₂ .4H ₂ O	-27.697	-22.669	-11.242	-22.382
Ba ₃ (AsO ₄) ₂	-8.128	-3.328	10.832	2.852
J1 1/2	, ,			

APPENDIX I

SATURATION INDICES FOR SELENATE MINERLS CALCULATED USING MINTEQA2

Table I-1. Saturation Indices for selenate minerals calculated Using MINTEQA2: Dewey and Dewey-soil mixtures.

Dewey

Dewey						
	Saturation Index					
Solid/Mineral	D-1	D-2	D-3	D-4		
	pH 5.81	pH 7.95	pH 10.25	pH 12.25		
Al ₂ (SeO ₄) ₃	-14.905	-27.658	-39.688	-58.593		
CaSeO ₄	-5.001	-5.326	-5.808	-12.001		
CuSeO ₄	-6.910	-8.821	-11.989	-18.992		
Fe ₂ (SeO ₄) ₃	-26.127	-35.947	-46.154	-65.737		
MgSeO ₄	-3.717	-4.031	-7.401	-14.573		
ZnSeO ₄	-5.717	-8.160	-10.030	-15.962		
ZnSeO ₄ :6H ₂ O	-10.943	-13.388	-15.259	-21.191		
CdSeO ₄ :2H ₂ O	-12.977	-15.042	-15.495	-21.935		
CuSeO ₄ :5H ₂ O	-11.534	-13.446	-16.615	-23.617		
MgSeO ₄ :6H ₂ O	-8.314	-8.629	-12.000	-19.171		
CaSeO ₄ :2H ₂ O	-6.757	-7.082	-7.564	-13.757		
SrSeO ₄	-6.969	-7.311	-7.306	-12.668		
BaSeO ₄	-6.174	-6.513	-6.350	-11.357		
Na ₂ SeO ₄	-10.408	-10.466	-10.451	-18.831		

Dewey-	Lawsor
--------	--------

	Saturation Index			
Solid/Mineral	DL-1	DL-2	DL-3	DL-4
	pH 5.36	pH 7.89	pH 9.66	pH 12.57
$Al_2(SeO_4)_3$	-11.412	-28.091	-40.795	-61.312
CaSeO ₄	-4.207	-4.781	-5.640	-12.146
CuSeO ₄	-7.188	-8.414	-11.793	-16.560
Fe ₂ (SeO ₄) ₃	-22.805	-34.718	-46.434	-68.127
MgSeO ₄	-3.553	-4.476	-6.625	-13.744
ZnSeO ₄	-5.302	-7.507	-9.716	-17.187
ZnSeO ₄ :6H ₂ O	-10.516	-12.721	-14.929	-22.399
CdSeO ₄ :2H ₂ O	-12.582	-14.482	-16.635	-22.833
CuSeO ₄ :5H ₂ O	-11.801	-13.027	-16.405	-21.172
MgSeO ₄ :6H ₂ O	-8.137	-9.059	-11.208	-18.326
CaSeO ₄ :2H ₂ O	-5.958	-6.532	-7.391	-13.897
SrSeO ₄	-6.792	-7.332	-8.034	-13.917
BaSeO ₄	-5.983	-6.258	-6.474	-12.036
Na ₂ SeO ₄	-11.864	-12.230	-12.601	-22.093

Dewey-Kamm

		Saturation	Index	
Solid/Mineral	DK-1	DK-2	DK-3	DK-4
	pH 6.01	pH 8.47	pH 9.55	pH 12.61
$Al_2(SeO_4)_3$	-14.315	-31.872	-39.369	-64.958
CaSeO ₄	-4.542	-4.872	-5.504	-13.606
CuSeO ₄	-7.532	-9.892	-12.568	-19.056
Fe ₂ (SeO ₄) ₃	-25.993	-37.950	-46.647	-72.428
MgSeO ₄	-3.931	-4.804	-7.069	-14.975
ZnSeO ₄	-6.684	-7.648	-9.422	-18.420
ZnSeO ₄ :6H ₂ O	-11.898	-12.861	-14.634	-23.632
CdSeO ₄ :2H ₂ O	-13.106	-15.043	-16.340	-24.091
CuSeO ₄ :5H ₂ O	-12.145	-14.505	-17.181	-23.668
MgSeO ₄ :6H ₂ O	-8.514	-9.387	-11.651	-19.557
CaSeO ₄ :2H ₂ O	-6.293	-6.623	-7.255	-15.356
SrSeO ₄	-7.110	-7.384	-7.922	-15.026
BaSeO ₄	-6.393	-6.314	-6.361	-12.866
Na ₂ SeO ₄	-12.167	-12.321	-12.603	-23.408

Dewey-Red Wing

		Saturation	Index	
Solid/Mineral	DR-1	DR-2	DR-3	DR-4
	pH 5.81	pH 8.11	pH 10.55	pH 12.34
$Al_2(SeO_4)_3$	-13.417	-29.867		-62.911
CaSeO ₄	-4.108	-4.986		-12.857
CuSeO ₄	-7.158	-10.251		-20.080
Fe ₂ (SeO ₄) ₃	-25.467	-37.170		-70.526
MgSeO ₄	-3.610	-4.896		-14.455
ZnSeO ₄	-6.429	-9.068		-18.845
ZnSeO ₄ :6H ₂ O	-11.643	-14.280		-24.057
CdSeO ₄ :2H ₂ O	-12.674	-15.408		-23.447
CuSeO ₄ :5H ₂ O	-11.771	-14.863		-24.692
MgSeO ₄ :6H ₂ O	-8.194	-9.479		-19.037
CaSeO ₄ :2H ₂ O	-5.860	-6.737		-14.608
SrSeO ₄	-6.772	-7.406		-14.000
BaSeO ₄	-6.064	-6.562		-12.272
Na ₂ SeO ₄	-12.098	-12.559		-22.099

Dewey-Mn Road

Dewey-Will Ro		Saturation Index				
Solid/Mineral	DM-1	DM-2	DM-3	DM-4		
	pH 6.02	pH 8.11	pH 10.63	pH 12.22		
Al ₂ (SeO ₄) ₃	-14.710	-29.811		-63.208		
CaSeO ₄	-4.223	-4.901		-12.606		
CuSeO ₄	-7.418	-10.165		-19.863		
Fe ₂ (SeO ₄) ₃	-26.948	-37.370		-70.909		
MgSeO ₄	-3.718	-4.728		-14.331		
ZnSeO ₄	-6.652	-8.975		-18.716		
ZnSeO ₄ :6H ₂ O	-11.865	-14.188		-23.928		
CdSeO ₄ :2H ₂ O	-13.062	-14.856		-23.303		
CuSeO ₄ :5H ₂ O	-12.030	-14.777		-24.475		
MgSeO ₄ :6H ₂ O	-8.302	-9.310		-18.913		
CaSeO ₄ :2H ₂ O	-5.974	-6.651		-14.356		
SrSeO ₄	-6.829	-7.374		-14.015		
BaSeO ₄	-5.992	-6.421		-12.016		
Na ₂ SeO ₄	-12.090	-12.477		-21.877		

Dewey-Sand

Dewey-Garia				
		Saturation	Index	
Solid/Mineral	DS-1	DS-2	DS-3	DS-4
	pH 6.17	pH 8.00	pH 9.94	pH 12.43
Al ₂ (SeO ₄) ₃	-15.218	-27.417	-40.352	-63.415
CaSeO ₄	-4.569	-4.585	-5.681	-13.212
CuSeO ₄	-7.358	-8.531	-12.201	-20.493
Fe ₂ (SeO ₄) ₃	-27.169	-35.299	-47.759	-70.264
MgSeO ₄	-4.213	-4.275	-6.864	-14.235
ZnSeO ₄	-6.182	-7.311	-9.740	-17.066
ZnSeO ₄ :6H ₂ O	-11.395	-12.524	-14.953	-22.278
CdSeO ₄ :2H ₂ O	-12.121	-14.091	-16.893	-23.708
CuSeO ₄ :5H ₂ O	-11.971	-13.143	-16.813	-25.104
MgSeO ₄ :6H ₂ O	-8.796	-8.858	-11.447	-18.817
CaSeO ₄ :2H ₂ O	-6.320	-6.336	-7.432	-14.962
SrSeO ₄	-7.058	-7.091	-7.727	-14.167
BaSeO ₄	-6.418	-6.407	-6.493	-12.873
Na ₂ SeO ₄	-12.202	-12.166	-12.458	-22.607

Table I-2. Saturation Indices for selenate minerals calculated Using MINTEQA2: Presque Isle and Presque Isle-soil mixtures.

Presque Isle (PI)

Tresque loie		Saturation	Index	
Solid/Mineral	P-1	P-2	P-3	P-4
	pH 5.87	pH 7.90	pH 9.82	pH 11.68
$Al_2(SeO_4)_3$	-12.150	-25.886	-36.927	-51.974
CaSeO ₄	-3.384	-3.494	-4.379	-8.536
CuSeO ₄	-6.102	-6.953	-10.621	-14.290
Fe ₂ (SeO ₄) ₃	-23.503	-32.340	-44.600	-59.018
MgSeO ₄	-2.971	-3.129	-5.116	-11.296
ZnSeO ₄	-5.644	-6.364	-8.937	-13.275
ZnSeO ₄ :6H ₂ O	-10.856	-11.576	-14.148	-18.485
CdSeO ₄ :2H ₂ O	-11.609	-12.693	-14.924	-19.123
CuSeO ₄ :5H ₂ O	-10.713	-11.564	-15.232	-18.900
MgSeO ₄ :6H ₂ O	-7.552	-7.710	-9.697	-15.876
CaSeO ₄ :2H ₂ O	-5.134	-5.244	-6.130	-10.286
SrSeO ₄	-5.624	-5.794	-6.401	-10.255
BaSeO ₄	-4.708	-4.961	-4.427	-8.083
Na ₂ SeO ₄	-13.209	-13.418	-13.684	-20.308

пι.	l a		
М.	·	ws	nn

	Saturation Index			
Solid/Mineral	PL-1	PL-2	PL-3	PL-4
	pH 6.70	pH 8.02	pH 8.92	pH 10.98
$Al_2(SeO_4)_3$	-17.831	-27.802	-32.608	-46.645
CaSeO ₄	-4.215	-4.753	-5.177	-8.626
CuSeO ₄	-6.954	-8.422	-9.496	-12.325
Fe ₂ (SeO ₄) ₃	-27.678	-32.723	-34.730	-48.018
MgSeO ₄	-3.472	-3.994	-4.662	-7.687
ZnSeO ₄	-5.529	-6.511	-7.073	-10.467
ZnSeO ₄ :6H ₂ O	-10.740	-11.721	-12.283	-15.677
CdSeO ₄ :2H ₂ O	-13.070	-14.675	-15.017	-18.906
CuSeO ₄ :5H ₂ O	-11.565	-13.032	-14.106	-16.935
MgSeO ₄ :6H ₂ O	-8.053	-8.574	-9.242	-12.267
CaSeO ₄ :2H ₂ O	-5.965	-6.503	-6.927	-10.376
SrSeO ₄	-7.030	-7.536	-7.984	-10.998
BaSeO ₄	-4.776	-5.414	-5.548	-7.596
Na ₂ SeO ₄	-14.892	-15.544	-15.580	-18.912

PI-Kamm

		Saturation	Index	
Solid/Mineral	PK-1	PK-2	PK-3	PK-4
	pH 6.72	pH 7.90	pH 9.34	pH 11.72
Al ₂ (SeO ₄) ₃	-18.035	-26.515	-37.574	-53.070
CaSeO ₄	-4.480	-4.936	-5.901	-10.348
CuSeO ₄	-7.311	-9.191	-12.015	-16.584
Fe ₂ (SeO ₄) ₃	-28.521	-31.570	-39.887	-59.039
MgSeO ₄	-3.707	-4.308	-6.009	-11.759
ZnSeO ₄	-6.518	-6.453	-8.251	-13.373
ZnSeO ₄ :6H ₂ O	-11.729	-11.663	-13.461	-18.583
CdSeO ₄ :2H ₂ O	-14.922	-14.692	-16.045	-20.403
CuSeO ₄ :5H ₂ O	-11.922	-13.801	-16.625	-21.194
MgSeO ₄ :6H ₂ O	-8.288	-8.888	-10.589	-16.339
CaSeO ₄ :2H ₂ O	-6.230	-6.686	-7.651	-12.098
SrSeO ₄	-6.993	-7.445	-8.325	-12.293
BaSeO ₄	-4.947	-5.518	-6.307	-9.985
Na ₂ SeO ₄	-15.100	-15.638	-15.879	-21.614

PI-Red Wing

		Saturation	Index	
Solid/Mineral	PR-1	PR-2	DR-3	DR-4
	pH 6.07	pH 8.37	pH 10.78	pH 11.85
$Al_2(SeO_4)_3$	-14.971	-32.154		-55.645
CaSeO ₄	-4.205	-4.689		-10.183
CuSeO ₄	-7.062	-8.853		-16.580
Fe ₂ (SeO ₄) ₃	-22.541	-36.737		-62.265
MgSeO ₄	-3.985	-4.589		-12.465
ZnSeO ₄	-6.815	-7.898		-15.133
ZnSeO ₄ :6H ₂ O	-12.027	-13.109		-20.343
CdSeO ₄ :2H ₂ O	-13.052	-15.032		-21.010
CuSeO ₄ :5H ₂ O	-11.674	-13.463		-21.190
MgSeO ₄ :6H ₂ O	-8.567	-9.169		-17.045
CaSeO ₄ :2H ₂ O	-5.956	-6.439		-11.934
SrSeO ₄	-7.166	-7.205		-12.106
BaSeO ₄	-4.887	-5.232		-9.903
Na ₂ SeO ₄	-14.489	-14.965		-21.649

PI-Mn Road

	Saturation Index			
Solid/Mineral	PM-1	PM-2	PM-3	PM-4
	pH 6.17	pH 8.34	pH 9.66	pH 11.96
$Al_2(SeO_4)_3$	-15.607	-32.321	-42.519	-57.389
CaSeO ₄	-4.100	-4.652	-6.165	-10.620
CuSeO ₄	-6.930	-8.837	-11.964	-16.305
Fe ₂ (SeO ₄) ₃	-29.441	-38.918	-48.141	-61.690
MgSeO ₄	-3.779	-4.364	-6.878	-12.291
ZnSeO ₄	-6.748	-9.181	-11.168	-15.372
ZnSeO ₄ :6H ₂ O	-11.960	-14.392	-16.378	-20.582
CdSeO ₄ :2H ₂ O	-13.065	-15.010	-16.828	-20.968
CuSeO ₄ :5H ₂ O	-11.541	-13.447	-16.574	-20.915
MgSeO ₄ :6H ₂ O	-8.361	-8.944	-11.458	-16.871
CaSeO ₄ :2H ₂ O	-5.850	-6.402	-7.915	-12.370
SrSeO ₄	-7.085	-7.317	-8.459	-12.613
BaSeO ₄	-4.939	-5.488	-6.400	-10.461
Na ₂ SeO ₄	-14.624	-15.505	-15.961	-22.516

PI-Sand

		Saturation	Index	
Solid/Mineral	PS-1	PS-2	PS-3	PS-4
	pH 6.98	pH 9.22	pH 11.03	pH 12.07
$Al_2(SeO_4)_3$	-19.325	-34.391	-48.379	-56.093
CaSeO ₄	-4.503	-4.909	-8.298	-10.587
CuSeO ₄	-8.174	-11.460	-15.215	-17.532
Fe ₂ (SeO ₄) ₃	-29.329	-40.770	-55.215	-62.918
MgSeO ₄	-4.168	-4.744	-9.378	-13.153
ZnSeO ₄	-5.936	-7.811	-11.660	-14.409
ZnSeO ₄ :6H ₂ O	-11.146	-13.021	-16.870	-19.619
CdSeO ₄ :2H ₂ O	-12.236	-15.508	-19.172	-21.160
CuSeO ₄ :5H ₂ O	-12.784	-16.070	-19.825	-22.142
MgSeO ₄ :6H ₂ O	-8.748	-9.324	-13.959	-17.733
CaSeO ₄ :2H ₂ O	-6.254	-6.660	-10.048	-12.337
SrSeO ₄	-6.683	-6.964	-9.985	-12.021
BaSeO ₄	-4.722	-4.857	-7.638	-9.483
Na ₂ SeO ₄	-15.542	-15.770	-19.359	-23.390

Table I-3. Saturation Indices for selenate minerals calculated Using MINTEQA2: Columbia and Columbia-soil mixtures.

	าbia

	Saturation Index			
Solid/Mineral	C-1	C-2	C-3	C-4
	pH 6.74	pH 8.89	pH 11.13	pH 12.55
Al ₂ (SeO ₄) ₃	-16.519	-30.905	-48.046	-63.661
CaSeO ₄	-3.124	-3.141	-7.183	-11.911
CuSeO ₄	-6.541	-8.802	-13.943	-19.594
Fe ₂ (SeO ₄) ₃	-27.312	-39.312	-57.389	-69.469
MgSeO ₄	-2.418	-3.673	-10.044	-14.608
ZnSeO ₄	-6.634	-7.624	-12.431	-17.773
ZnSeO ₄ :6H ₂ O	-11.853	-12.840	-17.643	-22.984
CdSeO ₄ :2H ₂ O	-12.587	-12.800	-17.480	-21.609
CuSeO ₄ :5H ₂ O	-11.158	-13.417	-18.555	-24.205
MgSeO ₄ :6H ₂ O	-7.006	-8.259	-14.626	-19.189
CaSeO ₄ :2H ₂ O	-4.877	-4.893	-8.934	-13.661
SrSeO ₄	-5.904	-5.875	-9.174	-12.907
BaSeO ₄	-4.238	-3.964	-6.249	-10.105
Na ₂ SeO ₄	-11.351	-11.446	-16.033	-22.736

Columbia-Lawson

	Saturation Index			
Solid/Mineral	CL-1	CL-2	CL-3	CL-4
	pH 5.68	pH 8.22	pH 9.66	pH 11.81
Al ₂ (SeO ₄) ₃	-11.910	-29.013	-37.376	-54.786
CaSeO ₄	-3.689	-3.850	-4.691	-10.127
CuSeO ₄	-6.537	-7.646	-10.016	-14.363
Fe ₂ (SeO ₄) ₃	-24.996	-34.906	-44.955	-62.565
MgSeO ₄	-3.130	-3.383	-6.342	-13.396
ZnSeO ₄	-5.356	-8.697	-10.979	-16.521
ZnSeO ₄ :6H ₂ O	-10.569	-13.909	-16.190	-21.731
CdSeO ₄ :2H ₂ O	-12.329	-13.613	-15.889	-21.170
CuSeO ₄ :5H ₂ O	-11.149	-12.258	-14.627	-18.974
MgSeO ₄ :6H ₂ O	-7.713	-7.965	-10.923	-17.976
CaSeO ₄ :2H ₂ O	-5.440	-5.601	-6.441	-11.877
SrSeO ₄	-6.350	-6.506	-7.039	-12.134
BaSeO ₄	-5.041	-5.017	-5.072	-9.900
Na ₂ SeO ₄	-13.419	-13.746	-14.022	-21.111

Columbia-Kamm

Coldinala-Italiiii					
	Saturation Index				
Solid/Mineral	CK-1	CK-2	CK-3	CK-4	
	pH 5.41	pH 7.81	pH 10.01	pH 11.86	
Al ₂ (SeO ₄) ₃	-10.590	-25.929	-40.465	-56.308	
CaSeO ₄	-3.660	-3.804	-5.346	-10.481	
CuSeO ₄	-6.283	-7.184	-11.204	-15.655	
Fe ₂ (SeO ₄) ₃	-23.604	-31.767	-47.829	-66.862	
MgSeO ₄	-3.096	-3.322	-7.459	-13.865	
ZnSeO ₄	-5.641	-9.068	-11.856	-15.527	
ZnSeO ₄ :6H ₂ O	-10.854	-14.280	-17.067	-20.737	
CdSeO ₄ :2H ₂ O	-12.288	-13.536	-16.744	-21.639	
CuSeO ₄ :5H ₂ O	-10.896	-11.796	-15.815	-20.266	
MgSeO ₄ :6H ₂ O	-7.679	-7.904	-12.040	-18.445	
CaSeO ₄ :2H ₂ O	-5.411	-5.555	-7.096	-12.231	
SrSeO ₄	-6.286	-6.414	-7.552	-12.297	
BaSeO ₄	-5.029	-5.086	-5.534	-9.924	
Na ₂ SeO ₄	-13.280	-13.645	-14.388	-21.555	

Columbia-Red Wing

	Saturation Index			
Solid/Mineral	CR-1	CR-2	CR-3	CR-4
	pH 6.18	pH 8.23	pH 10.53	pH 11.97
Al ₂ (SeO ₄) ₃	-14.146	-28.016		-57.088
CaSeO ₄	-3.603	-3.786		-10.633
CuSeO ₄	-6.468	-7.715		-16.019
Fe ₂ (SeO ₄) ₃	-27.752	-37.641		-67.851
MgSeO ₄	-2.993	-3.362		-14.145
ZnSeO ₄	-5.791	-9.054		-17.405
ZnSeO ₄ :6H ₂ O	-11.006	-14.266		-22.616
CdSeO ₄ :2H ₂ O	-12.329	-13.724		-21.920
CuSeO ₄ :5H ₂ O	-11.082	-12.326		-20.629
MgSeO ₄ :6H ₂ O	-7.578	-7.944		-18.726
CaSeO ₄ :2H ₂ O	-5.354	-5.537		-12.383
SrSeO ₄	-6.344	-6.405		-12.297
BaSeO ₄	-4.817	-4.910		-9.732
Na ₂ SeO ₄	-13.152	-13.487		-21.699

Columbia-Mn Road

	Saturation Index			
Solid/Mineral	CM-1	CM-2	CM-3	CM-4
	pH 5.80	pH 8.69	pH 10.71	pH 11.71
$Al_2(SeO_4)_3$	-11.990	-31.793		-55.775
CaSeO ₄	-3.582	-3.797		-10.077
CuSeO ₄	-6.312	-8.637		-15.641
Fe ₂ (SeO ₄) ₃	-24.913	-40.312		-65.742
MgSeO ₄	-2.956	-3.695		-13.083
ZnSeO ₄	-5.438	-8.884		-13.442
ZnSeO ₄ :6H ₂ O	-10.653	-14.096		-18.653
CdSeO ₄ :2H ₂ O	-12.249	-14.064		-21.364
CuSeO ₄ :5H ₂ O	-10.926	-13.249		-20.251
MgSeO ₄ :6H ₂ O	-7.541	-8.277		-17.663
CaSeO ₄ :2H ₂ O	-5.334	-5.548		-11.827
SrSeO ₄	-6.334	-6.418		-11.906
BaSeO ₄	-5.009	-4.697		-9.714
Na ₂ SeO ₄	-13.125	-13.602		-20.910

Columbia-Sand

	Saturation Index			
Solid/Mineral	CS-1	CS-2	CS-3	CS-4
	pH 5.76	pH 6.27	pH 9.30	pH 12.08
Al ₂ (SeO ₄) ₃	-10.734	-15.597	-32.650	-59.312
CaSeO ₄	-3.792	-3.737	-3.777	-11.006
CuSeO ₄	-5.804	-6.298	-9.800	-17.368
Fe ₂ (SeO ₄) ₃	-20.819	-24.272	-43.945	-67.774
MgSeO ₄	-3.330	-3.281	-5.678	-14.479
ZnSeO ₄	-5.239	-5.424	-10.129	-18.261
ZnSeO ₄ :6H ₂ O	-10.452	-10.637	-15.341	-23.471
CdSeO ₄ :2H ₂ O	-12.370	-12.448	-14.520	-22.537
CuSeO ₄ :5H ₂ O	-10.417	-10.911	-14.412	-21.979
MgSeO ₄ :6H ₂ O	-7.913	-7.864	-10.259	-19.059
CaSeO ₄ :2H ₂ O	-5.543	-5.488	-5.527	-12.756
SrSeO ₄	-6.354	-6.304	-6.069	-12.471
BaSeO ₄	-4.983	-5.004	-4.133	-10.308
Na ₂ SeO ₄	-13.287	-13.253	-13.127	-22.233

APPENDIX J

LOG ACTIVITY VS. PH PLOT OF SELENITE AND SELENATE FOR Ba $^{2+}$, Mg $^{2+}$, AND Sr $^{2+}$

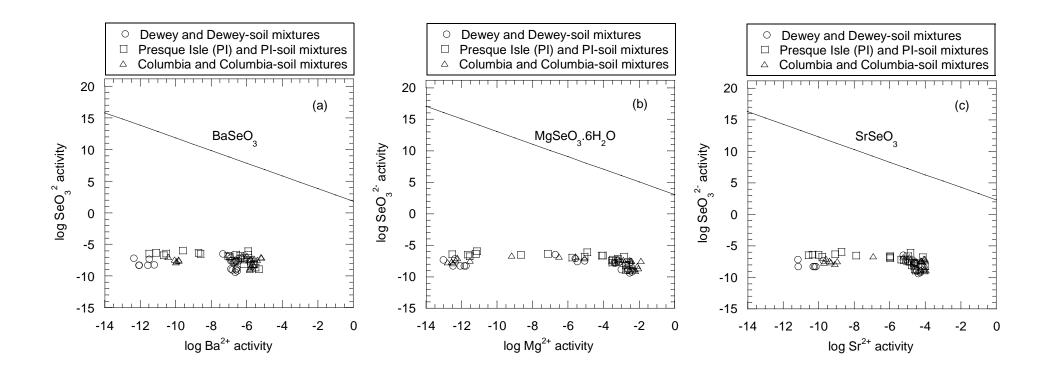


Figure J-1. Log activity plot of selenite vs. (a) Ba²⁺, (b) Mg²⁺, and (c) Sr²⁺.

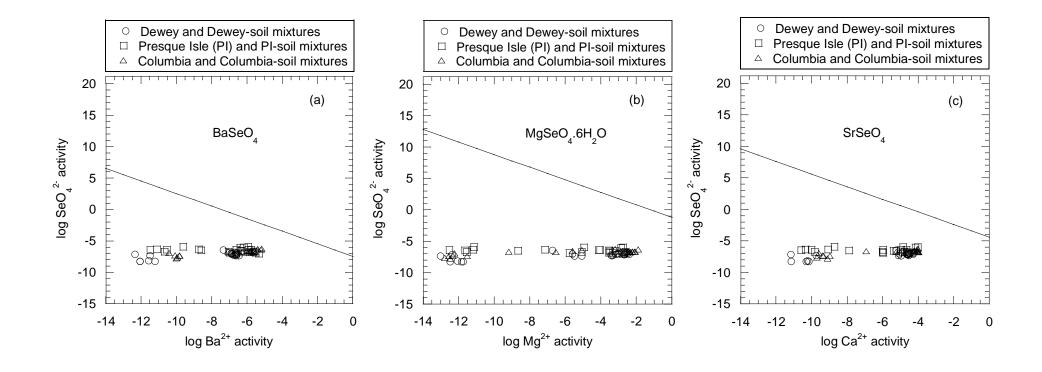


Figure J-2. Log activity plot of selenate vs. (a) Ba²⁺, (b) Mg²⁺, and (c) Sr²⁺